

The White House Office of Political Affairs

January 26, 2007

"A serve constrant not for distributed

RODUCED IN RESPONSE TO COMMITTEE DOCUMENT REQUEST ATED MARCH 6, 2007. MAY BE SUBJECT TO PRIVILEGE OR OTHER (EMPTION FROM DISCLOSURE. DO NOT RELEASE WITHOUT PRIOR RITTEN AUTHORIZATION FROM GENERAL SERVICES DMINISTRATION.

Historical Look

All 2nd Midterms

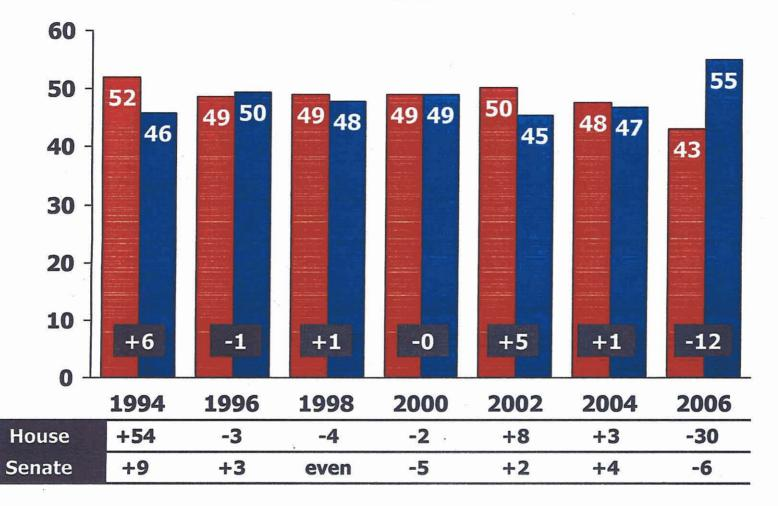
President	Year	President's Party House Change	President's Party Senate Change		
Bush	2006	-30	-6		
Average		-28	-5		

All Wartime Midterms

President	Year	President's Party House Change	President's Party Senate Change
Bush	2006	-30	-6
Average		-32	-5

RODUCED IN RESPONSE TO COMMITTEE DOCUMENT REQUEST ATED MARCH 6, 2007. MAY BE SUBJECT TO PRIVILEGE OR OTHER CEMPTION FROM DISCLOSURE. DO NOT RELEASE WITHOUT PRIOR RITTEN AUTHORIZATION FROM GENERAL SERVICES DMINISTRATION.

Generic Ballot Suggested Tsunami



RODUCED IN RESPONSE TO COMMITTEE DOCUMENT REQUEST ATED MARCH 6, 2007. MAY BE SUBJECT TO PRIVILEGE OR OTHER (EMPTION FROM DISCLOSURE. DO NOT RELEASE WITHOUT PRIOR RITTEN AUTHORIZATION FROM GENERAL SERVICES DMINISTRATION.

GOP Losses From Scandal, Complacency

10 losing GOP candidates tainted by scandal; 10 in Kerry districts; 6 were complacent

Scandal Seats	****
GOP Candidates in Kerry Districts	*******

Complacent Incumbents

TOTAL:

22 SEATS*

* Taylor, Pombo, Weldon, and Leach are in 2 categories each

ODUCED IN RESPONSE TO COMMITTEE DOCUMENT REQUEST TED MARCH 6, 2007. MAY BE SUBJECT TO PRIVILEGE OR OTHER EMPTION FROM DISCLOSURE. DO NOT RELEASE WITHOUT PRIOR ATTEN AUTHORIZATION FROM GENERAL SERVICES MINISTRATION.

RODUCED IN RESPONSE TO COMMITTEE DOCUMENT REQUEST ATED MARCH 6, 2007. MAY BE SUBJECT TO PRIVILEGE OR OTHER XEMPTION FROM DISCLOSURE. DO NOT RELEASE WITHOUT PRIOR IRITTEN AUTHORIZATION FROM GENERAL SERVICES DMINISTRATION.

W-02-0559

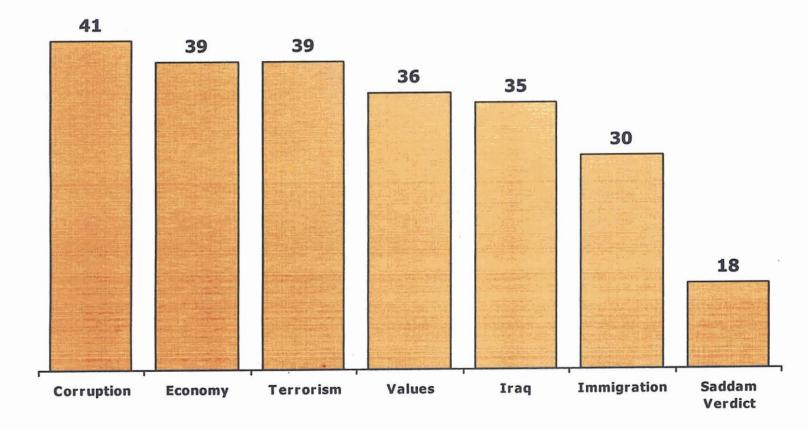
* Does not include "Original Coattails"

15.	14.	13.	12.	11.	10.	9.	<u>.</u> 00	7.	6.	5.	4.	·Ω	2.	÷
Woodrow Wilson	Warren G. Harding	Franklin D. Roosevelt	Dwight Eisenhower	William H. Taft	Herbert Hoover	Gerald Ford	Bill Clinton	George W. Bush	Ronald Reagan	Jimmy Carter	Lyndon Johnson	George H. W. Bush	Harry Truman	John F. Kennedy
-99	-77	-71	-68	-57	-52	-48	-47	-19	-15	-15	-12	8-		-4

Net Loss in Seats for Incumbent Party

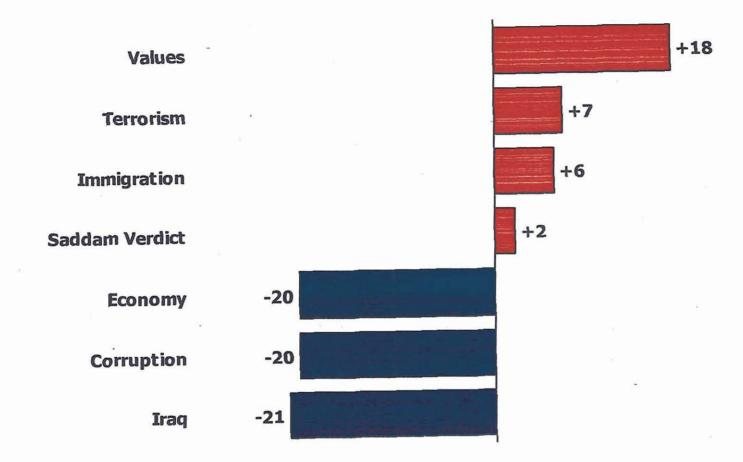
"Corruption" Voters' Top Issue

(% "Extremely Important," Exit Polling)

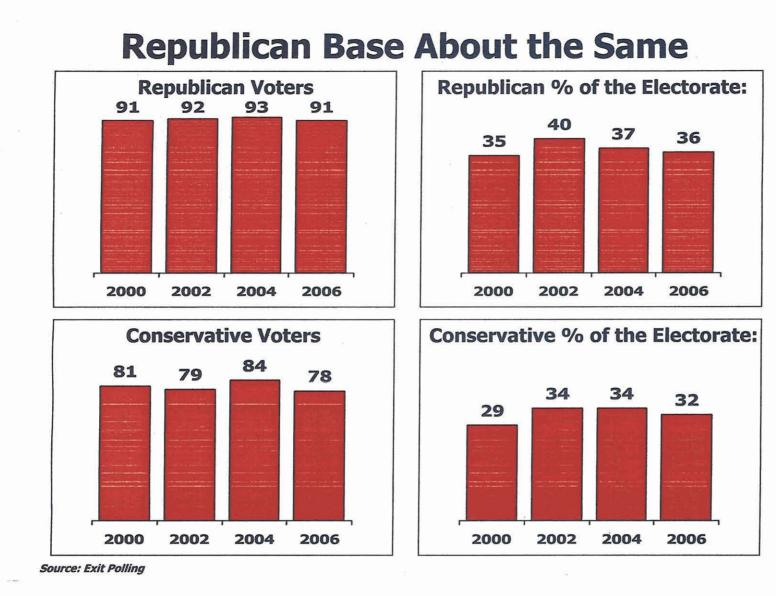


ODUCED IN RESPONSE TO COMMITTEE DOCUMENT REQUEST TED MARCH 6, 2007. MAY BE SUBJECT TO PRIVILEGE OR OTHER EMPTION FROM DISCLOSURE. DO NOT RELEASE WITHOUT PRIOR RITTEN AUTHORIZATION FROM GENERAL SERVICES MINISTRATION.

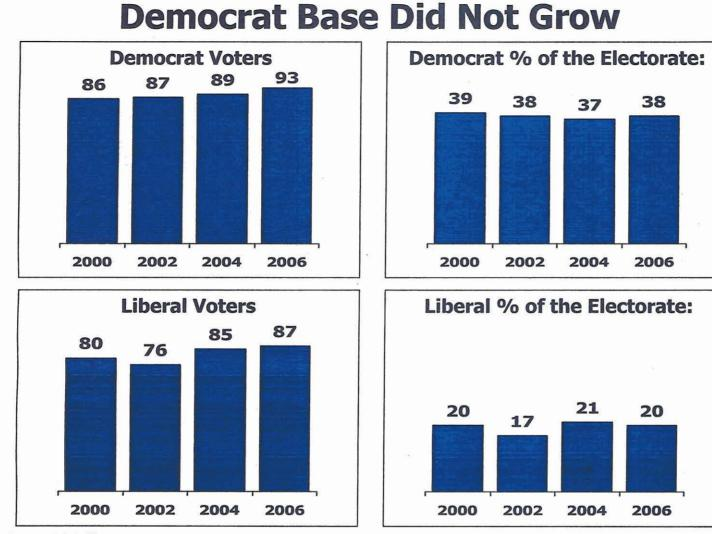
Dems Won Corruption, Econ., Iraq Voters (% GOP - % Dem, Exit Polls)



RODUCED IN RESPONSE TO COMMITTEE DOCUMENT REQUEST ATED MARCH 6, 2007. MAY BE SUBJECT TO PRIVILEGE OR OTHER (EMPTION FROM DISCLOSURE. DO NOT RELEASE WITHOUT PRIOR **RITTEN AUTHORIZATION FROM GENERAL SERVICES DMINISTRATION.**

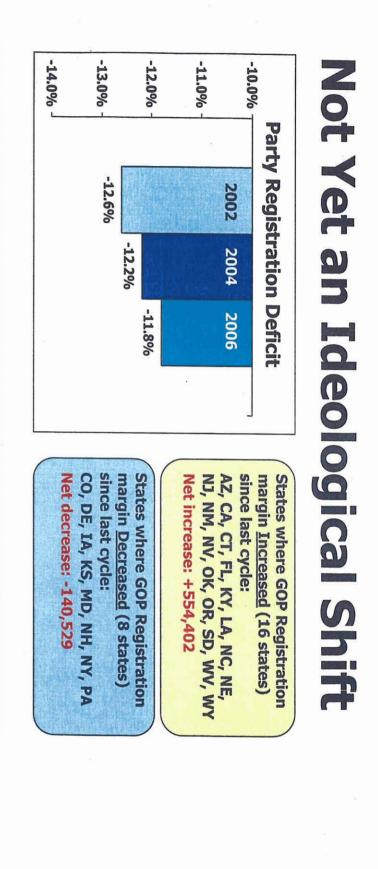


ODUCED IN RESPONSE TO COMMITTEE DOCUMENT REQUEST TED MARCH 6, 2007. MAY BE SUBJECT TO PRIVILEGE OR OTHER EMPTION FROM DISCLOSURE. DO NOT RELEASE WITHOUT PRIOR RITTEN AUTHORIZATION FROM GENERAL SERVICES MINISTRATION.



Source: Exit Polling

PRODUCED IN RESPONSE TO COMMITTEE DOCUMENT REQUEST DATED MARCH 6, 2007. MAY BE SUBJECT TO PRIVILEGE OR OTHER EXEMPTION FROM DISCLOSURE. DO NOT RELEASE WITHOUT PRIOR WRITTEN AUTHORIZATION FROM GENERAL SERVICES ADMINISTRATION.

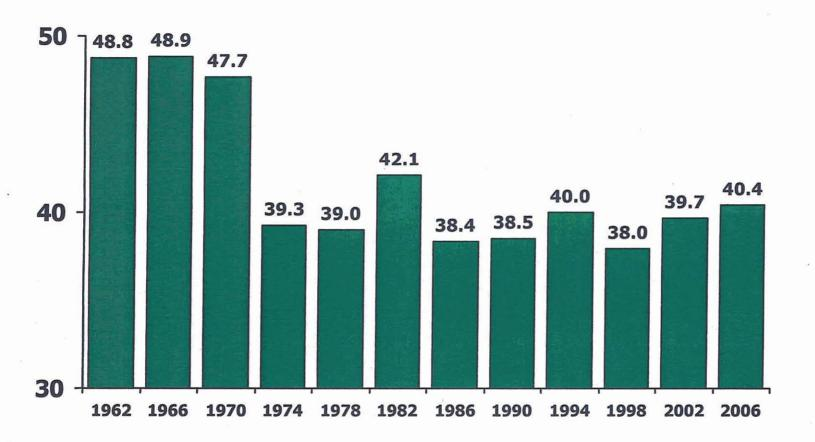


More about rejecting Republican conduct than about supporting Democrat ideology

RODUCED IN RESPONSE TO COMMITTEE DOCUMENT REQUEST ATED MARCH 6, 2007. MAY BE SUBJECT TO PRIVILEGE OR OTHER (EMPTION FROM DISCLOSURE. DO NOT RELEASE WITHOUT PRIOR RITTEN AUTHORIZATION FROM GENERAL SERVICES DMINISTRATION.

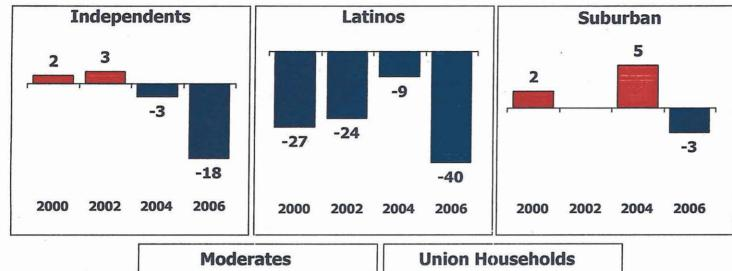
Midterm Election Turnout, 1962-2006

(As % of VAP, Center for the Study of the American Electorate)



RODUCED IN RESPONSE TO COMMITTEE DOCUMENT REQUEST ATED MARCH 6, 2007. MAY BE SUBJECT TO PRIVILEGE OR OTHER (EMPTION FROM DISCLOSURE. DO NOT RELEASE WITHOUT PRIOR RITTEN AUTHORIZATION FROM GENERAL SERVICES DMINISTRATION.

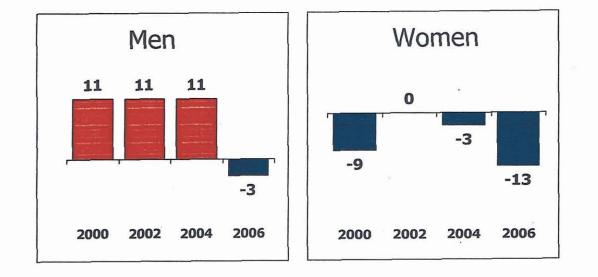
Lost Ground With Swing Voters



Source: Exit Polling

PRODUCED IN RESPONSE TO COMMITTEE DOCUMENT REQUEST DATED MARCH 6, 2007. MAY BE SUBJECT TO PRIVILEGE OR OTHER EXEMPTION FROM DISCLOSURE. DO NOT RELEASE WITHOUT PRIOR WRITTEN AUTHORIZATION FROM GENERAL SERVICES ADMINISTRATION.

Bigger Losses Among Men



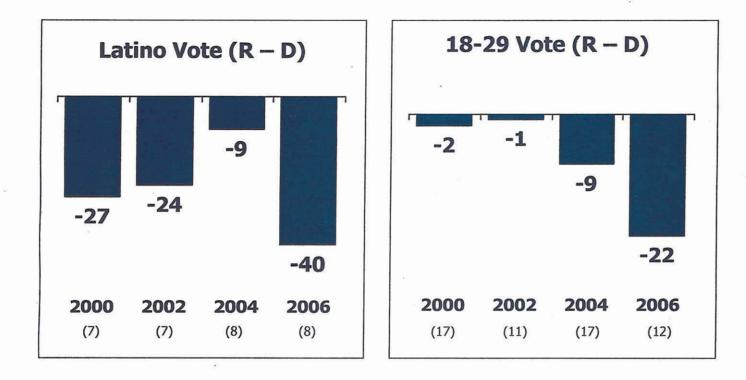
Source: Exit Polling

RODUCED IN RESPONSE TO COMMITTEE DOCUMENT REQUEST ATED MARCH 6, 2007. MAY BE SUBJECT TO PRIVILEGE OR OTHER XEMPTION FROM DISCLOSURE. DO NOT RELEASE WITHOUT PRIOR 'RITTEN AUTHORIZATION FROM GENERAL SERVICES DMINISTRATION.

W-02-0567

9

Long Term Problems: Among Latinos and Youth Vote



Source: Exit Polling

PRODUCED IN RESPONSE TO COMMITTEE DOCUMENT REQUEST DATED MARCH 6, 2007. MAY BE SUBJECT TO PRIVILEGE OR OTHER EXEMPTION FROM DISCLOSURE. DO NOT RELEASE WITHOUT PRIOR VRITTEN AUTHORIZATION FROM GENERAL SERVICES ADMINISTRATION.

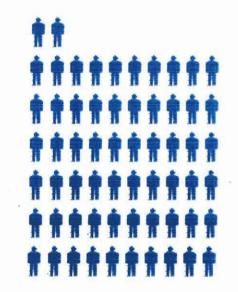
Races Extremely Close Because Of GOP Ground Game

- 22 races decided by two points or less— Republicans won 13 and lost 9, including two GOP challengers in GA.
- In 2002 and 2004, just seven races were decided by two points or fewer.
- 18 races decided by fewer than 5,000 votes; R's won 12; all 18 combined were decided by 49,445 votes
- 6 races decided by fewer than 1,000 votes; combined margin 3694 votes.
- 35 races in which the winner received 51% or less of the popular vote

RODUCED IN RESPONSE TO COMMITTEE DOCUMENT REQUEST ATED MARCH 6, 2007. MAY BE SUBJECT TO PRIVILEGE OR OTHER XEMPTION FROM DISCLOSURE. DO NOT RELEASE WITHOUT PRIOR /RITTEN AUTHORIZATION FROM GENERAL SERVICES DMINISTRATION.

More "Split" Districts Represented By Democrats

62 Democrats represent Bush '04 districts; 8 Republicans represent Kerry '04 districts



Democratic Congressmen In Bush Districts GOP Congressmen In Kerry Districts

RODUCED IN RESPONSE TO COMMITTEE DOCUMENT REQUEST ATED MARCH 6, 2007. MAY BE SUBJECT TO PRIVILEGE OR OTHER KEMPTION FROM DISCLOSURE. DO NOT RELEASE WITHOUT PRIOR RITTEN AUTHORIZATION FROM GENERAL SERVICES DMINISTRATION.

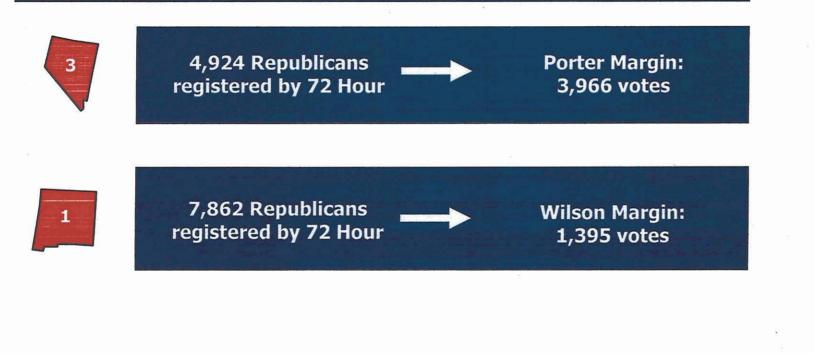
Democrats Have Precarious Hold On Power

- Democrats represent 33 districts President Bush carried with 55% or more of the vote and 21 districts where he won 58% or more in 2004
- No Republican represents a district Kerry won with more than 53% of the vote in 2004
- Of 62 Dems in Bush districts, 23 won election this year with 55% or less of the vote
- Almost half the Democratic freshman class— 19 of 41—represents districts President Bush won in '04

CODUCED IN RESPONSE TO COMMITTEE DOCUMENT REQUEST ATED MARCH 6, 2007. MAY BE SUBJECT TO PRIVILEGE OR OTHER EMPTION FROM DISCLOSURE. DO NOT RELEASE WITHOUT PRIOR RITTEN AUTHORIZATION FROM GENERAL SERVICES MINISTRATION.

72 Hours: Voter Registration Made a Difference in Individual Races

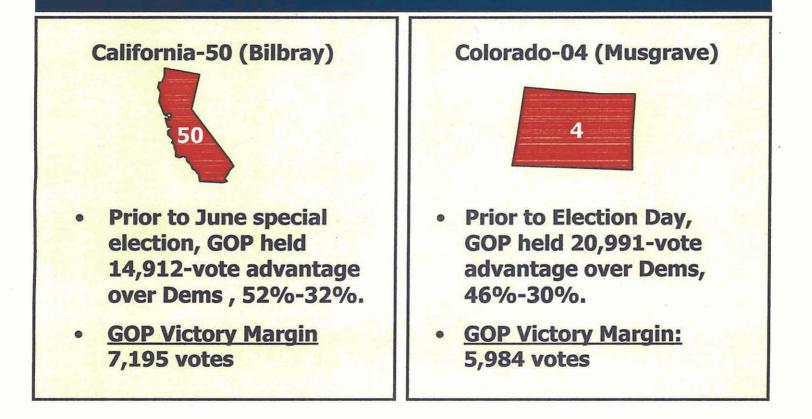
In 2006, 72-hour staff in 45 target districts registered 70,559 new Republicans and identified 1,788,060 new GOP voters



RODUCED IN RESPONSE TO COMMITTEE DOCUMENT REQUEST ATED MARCH 6, 2007. MAY BE SUBJECT TO PRIVILEGE OR OTHER KEMPTION FROM DISCLOSURE. DO NOT RELEASE WITHOUT PRIOR RITTEN AUTHORIZATION FROM GENERAL SERVICES DMINISTRATION.

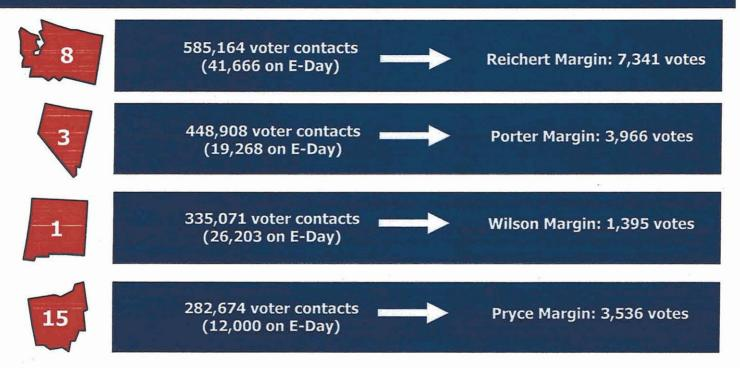
72 Hours: Absentee/Early Vote Effort

Voting prior to Election Day carried GOP candidates in close races



72 Hours: Voter Contact Made a Difference in Individual Races

35.0 million voter contacts made between 2/17 and 11/7; 12.9 million contacts in the last 96 hours.



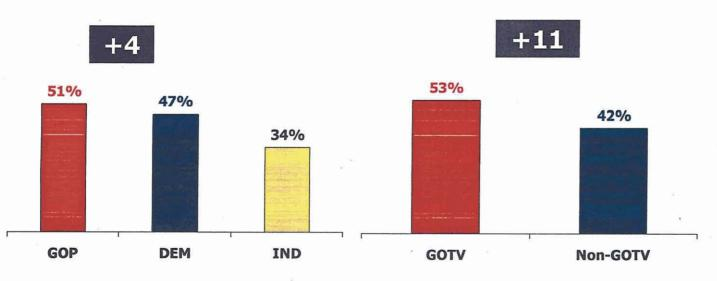
Case Study: Nevada-03

GOP turnout exceeded Dem turnout by 4,212 voters in NV-03; Porter won by 3,966 votes.

Turnout By Party

3

Turnout By GOTV Universe



RODUCED IN RESPONSE TO COMMITTEE DOCUMENT REQUEST ATED MARCH 6, 2007. MAY BE SUBJECT TO PRIVILEGE OR OTHER KEMPTION FROM DISCLOSURE. DO NOT RELEASE WITHOUT PRIOR RITTEN AUTHORIZATION FROM GENERAL SERVICES DMINISTRATION.

72-Hour Improved On Final Poll Standing

	Final Poll		Election Result	Δ
4	44% 43%	Davis Lucas	51% 44%	+6
6	43% 41%	Bachmann Wetterling	51% 44%	+5
6	44% 46%	Roskam Duckworth	51% 49%	+2
15	46% 46%	Pryce Kilroy	51% 49%	+2
6.	44% 44%	Gerlach Murphy	51% 49%	+2

Campaigns Without 72 Hour Lost Ground

	Final Poll		Election Result	Δ
8 - 21	54% 38%	Hayes Kissell	50% 50%	-16
3	50% 37%	Northup Yarmuth	49% 51%	-15
2	49% 44%	Leach Loebsack	48% 51%	-8
4	47% 46%	Hart Altmire	48% 52%	-5
11 5	43% 49%	Taylor Shuler	46% 54%	-2

RODUCED IN RESPONSE TO COMMITTEE DOCUMENT REQUEST ATED MARCH 6, 2007. MAY BE SUBJECT TO PRIVILEGE OR OTHER XEMPTION FROM DISCLOSURE. DO NOT RELEASE WITHOUT PRIOR /RITTEN AUTHORIZATION FROM GENERAL SERVICES DMINISTRATION.

2000	Llourse 7	Low ohor	T 70
2008	FOUSE	Fargets:	

			BC '04 %	'06 DEM %
тх	22	Lampson		52%
FL	16	Mahoney		49%
CA	11	McNerney		53%
ОН	18	Space		62%
IN	9	Hill		50%
PA	10	Carney		53%
PA	08	Murphy		50%
KS	2	Boyda		51%
PA	7	Sestak		56%
IN	8	Ellsworth		61%
NC	11	Shuler		54%
ТХ	23	Rodriguez		54%
WI	8	Kagen		51%
GA	8	Marshall		51%
IN	2	Donnelly		54%
GA	12	Barrow		50%
РА	4	Altmire		52%
NY	19	Hall		51%
NY	20	Gillibrand		53%
SD	AL	Herseth		69%

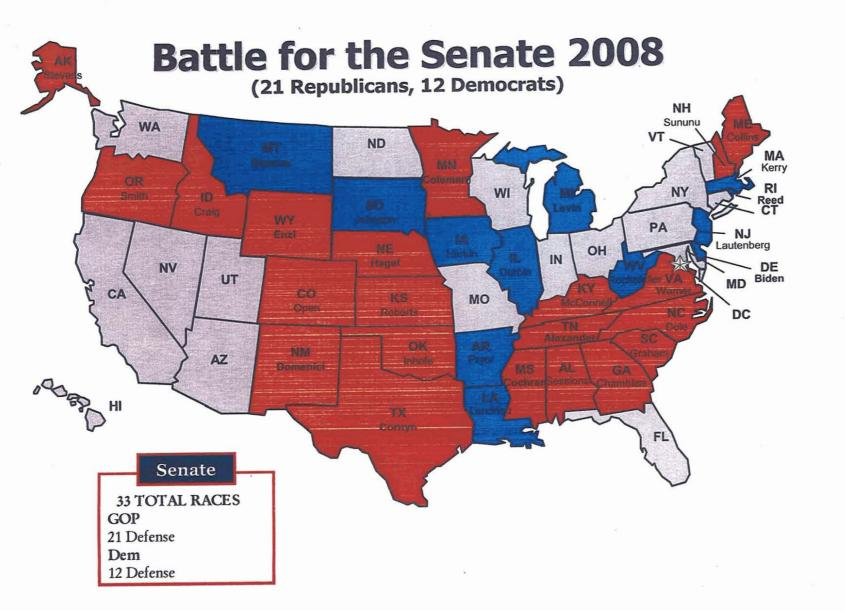
RODUCED IN RESPONSE TO COMMITTEE DOCUMENT REQUEST ATED MARCH 6, 2007. MAY BE SUBJECT TO PRIVILEGE OR OTHER (EMPTION FROM DISCLOSURE. DO NOT RELEASE WITHOUT PRIOR RITTEN AUTHORIZATION FROM GENERAL SERVICES DMINISTRATION.

2008 House GOP Defense

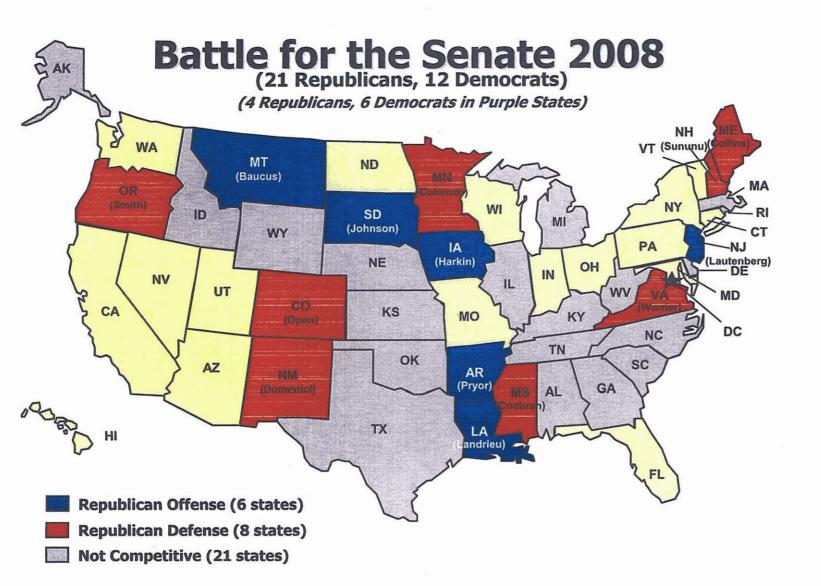
PRIORITY DEFENSE						SECONDARY DEFENSE				
			BC '04 %	'06 GOP %				BC '04 %	'06 GOP %	
PA	06	Gerlach		51%	AK	AL	Young *		57%	
FL	13	Buchanan		50%	CA	24	Gallegly *		62%	
NC	08	Hayes		50%	CA	25	McKeon *		60%	
NM	01	Wilson		50%	CA	41	Lewis *		67%	
со	04	Musgrave		46%	CA	42	Miller		N/A	
IL	06	Roskam		51%	CA	52	Hunter *		65%	
СТ	04	Shays		51%	DE	AL	Castle *		57%	
ОН	02	Schmidt		51%	FL	10	Young *		66%	
VA	02	Drake		51%	IL	10	Kirk		53%	
WY	AL	Cubin *		48%	IL	14	Hastert *		60%	
CA	04	Doolittle		49%	KY	02	Lewis		55%	
NV	03	Porter	50%	48%	LA	01	Jindal *		88%	
NY	25	Walsh		51%	MD	06	Bartlett *		59%	
ОН	15	Pryce		51%	MI	03	Ehlers *		63%	
NY	29	Kuhl		52%	MI	07	Walberg		51%	
NJ	07	Ferguson		49%	NC	09	Myrick *		67%	
MI	09	Knollenberg*		52%	ОН	16	Regula *		59%	
					PA	15	Dent		53%	
					VA	11	Davis *		55%	

* Member may not seek re-election

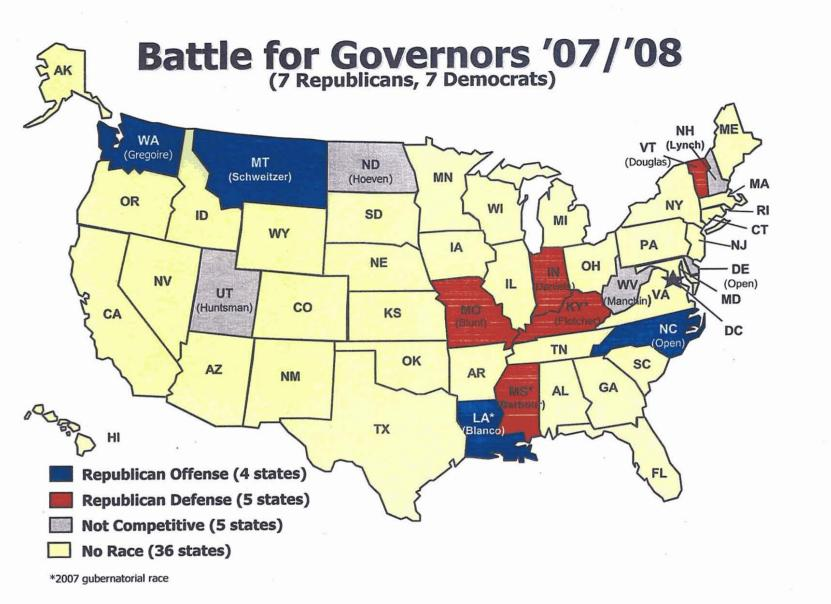
CODUCED IN RESPONSE TO COMMITTEE DOCUMENT REQUEST ITED MARCH 6, 2007. MAY BE SUBJECT TO PRIVILEGE OR OTHER EMPTION FROM DISCLOSURE. DO NOT RELEASE WITHOUT PRIOR RITTEN AUTHORIZATION FROM GENERAL SERVICES MINISTRATION.



RODUCED IN RESPONSE TO COMMITTEE DOCUMENT REQUEST ATED MARCH 6, 2007. MAY BE SUBJECT TO PRIVILEGE OR OTHER XEMPTION FROM DISCLOSURE. DO NOT RELEASE WITHOUT PRIOR /RITTEN AUTHORIZATION FROM GENERAL SERVICES DMINISTRATION.



RODUCED IN RESPONSE TO COMMITTEE DOCUMENT REQUEST ATED MARCH 6, 2007. MAY BE SUBJECT TO PRIVILEGE OR OTHER (EMPTION FROM DISCLOSURE. DO NOT RELEASE WITHOUT PRIOR RITTEN AUTHORIZATION FROM GENERAL SERVICES DMINISTRATION.



RODUCED IN RESPONSE TO COMMITTEE DOCUMENT REQUEST ATED MARCH 6, 2007. MAY BE SUBJECT TO PRIVILEGE OR OTHER XEMPTION FROM DISCLOSURE. DO NOT RELEASE WITHOUT PRIOR /RITTEN AUTHORIZATION FROM GENERAL SERVICES DMINISTRATION.