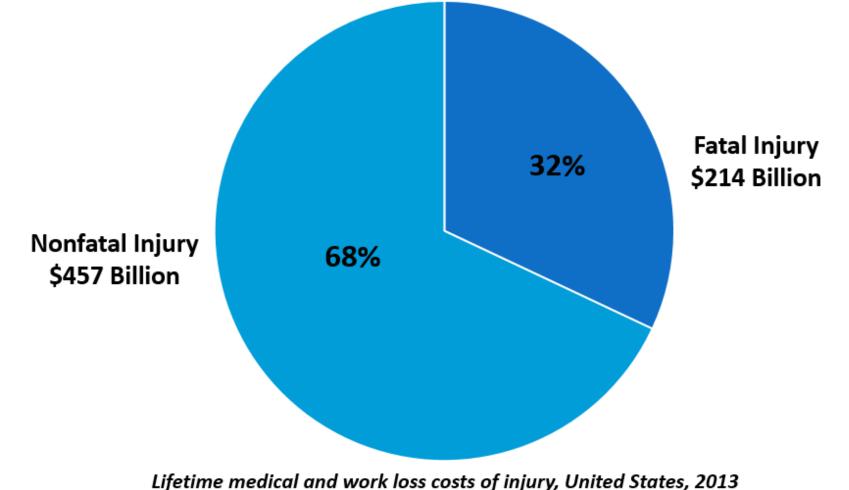
### Injuries Cost the U.S. \$671 Billion in 2013

Over two-thirds of these costs were due to nonfatal injuries

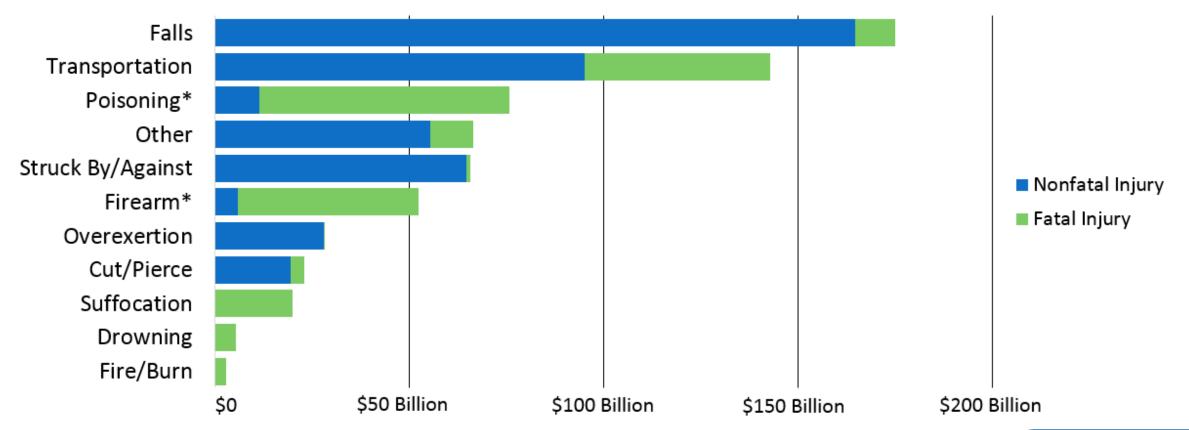


A DEPARTMENT OF THE PARTY OF TH

Florence C, Simon T, Haegerich T, et al. Estimated Lifetime Medical and Work Loss Costs of Fatal Injury, United States 2013. *MMWR* 2015;64(38). Florence C, Haegerich T, Simon T, et al. Estimated Lifetime Medical and Work Loss Costs of Emergency Department Treated Nonfatal Injuries, United States 2013. *MMWR* 2015;64(38).

# Injuries Cost the U.S. \$671 Billion in 2013

Falls and transportation-related injuries account for the majority of nonfatal injury costs



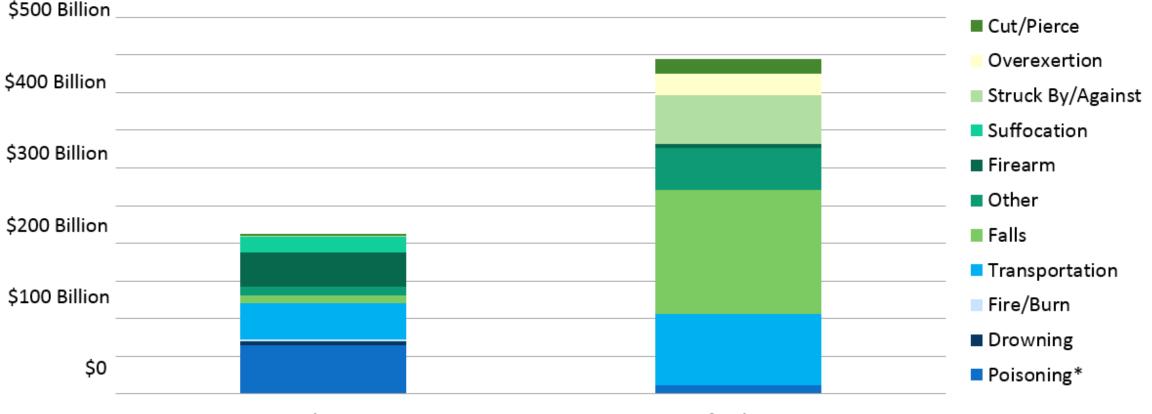
Medical and work loss costs of injury by mechanism (cause), United States, 2013

 \*Fatal poisoning includes deaths from drug poisoning.
 Florence C, Simon T, Haegerich T, et al. Estimated Lifetime Medical and Work Loss Costs of Fatal Injury, United States 2013. MMWR 2015;64(38).
 Florence C, Haegerich T, Simon T, et al. Estimated Lifetime Medical and Work Loss Costs of Emergency Department Treated Nonfatal Injuries, United States 2015. MMWR 2013;64(38).



### Injuries Cost the U.S. \$671 Billion in 2013

Falls and transportation-related injuries account for the majority of nonfatal injury costs



Fatal Injury

Nonfatal Injury

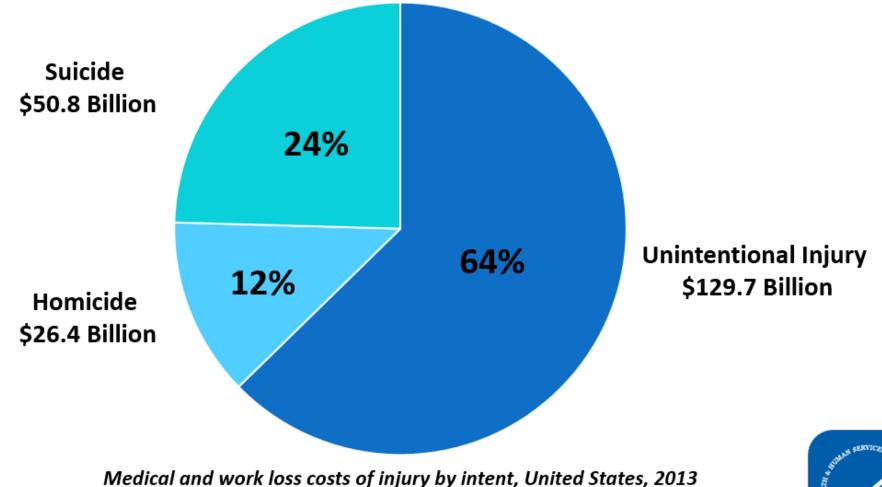
Medical and work loss costs of injury by mechanism (cause), United States, 2013

\*Fatal poisoning includes deaths from drug poisoning.
Florence C, Simon T, Haegerich T, et al. Estimated Lifetime Medical and Work Loss Costs of Fatal Injury, United States 2013. MMWR 2015;64(38).
Florence C, Haegerich T, Simon T, et al. Estimated Lifetime Medical and Work Loss Costs of Emergency Department Treated Nonfatal Injuries, United States 2013. MMWR 2015;64(38).



# Fatal Injuries Cost the U.S. \$214 Billion

Nearly \$130 billion due to unintentional injuries

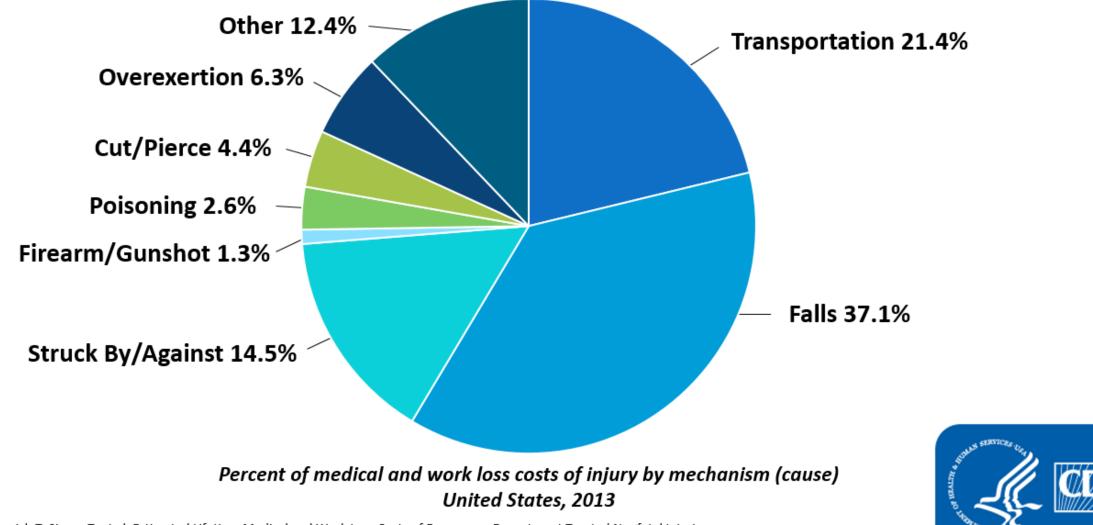


Note: A small number of cases for "legal intervention" and "undetermined intent" are not included. Florence C, Simon T, Haegerich T, et al. Estimated Lifetime Medical and Work Loss Costs of Fatal Injury, United States 2013. MMWR 2015;64(38).



### Nonfatal Injuries Cost the U.S. \$457 Billion

Injuries from falls and transportation account for more than half this cost



Florence C, Haegerich T, Simon T, et al. Estimated Lifetime Medical and Work Loss Costs of Emergency Department Treated Nonfatal Injuries, United States 2013. MMWR 2015;64(38).