Nanotechnology and Cancer Research: Technical and Clinical Perspectives

Scientific Roundtable | September 13, 2004

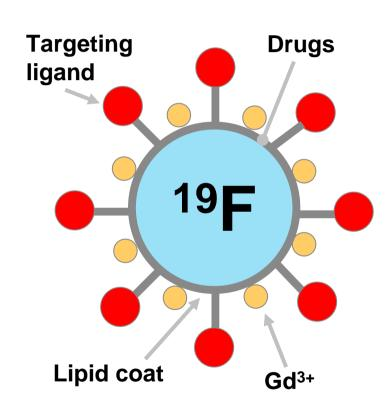
Samuel Wickline, M.D.

Professor of Medicine, Physics and Biomedical

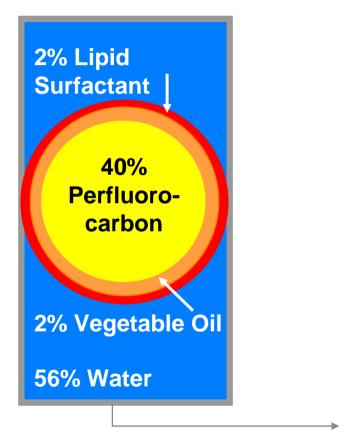
Engineering, Washington University

Molecularly Targeted Nanoparticulates For Imaging and Drug Delivery

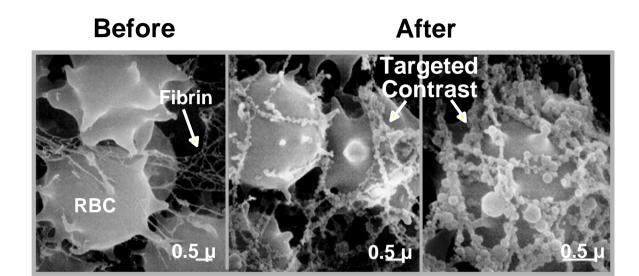
- Molecular imaging
 - Many targets simultaneously
 - Multimodal:
 Ultrasound, MRI, CT, Nuclear
- Site-targeted therapeutics
 - Single or combination therapy
 - Novel mechanisms of drug delivery
 - Augmentable drug delivery with external energy sources

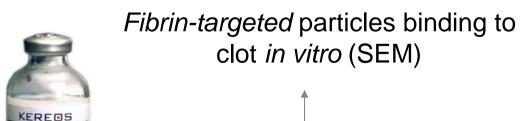


Nanoscale Targeting Agents: Liquid Perfluorocarbon Nanoparticle Emulsion



Microemulsification under 10-20,000 lbs/in²

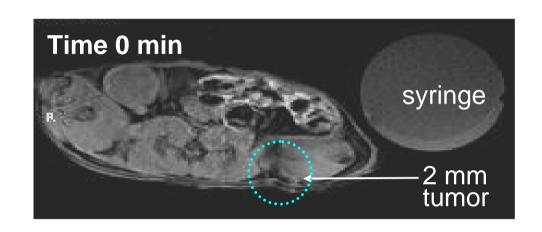


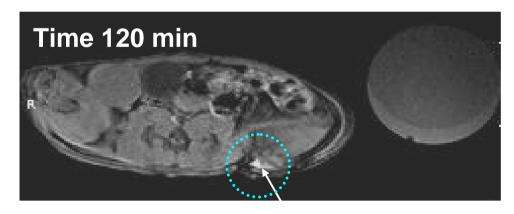


Stable for > 1 year

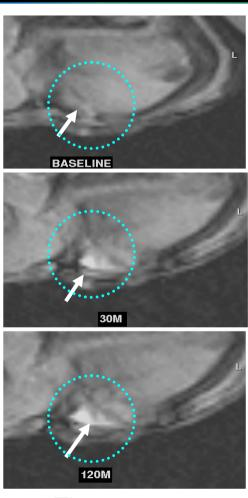
Imaging Tumor Angiogenesis with MRI

 $\alpha_{\rm v}\beta_3$ Integrin-Targeted Paramagnetic Nanoparticles (Mouse Imaged @ 1.5T)





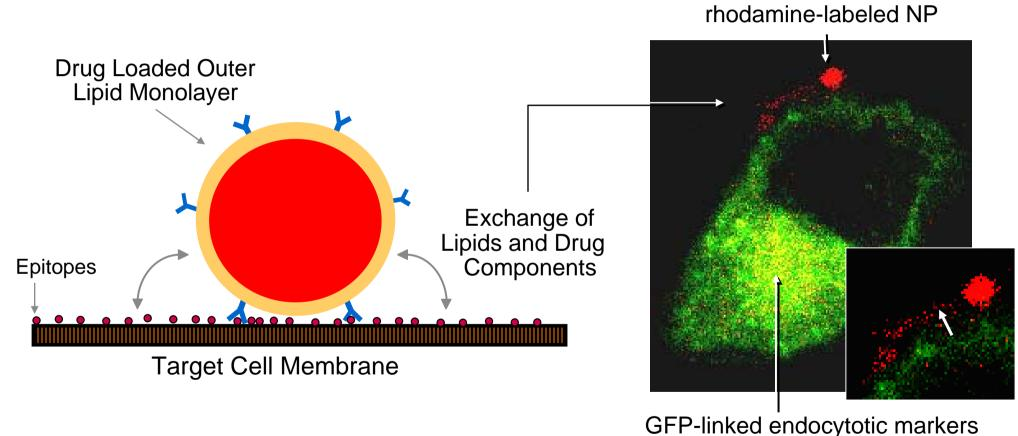
Angiogenesis around 2 mm melanoma tumor



Time course

Novel Mechanisms Of Drug Delivery:

"Contact Facilitated Drug Delivery*"



Circulation 2002; 106:2842-2847

rab5 and rab7 in transfected
C32 melanoma cells

The Clinical Promise?

- Very early diagnosis of pathology
- Prediction of disease course
- "Rational drug dosing" for local drug/gene delivery
- Quantification of molecular response to therapy
- Surrogate endpoints for drug efficacy