1983

Weathering and Protection of Wood

William C. Feist **Research Chemist Forest Products Laboratory**, ¹ Madison, Wisconsin

All woods exposed outdoors without protection. undergo: (1) Photo-degradation by ultraviolet ligh; (2) leaching. hydrolysis, and swelling by Water and (3) discoloration and degradation by staining and decay micro-organisms. Unfinished wood surfaces exposed to weather without any finish change color. are roughened by photodegradation and surface checking, and erode. The apperance of unprotected wood exposed outdoors chances markedly in a few months; then the wood remains almost unaltered for years. In the absence of decay, wood exposed to the weather can last many years. Although physical as well as chemical changes occur due to weathering, these changes affect only the surface of the exposed wood. Wood a few millimeters under the surface is essentially unchanged and unaffected.

Wood exposed to the weather can be protected by paints, stains, or varnishes. Paints provide the most protection to exposed wood surfaces, since they are generally opaque to the degradative effects of ultraviolet light and protect wood to some degree against wetting. Paint performance may vary greatly on different woods. Pigmented stains also provide durable, easily refinished finishes for wood exposed outdoors. Varnishes generally do not perform satisfactorily and require frequent refinishing. The performance of wood in exterior use will be greatly affected by species, by finishes, by construction practices, and by the degree of protection from prolonged wetting.

Introduction

When wood is exposed outdoors, above ground, a complex combination of chemical, mechanical, and light energy factors contribute to what is described as weathering (38). Weathering is not to be confused with decay, which results from decay organisms (fungi) acting in the presence of excess moisture and air for an extended period of time (34). Under conditions suitable for the development of decay, wood can deteriorate rapidly and the result is far different than that observed for natural outdoor weathering,

Outdoor Weathering Process

In outdoor weathering of smooth wood, original surfaces become rough as grain raises and the wood checks, and the checks grow into large cracks; grain may loosen, boards cup and warp and pull away from fasteners (Figs. 1 and 2), The roughened surface changes color, gathers dirt and mildew, and may become unsightly; the wood loses its surface coherence and becomes friable, splinters, and frag ments come off. All these effects, brought about by a combination of light, water, mechanical forces, and heat, are covered in one word—weathering (38).

Weathering Factors

Moisture. — One of the principal causes of weathering is frequent exposure of the wood surface to rapid changes in moisture content. Rain or dew

falling upon unprotected wood is quickly absorbed by capillary action on the surface layer of the wood, followed by adsorption within wood cell walls. Water vapor is taken up directly by the wood by adsorption under increased relative humidities, and the wood swells. Stresses are set up in the wood as it swells and shrinks due to moisture gradients between the surface and the interior. These induced stresses are greater the steeper the moisture gradient, and are usually largest near the surface of the wood. Unbalanced stresses may result in the surface warping, cupping, and face checking. Grain raises when dull planes are used in wood processing, and subsequent differential swelling and shrinking of summerwood and springwood occur when the wood is wetted.

Light. —The photochemical degradation of wood due to sunlight occurs fairly rapidly on the exposed wood surface (29,31). The initial color change of wood exposed to sunlight is a yellowing or browning which proceeds to an eventual graying. These color changes can be related to the decomposition of lignin in the surface wood cells and are strictly a surface phenomenon (18,30). These changes occur only to a depth of 0.05 to 0.5 mm (38), and are a result of sunlight particularly ultraviolet (UV) light which initiates photodegradation. Such photodegradation by UV light induces changes in chemical composition, particularly in the lignin, and subsequent color changes (14,22,2527,28).

It is important to note here that the two most important elements of weathering— sunlight and water— tend to operate at different times. Exposed wood can be irradiated after having been wet by

¹Maintained at Madison, Wis., in cooperation with the University of Wisconsin.




Figure 1.—white oak log cabin near Middleton, Wis., constructed around 1845 and never painted or finished. (M147-422-2)

rain or when surface moisture content is high from overnight high humidity or from dew. Time of wetness, therefore, is important in relating climatic conditions to exterior degradation. The action of the combined elements can follow different degradation paths, with irradiation accelerating the effect of water or the converse.

Other Factors. — Temperature may not be as critical as UV irradiation or water but, as the temperature increases, the rate of photochemical and oxidative reactions increases. Miller and Derbyshire (32) have shown that visible light may contribute to the breakdown of wood during weathering. A loss in strength was associated with light-induced depolymerization of lignin and cellwall constituents, and to the subsequent breakdown of wood microstructure.

Freezing and thawing of absorbed water can **con**tribute to wood checking. Abrasion or mechanical action, such as wind, sand, and dirt, can be an important factor in the rate of surface degradation and removal of wood. Small particles such as sand can become lodged in surface checks and through swelling and shrinking, weaken fibers in contact with it. Solid particles in combination with wind can have a sandblasting effect (18,28).

Property Changes

From information on the chemical changes occurring during outdoor weathering of wood, it can be concluded that absorption of UV light by lignin at the wood surface results in preferential lignin degradation as described earlier. In the graying of wood, most of the solubilized lignin degradation products are washed out by rain. Fibers, high in cellulose content and whitish to gray in color, re-




Figure 2.—Close-up view of weathered white oak logs in Figure 1. (M147-422-8)

main on the wood surface and are more resistant to UV degradation (18,38).

Color. — The color of wood exposed outdoors is affected very rapidly. Generally, all woods change toward a yellow to brown due to the chemical breakdown (photo-oxidation) of lignin and wood extractives. This yellowing or browning occurs after only several months of exposure in sunny, warm climates. Woods rich in extratives may first become bleached before the browning becomes observable. In the absence of micro-organisms, wood can weather to a soft silver gray as a result of the leaching of decomposition products of wood lignin.

Changes in wood color reveal chemical changes in wood during weathering. Only those parts of the wood close to the exposed surface are affected. Initial browning penetrates only 0.01 to 2 mm into the wood (18,38). As rain leaches the brown decomposition products of lignin, a silver gray layer 0.08 to 0.2 mm thick, consisting of a disorderly arrangement of loosely matted fibers, develops over the brown layer. The gray layer is composed chiefly of the more leach-resistant parts of the wood cellulose. This surface color change to gray is observed when the wood is exposed to intense irradiation of the sun in cooler climates with little precipitation. This would also occur on structures with large roof overhang, which protects the wood underneath from rain and sun. However, another mechanism of surface graving of weathered wood-fungal actionusually predominates, particularly in the presence of moisture.

All modern studies on the weathering of wood conclude that the discoloration (graying) of woods in the presence of moisture is practically always due to growth of fungi on the surface of the wood (18,33).

The most frequently observed fungus species is *Aureobasidium pullulans (Pullularia pullulans)* which under favorable conditions *grows* not only on wood surfaces, but also on the surface of coatings and various organic and inorganic materials, This fungus is commonly referred to as mildew. The ecological requirements of this fungus and related fungi are modest, the most important condition for its growth being the sporadic supply of bulk water. The fungus is otherwise relatively resistant and adaptable.

Sell (33) found that A. pullulans grows on infested finished as well as untreated softwood and hardwood surfaces. He concluded that discoloration of unfinished wood by mildew is more general than commonly believed. Fungal infection was the result of a temporary or lasting wetting of the wood surface with water. Sell and Leukens (34) subjected 20 European and non-European softwood and hardwood species of widely differing density and mechanical strength properties to unprotected outdoor weathering of 45° inclined to the south in Switzerland. While behavior among the different species was initially distinctly different, this gradually changed, and photochemical and mechanical deterioration as well as intensity of attack by the blue stain fungi evened out. After only one year's weathering, all wood surfaces had a uniformly weathered and gray appearance.

Color changes on the wood surface are very rapid during outdoor exposure. These changes may occur even when the wood is well dried and protected from the weather. Light-colored woods tend to turn yellow or brown, and dark woods sometimes bleach noticeably (36). The degree of color change was evaluated in experiments made at the Forest Products Laboratory by exposing 19 different hardwoods outdoors (16). The panels were laid flat and covered at night and during rainy weather to prevent discoloration by moisture. Removal of a chip from the surface of each specimen permitted close comparison between a fresh surface and the exposed surface.

Many of the 19 freshly planed wood surfaces showed noticeable color changes after 16 hours' exposure to summer sunlight, or about the interval between sunrise and sunset in June in the latitude of Madison, Wis. Woods in which color changes were not apparent after 16 hours were basswood, white oak, willow, and sweetgum. After 32 hours, changes could be detected in all woods.

The 19 woods were classified as to change in color, after exposure to 160 hours of sun (Table 1). In black walnut and willow heartwood the change consisted of a slight bleaching of the exposed surface. The remaining woods yellowed or browned in varying degrees. Light-colored woods did not

necessarily discolor more than darker ones. Basswood, one of the whitest woods, changed color much less than did chestnut. In the same wood, light-colored or sapwood samples generally showed a more decided color change after exposure than darker or heartwood samples. Similar color changes would occur in softwoods.

Physical Changes. — In addition to chemical and **color** changes of wood on outdoor weathering, mechanical damage occurs on the exposed wood surface. Decomposition of wood surface due to the combined action of light and water causes surface darkening and leads to formation of macroscopic to microscopic intercellular and intracellular cracks or checks. Strength of cell-wall bonds is lost near the wood surface. As weathering continues, rainwater washes out degraded portions and further erosion takes place (Figs. 2 and 3). Because of different types of wood tissue on the surface, erosion and checking differ in intensity, and the wood surface becomes increasingly uneven. Hardwoods erode more slowly than do softwoods.

The rate of outdoor weathering has been estimated from erosion data obtained by controlled accelerated weathering of several woods (Table 2). Specimens were exposed to a high-intensity xenon arc light in an accelerated weathering chamber. Exposure was cycles of 20 hours of light followed by 4 hours of distilled water spray. Erosion measurements were made microscopically (18,22). The results show that the hard, dense hardwoods erode at a rate similar **to** that observed for the summerwood of softwood species (estimated at 3 mm/century compared to 6 mm for softwoods). The higher the

Table L-Degree of color change of southern hardwoods after 20 days' exposure outdoors

Wood	Beartwood	Servood	Degree of g color change	
Bassvood	· · · · · · · · · · · · · · · · · · ·	1	1	
leech	I	-	i	
Birch	ī	I	1 1 1	
Sveetgull	ī	-	ī	
Sycamore	X		1	
Blackgum		I	2	
Maple, hard, soft		I	2 2 2 2	
Oak, white	1		2	
Cottonvood		I	3	
E)s		I	3	
lickory	X	X	3	
Walnut, black	I		3	
Willow	x		3	
Ash	•	I	4	
Chestnut	1		4	
Megnolie		I	4	
Oak, red	I	I	4	
Tellow-poplar	I	1	•	

1/ Information from Technical Bulletin No. 1267(16).

2/ 1--Slight; 2--slight to medium; 3--medium; 4-medium to large.

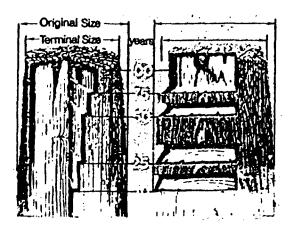


Figure 3.—Artist's representation of the weathering of poles and posts showing surface phenomenon of the weathering process. (M146 221)

density, generally the less the erosion rate. Lower density woods such as basswood wear away (erode) at a higher rate than woods such as the oaks, but less than the spnngwood of softwoods.

Thus the physical loss of wood substance from the wood surface during weathering depends on the species of wood, density, amount of irradiation, rain action, wind, degree of exposure and, generally, climate. Because of differences in erosion on the surface, weathered wood generally assumes a corrugated or serrated appearance (Fig. 3) The effect is less in hardwoods than in softwoods. Accompanying the loss of wood substance are the swelling and shrinking stresses set up by fluctuations in moisture content. All these result in surface roughening, grain raising, differential swelling of spnngwood and summerwood bands, and the formation of small checks or cracks. Larger and deeper cracks may develop and cupping and warping may result.

Strength Changes. —The various weathering effects (physical, chemical, etc.) have been reported to have little influence upon modulus of rupture, modulus of elasticity, and compressive strength of wood (18). only toughness and abrasion resistance are materially reduced as a result of penetrating thermal effects. This apparent lack of change in strength properties is undoubtedly due to the fact that weathering is essentially a surface effect (Fig. 3). In the absence of decay and extremely large cracks, little change occurs in the overall physical properties of wood.

Weathering of Wood-Based Materials

The weathering process described thus far has been that observed for solid wood The introduction of another variable, the adhesive, in the weathering of wood-based materials such as plywood and particleboard creates additional cornplications. Wood substance is still exposed to the elements in these reconstituted products, and deteriorates in a manner similar to that for solid wood. The woodadhesive bond is the new element in exposure (19).

Plywood. —The weathering of plywood is directly related to the quality of the veneer exposed and to the adhesives used Water resistance of the adhesive if of great importance. Because of its tendency to check, most exterior plywood is protected with a finish or with overlay material. Finished or overlaid plywood weathers and performs similar to solid wood (1,18,36).

Strength change studies on both naturally and artificially weathered plywood have been reported (18). For unfinished plywood, rapid surface checking occurs in the early weathering stages. Water absorption increases and percent shrinkage and swelling parallel to the fiber direction decrease slightly. Shear strengths vary greatly with the type of adhesive.

Reconstituted Panel Products. -As in the case of plywood, durability of reconstituted panel products such as hardboard and particleboard (waferboard, chipboard) in outdoor weathering depends very much on wood species, and on the amount and

Table 2.—Erosion of wood surfaces after accelerated weathering¹

Species	Specific gravity	Erosian in Microno efter exposure to light Nours			
			<u>1/cc</u>		
		Har Arood	le		
White ook	0.641	65	105	133	180
Red oak	. 566	75	135	150	200
Maple, hard	.572	95	175	200 .	244
Naple, soft	.430	85	160	195	250
Seeswood	. 370	130	295	320	383
Telle-poplar	. 449	115	170	260	305
Birch, yellew	. 555	300	290	243	300
		Softwood	L		
Southern pine					
Sapreed	2/-558				
Earlywood	2/ 30	95	190	325	416
Latevood	<i>41</i> .70	20	25	55	75
Western redcadar					
Reartwood	. 291				
Earlywood	•	343	380	515	615
Latevoad	-	20	75	110	243
Supress	. 272				
Earlywood	•	200	395	493	633
Lat evond	•	105	175	255	333
Ledwood					
Reartwood	. 302				
Eatlywood	-	300	225	375	210
Latevood	•	60	75	120	155
Saywood	. 324				
Earlywood	-	160	375	520	630
Latevood	•	65	100	125	720
heng]as-fir					
Reattwood	.437				
Earlywood	•	85	240	946	455
Latewood	•	50	100	130	155
Segment	. 392				
Ear) ywood	•	115	815	305	460
Laterood	-	65	100	105	135

If for hardwoods, values represent heartwood latewood erusion. Earlywood areaion was only slightly graater.

2/ Estimated values.

nature of resin (binder, adhesive) use in preparing the board. In outdoor weathering of unprotected particleboards, for example, outer layers are subjected to greater wear and tear. As long as the outer cover layers are intact inner layers are protected from the elements of weathering. When outer lavers of exposed boards deteriorate and loosen, shrinking and swelling of inner layers result due to exposure to changes in moisture content. Accelerated deterioration of inner layers generally results, cohesion is lost, and boards may fail under mechanical loads (36). Only one or two years of weathering can cause significant strength loss and increased swelling (18). Deterioration of particleboard during outdoor weathering takes place because of the combined effects of springback from compression set, deterioration of resin, and differential shrinkage of adjacent wood particles during moisture content change. Phenolic resins appear to give the best overall performance. Additional related studies have reported on the effect of natural outdoor and artificial accelerated weathering on durability and strength properties of particleboard and related materials (18).

Protection of exterior reconstituted panel products (in particular particleboard) by surface coatings, treatments and overlays, and subsequent weathering performance, has received considerable attention. Painted and overlaid boards are much more durable than unfinished boards. Addition of wax as a water repellent is beneficial in performance of the boards, but does not protect against water vapor (18,33).

Results from outdoor weathering experiments with different surface treatments indicate that lasting protective effects of surface treatment, and protection of board edges against moisture, are the most important prerequisites for long-term functioning of coating systems (19). Complementary construction measures are necessary for good performance (3,23), and it is generally concluded that waterproofing and sealing of the wood surface is imperative. Above a minimum value, the gradient of water vapor diffusion of the coating is only of secondary importance. The visual state of the board and thickness swelling are considered the best criteria for evaluating the protective effect of surface treatments. Surface stability is recognized as one of the most important criteria in retaining finish and maintaining satisfactory protection and appearance (33).

Protection Against Weathering

Paint and other coatings (finishes) on wood used indoors can protect and last for many decades without refinishing or severe deterioration (4,8). The durability of finishes on wood exposed outdoors to the natural weathering process, however, depends first on the wood itself. Wood properties that are important in finishing are moisture content; density and texture; resin and oil content; width and orientation of growth rings; and defects such as knots, reaction wood, and fingi-infected (diseased) wood (9). Other contributing factors are the nature and the quality of the finish used, application techniques, pretreatment, the time between refinishing, the extent to which the surfaces are sheltered from the weather, and climatic and local weather conditions (3,12,13).

The primary function of any wood finish is to protect the wood surface from the natural weathering process (sunlight and water) and help maintain appearance (36). Where weathering does not matter, wood can be left unfinished to weather naturally and such wood can often provide for extended protection of the structure (7,36). Different finishes give varying degrees of protection to the weather (11,13).

Protection that surface treatment provides against light and water will be affected by the weather resistance of the bonding agents of the finish (drying oils, synthetic resins, latexes, etc). These bonding agents are subject to photolytic degradation to some degree. The mechanism of failure of paints and other finishes has been described (4,26), and will not be discussed further here. Wood exposed outdoors is protected from the effects of weather by various finishes, by construction practices, and by design factors; these have been addressed in detail (2,6,11,13,33,36,37).

Two basic types of finishes (or treatments) are used to protect wood surfaces during outdoor weathering: (1) Those that form a film, layer, or coating on the wood surface, and (2) those that penetrate the wood surface leaving no distinct layer or coating. Film-forming materials include paints of all description, varnishes, lacquers, and also overlays bonded to the wood surface. Penetrating finishes include preservatives, water repellents, pigmented semitransparent stains, and chemical treatments. Natural finishes are important in wood protection as are finishing practices.

Film-Forming Finishes

Paints. — Film-forming finishes such as paint have long been used to protect wood surfaces. Of all the finishes, paints most protect wood against erosion by weathering and offer the widest selection of colors. A nonporous paint film will retard penetration of moisture thereby reducing problems of paint discoloration by wood extractives, paint peeling and checking, and warping of the wood. Proper pigments will essentially eliminate UV degradation of the wood surface. *Paint, however, is not a preserva*-

tive; it will not prevent decay if conditions are favorable for fungal growth. The durability of paint coatings on exterior wood is affected by variables in the wood surface and the type of paint.

Paints are commonly divided into the oil-base or solvent-borne systems and latex or waterborne systems (4,10). Oil-base paints are essentially a suspension of inorganic pigments in an oleoresinous vehicle that binds the pigment particles and the bonding agent to the wood surface, Latex paints are suspensions of inorganic pigments and various latex resins in water, and form porous coatings. Acrylic latex resins are particularly durable, versatile materials for finishing wood and wood-related materials. Latex paints are used to a greater extent than are oil-base paints for finishing wood, particularly for exterior use because of their better durability, ease of application, and ease of cleanup.

Varnishes and Lacquers. -The most natural appearance for wood is obtained by use of clear varnishes or lacquers. Other treatments either change wood color or cover it up completely. Unfortunately, clear varnish finishes used on wood exposed to sun and rain require frequent maintenance to retain a satisfactory appearance. The addition of colorless UV light absorbers to clear finishes has found only moderate success to help retain the natural color and original surface structure of wood. It is generally recognized that opaque pigments found in paints and stains provide the most effective and long-lasting protection against light. Even using relatively durable clear synthetic resin varnishes, the weatherproof qualities of the wood-varnish system are still limited because W light penetrates the transparent varnish film, and gradually degrades the wood under it. Eventually, the varnish begins to flake and crack off, taking with it fibers of the wood which have been degraded photochemically. Durability of varnish on wood under action of the weather is limited and many initial coats are necessary for reasonable performance, Maintenance of the varnish surface must be carried out as soon as signs of breakdown occur. This may be as little as one year in severe exposures. Lacquers and shellacs are usually not suitable as exterior clear finishes for wood because of water sensitivity and ease of cracking or checking of their rather brittle films.

Penetrating Finishes

Water Repellents. —A large proportion of the damage done to exterior woodwork (paint defects, deformation, decay, leakage, etc.) is a direct result of moisture changes in the wood and subsequent dimensional instability (3,36). Water repellents (WR) and water-repellent preservative (WRP) treatments are used to protect wood from moisture and

decay (20,21). Such treatments reduce absorption of water and retard growth of decay organisms. Pretreatment of wood with WR or WRP is an important step in the finishing of wood (such as millwork) for exterior uses (36).

Stains.- When pigments are added to WR or WRP solutions or to similar transparent wood finishes, the mixture is classified as a pigmented penetrating stain (sometimes referred to as an impregnating paint) (1,5,13). Addition of pigment provides color and greatly increases the durability of the finish because UV light is blocked. The semitransparent pigmented penetrating stains permit much of the wood grain to show through; such stains penetrate the wood to a degree without forming a discrete, continuous layer. Therefore, they will not blister or peel even if excessive moisture enters the wood. The durability of any stain system is a function of pigment content, resin content, preservative, water repellent, and quantity of material applied to the wood surface. Their performance during outdoor exposure has received a great deal of attention (5,23,24,35).

Penetrating stains are suitable for both smooth and rough-textured surfaces; however, their performance is markedly improved if applied to roughsawn, weathered, or rough-textured wood (13,23) because more material can be applied to such surfaces. They are especially effective on lumber and plywood that does not hold paint well, such as flatgrained surfaces or dense species. Penetrating stains can be used effectively to finish such exterior surfaces as siding, trim, exposed decking, and fences. Stains can be prepared born both solventbase resin systems and latex systems, however, latex systems do not penetrate the wood surface. Commercial finishes known as heavy-bodied solid color, or opaque stains are also available, but these products are essentially similar to paint because of their film-forming characteristics. Such "stains" do find wide success when applied on textured surfaces and panel products such as hardboard. They can be oil-based or latex-based.

Preservatives.— A1though not generally classified as wood finishes, preservatives in wood do protect against weathering in addition to decay and a great quantity of preservative-treated wood is exposed without any additional finish. There are three main types of preservative: (1) The preservative oils (e.g., coal-tar creosote), (2) the organic solvent solutions (e.g., pentachlorophenol), and (3) waterborne salts (e.g., chromated copper arsenate) (36). These preservatives can be applied in several ways, but pressure treatment generally gives the greatest protection against decay. Greater preservative content of pressure-treated wood generally results in greater

resistance to weathering and improved surface durability. The chromium-containing preservatives also protect against UV degradation (17,23).

Natural Finishes

Some of the wood finishes just described often find application as socalled natural finishes for wood (23), Each finish system offers various advantages and disadvantages for this use. These systems can be classified as film-forming or penetrating finishes. The penetrating finishes can be subdivided further into transparent, semitransparent, and waterborne salts. The simplest natural finish is supplied by nature in the weathering process.

Film-Forming

Varnishes are the primary transparent filmforming materials used for natural wood finishes, and their use greatly enhances the natural beauty and figure of wood. Varnishes lack exterior permanence unless protected from direct exposure to sunlight and varnish finishes on wood exposed outdoors without protection will generally require refinishing every one to two years (18).

Penetrating

The penetrating finishes are the second broad classification of natural wood finishes. These finishes do not form a film on the wood surface and are further divided into (1) transparent or clear systems, (2) pigmented or semitransparent systems, and (3) waterborne salts.

Transparent. — Water-repellent preservatives (WRP) (20,21) are the most important of the transparent penetrating natural finish systems. Treating wood surfaces with WRP will protect wood exposed outdoors with little change in appearance. A clean, golden-tan color can he achieved with most wood species. The treatment reduces warping and cracking, prevents water staining at edges and ends of wood siding, and helps control mildew growth. The first application of WRP may protect exposed wood surfaces for only one to two years, but subsequent reapplications may last two to four years because the weathered boards absorb more of the finish.

Semitransparent. —The semitransparent stains (5) are the second of the penetrating natural wood finishes. These stain finishes provide a less natural appearance because they contain pigment which partially hides the original grain and color of the wood. They are generally much more durable than are varnishes or WRP's and provide more protection against weathering (23). With these stain systems, weathering is slowed by retarding the alternate wetting and drying of wood and the presence of

pigments on the wood surface minimizes the degrading effects of sunlight. The amount of pigment in the semitransparent stains varies considerably, and different degrees of protection against ultraviolet degradation and masking of the appearance of the original wood surface can be achieved.

Latex stains are also described as semitransparent. These pigmented "natural" finishes are generally nonpenetrating and retain the surface texture of the wood but completely obliterate the natural wood color.

Waterborne Salts.—Waterborne inorganic salts (23) are a special group of penetrating finishes. These surface treatments result in a natural finish related to the semitransparent penetrating finishes, because they change the color of the wood and leave a surface deposit of material similar to the pigment found in the semitransparent stains.

Opaque Stains

Solid color or opaque stains are another classification of finishes sometimes inaccurately described as natural wood finishes. These finishes are high in pigment content and completely mask the color and figure of the wood. Surface texture is retained and these generally nonpenetrating finishes yield a flat appearance. They do protect wood against ultraviolet degradation, but tend to perform more like paints in that they do not penetrate the wood surface to any degree.

Finishing Practices

Many requirements, suggestions, and recommendations for good painting and finishing practices have been described in detail in several publications (1,4,5,11,13,15,20,36,37,39). Additional information is available from manufacturers, trade associations, and local county extension agents.

Controlling Effects of Organisms

Fungal organisms are a common cause of discoloration on wood and paint surfaces, particularly in the south (24,36). Such growth usually does no serious damage to either house or finish system but it does detract from the appearance. It is also evidence that moisture and temperature conditions may be favorable for the growth of other fungi which could cause decay. Many times it is difficult to distinguish between fungal staining and dirt collection. Usually an identification by microscopic examination is required to be certain of the fungal growth (11).

Fungi are most likely to grow on surfaces that

remain wet for long periods of time. For this reason, it is not uncommon to see fungal growth on exterior house paint which has been wetted by dew. These areas are usually the exterior surfaces between studs where the surface cools quickly by radiation, while insulation in the wall between the studs prevents warming the surface with heat from inside the house. The painted area over studs and around nails, however, usually remains free of fungal growth because the area is warmed by heat from within.

Finishing of Special Items

Wood is sometimes used in outdoor situations where special treatments and finishes are required for proper protection and best service use. These situations involve the need for protection against decay (rotting), fire, and harsh exposures such as marine environments.

Finishing Treated Wood

Woods that have been pressure treated for decay or fire resistance sometimes have special finishing requirements. All the common pressure preservative treatments (creosote, pentachlorophenol, water-repellent preservatives, and waterborne) will not significantly change the weathering characteristics of woods (18,36). Certain treatments such as waterborne treatments containing chromium may even reduce the degrading effects of weathering (17,18,23). Except for esthetic or visual reasons, there is generally no need to apply a finish to most preservative-treated woods. If needed, oil-base, semitransparent penetrating stains can be used but only after the preservative-treated wood has weathered for one to two years depending on exposure. The only preservative-treated woods which can be painted or stained immediately after treatment and without further exposure are those containing the waterborne preservatives (36). Manufacturers generally have specific recommendations for good painting and finishing practices for these preservative-treated woods.

The fire-retardant treatment of wood does not generally interfere with adhesion of decorative paint coatings, unless the treated wood has an extremely high moisture content because of its increased hygroscopicity (36). It is most important that only those fire-retardant treatments specifically prepared and recommended for outdoor exposure be used for that purpose. These treated woods are generally painted according to tire recommenda**tions** of the manufacturer rather than being provided with a natural finish because the treatment and subsequent drying often darkens and irregularly stains the wood. Many commercial fire-retardant coating products are available to provide varying degrees of protection of wood against fire. These paint coatings generally have low surface flammability characteristics and "intumesce" to form an expanded lowdensity film upon exposure to fire, thus insulating the wood surface below born heat and retarding pyrolysis reactions. The paints have added ingredients to restrict the flaming of any released combustible vapors. Chemicals may also be present in these paints to promote decomposition of the wood surface to charcoal and water rather than forming volatile flammable products.

Most fire-retardant coatings are intended for interior use, but some are available for exterior application. Conventional paints have been applied over the fire-retardant coatings to improve their durability. Most conventional decorative coatings will in themselves slightly reduce the flammability of wood products when applied in conventional film thicknesses (36).

Boats and Marine Uses

The marine environment is particularly harsh on wood. The earlier discussion on wood weathering indicated that the natural surface deterioration process occurs slowly. Marine environments speed up the natural weathering process to some degree and wood is often finished with paint or varnish for protection. Certain antifouling paints are also used for protection against marine organisms on piers and ship hulls.

For best protection, wood exposed to marine environments above water and above ground should be treated with WRP, painted with a suitable paint primer, and topcoated (at least two coats) with quality exterior products (13,37). Any wood in contact with water or the ground should be pressure treated to specifications recommended for inground or marine use (36). Such treated woods are not always paintable. As indicated earlier, the waterborne-preservative-treated woods are clean and paintable.

Natural finishes (varnishes) for marine-exposed woods need almost constant care and refinishing. Varnishes should be applied in three- to six-coat thicknesses for best performance.

Many specific recommendations and suggestions for maintenance and finishing of woods used in marine exposures can be found in reference 39.

Summary

All untreated woods exposed outdoors without protection, undergo: (1) Photodegradation by ultraviolet light; (2) leaching, hydrolysis, and swelling by water; and (3) discoloration and degradation by decay micro-organisms. Unfinished wood surfaces change color when exposed to weather, are roughened by photodegradation and surface checking, and erode or wear away slowly. The appearance of unprotected wood exposed outdoors changes markedly in **a** few months; then the wood remains almost unaltered for years. In the absence of decay, wood exposed to the weather can last for centuries. Although physical as well as chemical changes occur due to weathering, these changes affect only the surface of the exposed wood. Wood only a few millimeters under the surface is essentially unchanged and unaffected.

Film-forming finishes, such as paint, provide the most protection for wood against sunlight and offer the widest selection of colors. A nonporous paint film is needed to retard the penetration of moisture and to reduce discoloration by wood extractives, paint peeling and checking. Paint is not a preservative and will not prevent decay if conditions are favorable. Because paint forms a coating on the surface, failures by cracking, blistering, and peeling are possible for a paint finish. To achieve optimum performance, both the substrate and coating must be carefully selected and used on welldesigned and constructed structures that reduce the exposure of the coating to a minimum of sunlight, moisture, and fungal organisms. Woods vary in their paint-holding characteristics. Varnishes are generally short-lived as outdoor natural finishes.

In contrast to the film-forming finishes the penetrating-type finishes do not form a film or coating on the surface and there is no failure of these finishes by cracking, peeling, or blistering. Quality of the substrate is not critical; it can be rough, smooth, weathered, knotty, flat-grain, dense, porous, and of any species. The penetrating preservative and pigmented oil-base stains are easily maintained essentially troublefree, and durable. Further, because peeling and blistering failures have been eliminated, the dependence of the finish on design and construction factors has been decreased.

Construction practices and techniques can play a large role in determining the performance of wood used for outdoor exposure. Improper practices can cause early substrate and finish failure.

References

- 1. American Plywood Association. 1979. Stains and paints on plywood, APA Pamphlet B407B. American Plywood Association, Tacoma, Wash.
- Anderson, L. O. 1972. Selection and use of wood products for home and farm building. U.S.D.A. Inf. Bull. No. 311.
- 3. Anderson, L. O., and G. E. Sherwood. 1974.

Condensation problems in your house: Prevention and solution, U.S.D.A. Agric. Handbook No. 432.

- 4. Banov, A. 1973. Paints and coatings handbook. Structures Publ. Co. Farmington, Mich.
- Black, J. M., D. F. Laughnan, and E. A. Mraz. 1979. Forest Products Laboratory natural finish. USDA For. Serv. Res. Note FPL-046. For. Prod. Lab., Madison, Wis.
- Browne, F. L. 1935. Painting characteristics of hardwoods. Ind. Eng. Chem. 27(1):42-47.
- Browne, F. L. 1942. Painting hardwoods in farm buildings. For. Prod. Lab. Rep. R1291. USDA For. Serv., Madison, Wis.
- 8. Browne, F. L. 1948. Behavior of house paints on different woods. For. Prod. Lab. Rep. R1053. USDA For. Serv., Madison, Wis.
- 9. Browne, F. L. 1962. Wood properties and paint durability. U.S.D.A. Misc. Publ. 629. USDA For. Serv., Madison, Wis.
- Bufkin, B. C., and G. C. Wildman. 1980. Environmentally acceptable coatings for the wood industry. For. Prod. J. 30(10):37-44.
- Cassens, D. L., and W. C. Feist. 1980. Wood finishing. Discoloration of house paint—causes and cures. North Central Reg. Ext. Publ. No. 134. Coop Ext. Serv., Purdue Univ., West Lafayette, Ind.
- Cassens, D. L., and W. C. Feist. 1980. Wood finishing. Paint failure problems and their cure. North Central Reg. Ext. Publ. No. 133. Coop Ext. Serv., Purdue Univ., West Lafayette, Ind.
- Cassens, D. L., and W. C. Feist. 1980. Wood finishing. Selection and application of exterior finishes for wood. North Central Reg. Ext. Publ. No. 135. Coop. Ext. Serv., Purdue Univ., West Lafayette, Ind.
- Chang, S. -T., D. N. -S. Hon and W. C. Feist. 1982. Photodegradation and photoprotection of wood surfaces. Wood and Fiber 14(2):104-117.
- Cooper, G. A. 1967. Hardwood siding performance. USDA For. Serv. Res. Pap. NC-16. North Central For. Exp. Sta., St. Paul, Minn.
- Davis, E. M. 1962. Machining and related characteristics of United States hardwoods. U.S.D.A. Tech. Bull. 1267. For. Prod. Lab., Madison, Wis.
- Feist, W. C. 1979. Protection of wood surfaces with chromium trioxide. USDA For. Serv. Res. Pap. FPL-339. For. Prod. Lab., Madison, Wis.
- Feist, W. C. 1982. Weathering of wood in structural uses. In: Structural use of wood in adverse environments, R. W. Meyer and R. M. Kellogg, Eds. Van Nostrand Reinhold Co., N.Y.
- Feist, W. C. 1982. Weathering characteristics of finished wood-based panel products. J. Coat. Techn. 54 (686):43-50.

- Feist, W. C., and E. A. Mraz. 1978. Wood finishing: Water repellents and water-repellent preservatives. USDA For. Serv. Res. Note FPL-0124. For. Prod. Lab., Madison, Wis.
- Feist, W. C. and E. A. Mraz. 1978. Protecting millwork with water repellents. For. Prod. J. 28(5):31-35.
- 22. Feist, W. C. and E. A. Mraz. 1978. Comparison of outdoor and accelerated weathering of unprotected softwoods. For. Prod. J. 28(3):38-43.
- 23. Feist, W. C., and E. A. Mraz. 1980. Durability of exterior natural wood finishes in the Pacific Northwest. USDA For. Serv. Res. Pap. FPL-366. For. Prod. Lab., Madison, Wis.
- 24. Feist, W. C. and E. A. Mraz. 1980. Performance of mildewcides in a semitransparent stain wood finish. For. Prod. J. 30(5):43-46.
- 25. Feist, W. C., and R. M. Rowell. 1982. UV degradation and accelerated weathering of chemically modified wood. In: Graft copolymerization of lignocellulosic fibers, D. N. -S. Hon, Ed. ACS Symposium Series No. 187. Washington, D.C.
- Hamburg, H. R., and W. M. Morgans. 1979. Hess' paint film defects: Their causes and cures, 3d ed. Chapman and Hall, London, England.
- 27. Hon, D. N. -S. 1981. Photochemical degradation of lignocellulosic materials. In: Developments in polymer degradation. N. Grassie, Ed. Applied Science Publishers Ltd., Essex, England.
- Hon, D. N. -S. 1981. Weathering of wood in structural use. In: Proceedings of 2nd Int'l. Conf. on Environmental Degradation of Eng. Materials. Virginia Polytechnic Inst., Blacksburg, Va. 519-529,
- 29. Hon, D. N. -S. and W. C. Feist. 1981. Free radicals in wood: The role of water. Wood Science 14(1):41-48.
- 30. Hon, D. N. -S. and G. Ifju. 1978. Measuring penetration of light into wood by detection of photo-induced free radicals. Wood Science 11(2):118-126.
- 31. Hon, D. N. -S., G. Ifju, and W. C. Feist. 1980. Characteristics of free radicals in wood. Wood and Fiber 12(2):121-130.
- Miller, E. R. and H. Derbyshire. 1981. The photodegradation of wood during solar irradiation. Holz als Roh-Werkst. 39(8):341-350.
- Sell, J. 1975. Basic requirements for the surface treatment of exterior wood: A review of pertinent literature. Hozals Roh-Werkst. 33(9): 336-340.
- 34. Sell, J., and U. Leukens. 1971. Investigations of weathered wood surfaces: Part II. Weathering phenomena of unprotected wood species. Holz Roh-Werkst. 29(1):23-31.

- Sell, J., and U. Leukens. 1971. Investigations of weathered wood surfaces: Part III. Open-air weathering with modern impregnation paints. Hozals Roh-Werkst. 29(11):415-424.
- 36. U.S. Forest Products Laboratory. 1974. Wood Handbook: Wood as an Engineering Material. U.S.D.A. Agric, Handb. No. 74, rev., Wash. D.C.
- U.S. Forest Products Laboratory. 1975. Wood siding: Installing, finishing, maintaining. U.S.D.A. Home and Garden Bull. No. 203.
- U.S. Forest Products Laboratory. 1975. Wood finishing: Weathering of wood. USDA For. Serv. Res. Note FPL-0135. For. Prod. Lab., Madison, Wis.
- The Woodenboat—Periodical Monthly. Woodenboat Publ., Inc., P.O. Box 268, Brooksville, Maine 04617.

Discussion

H. M. BARNES: Bill, one of the things that has concerned us in the things we are seeing in exposure in our area is the changes in the design of houses. I was wondering if you would give us your thoughts on that, particularly the designs that trap water in the building, the effect of that entrapment of water on finish and surface durability.

MR. FEIST: If you haven't got a good design, a design that carries water away, you have introduced a severe element. When you get into the area of wet wood we simply tell people that water is painted wood's worst enemy, and also unpainted wood's worst enemy. If you haven't got a decent design practice that lets that wood dry out, that doesn't trap water, you can forget about everything. If you don't use good design to keep water out you are going to have to go to fully preservative treated wood to protect it. There is no way out unless somebody has a marvelous finish that can be brushed on and will last longer than all of the things we have seen. Design and control of water are very important and people like Bill Dost can talk for hours on that. I won't attempt to go further than that because Bill is at the microphone.

W. A. DOST: I would like to extend Mike's question just a little bit with a specific comment about Texture III plywood which requires that the grooves be cut through to the crossband. What legitimately can you expect in terms of any finish on that surface where you have exposed end grain that is difficult or impossible to effectively seal.

MR. FEIST: There is no doubt that the architectural practice of creating grooves leaves severe exposure problems in paneling. If you look at the recent publication of the American Plywood Asso-

ciation, in the Journal of General Coatings Technology, they showed the only real good way to protect products like that was the application of stain blocking latex primers and latex top coats, using acrylic latex top coats specifically. Only with the application of full finished systems with control of troublesome extratives and full protection against these troubles can you really protect against these things. The grooves can he cut down to the adhesives, and cut down to particles. They just open up all sorts of potential problems and you often see failure starting first in these grooves. It goes along with Mike's comment about design practices. In the worst case we have seen, the architect created a plywood panel that was made by cutting out semi-circular goughs in the wood to give it the hand axe hewn effect. What he did was compress all the wood under the curved part and opened up lots of end grain in the other part and the solid color stain that was applied at 32 miles an hour failed in about six months. The

people who lived there didn't realize it was failing until a few years later and then went to court. All sorts of immense problems are created by those design practices and until they totally protect against all that end grain exposure with specific pretreatments or specific primers or the sort of things we heard about this morning, they will continue to create and develop a bad name for the wood industry. Most of our problems don't come from those sort of practices.

MR. PRESTON: Due to the fact that they have to clear the room and set up for the banquet we will have to postpone Ed Setliffs paper until 9:30 in the morning. I would like to thank both Bea and Bill for their presentations. I will now turn the podium back to President Gaskin.

PRESIDENT GASKIN: This concludes Technical Session IV. As time is getting short I will only say I hope to see all of you at the banquet this evening and we will adjourn until 9:30 tomorrow morning.

Feist, William C. Weathering and protection of wood. In: Proceedings, seventy-ninth annual meeting of the American Wood-Preservers' Association; 1983 April 17-20; Kansas City, MO. Stevensville, MD: American Wood-Preservers' Association; 1983; 79: 195-205.