

# **Universities Can and Do Participate in ATP**

Robert Bloksberg-Fireovid robert.b-f@nist.gov 301-975-5457

ATP – <u>The BEST</u> Federal Program for University-Industry Partnerships



National Institute of Standards and Technology • Technology Administration • U.S. Department of Commerce



### Non-Profits and ATP

- ATP has a legislative mandate to . . . "aid industry-led U.S. joint R&D ventures...which may also include universities and independent research organizations"
- Universities have received \$140 million through ATP
  - > 8.5% of total ATP funds (\$1.65B)
  - > \$105 million (75%) thru subcontracts
- 153 Universities have participated in 280 projects
  - > 58% of total (481) active-or-completed projects
  - > 493 incidences

note: dollar amounts are approximate

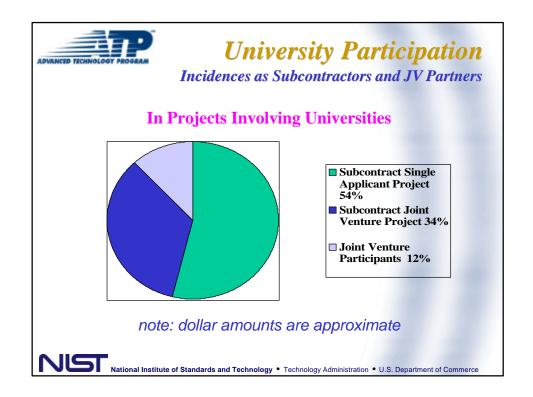




#### How Non-Profits Can Participate in ATP

- Subcontractor
- Joint Venture partner
  - ➤ Joint Venture must be led by at least 2 forprofits
- For-profit startups
  - 'Commitment' may be an issue if key personnel remain employed by non-profit







### IP Rights

under an ATP Award

- Current statute restricts ownership of patent rights to for-profit companies
  - does not apply to non-patentable IP
- Non-profit and awardee are free to negotiate terms re. consideration, MTAs, licensing of background IP, NDAs, copyrights, etc.
  - Cannot grant non-profit with exclusive license to invention
- Government reserves right to paid-up, royalty-free, non-exclusive license for governmental use
  - Not exercised to date



lational Institute of Standards and Technology • Technology Administration • U.S. Department of Commerce



## IP Ownership by Non-Profits

### In the past, NIST, DoC has recommended that Congress amend statute:

"Title to any intellectual property arising from assistance provided under this section shall vest in a company or companies incorporated in the United States or any other person otherwise eligible to participate in an eligible joint venture, as agreed by the parties, receiving funding under any particular award, notwithstanding the requirements of section 202(a) and (b) of title 35, United States Code.





### University Participation Varies with Industry

|                       |                                | Incidents |       |        |       |               |
|-----------------------|--------------------------------|-----------|-------|--------|-------|---------------|
|                       |                                | JV Single |       | Single |       | Total as      |
| Technology            | Projects (active or completed) | U.Sub     | U.JVP | U.Sub  | Total | % of Projects |
| Information           | 92                             | 24        | 11    | 45     | 80    | 87            |
| Biotechnology         | 109                            | 16        | 9     | 72     | 97    | 89            |
| Chemistry & Materials | 114                            | 62        | 5     | 69     | 136   | 119           |
| Electronics           | 99                             | 34        | 20    | 39     | 93    | 96            |
| Manufacturing         | 67                             | 33        | 12    | 42     | 87    | 130           |

note: numbers are approximate



National Institute of Standards and Technology • Technology Administration • U.S. Department of Commerce



### Most Involved Universities

#### **Incidents in Active or Completed Projects**

| Organization                      | As Sub | As JV | <b>Total</b> |
|-----------------------------------|--------|-------|--------------|
| Stanford                          | 14     | 3     | 17           |
| University of Michigan, Ann Arbor | r 15   | 2     | 17           |
| MIT                               | 15     | 1     | 16           |
| Pennsylvania State                | 13     | 1     | 14           |
| Cornell University                | 12     | 1     | 13           |
| University of Minnesota           | 11     | 2     | 13           |
| Carnegie Mellon                   | 9      | 4     | 13           |
| Johns Hopkins                     | 10     | 2     | 12           |
| Univ. of California - Berkeley    | 9      | 1     | 10           |
| North Carolina State              | 9      | 0     | 9            |





### Non-Profit Participation What Non-Profits Get

- Develop new innovations to commercialization
- Expose students and faculty to industrial R&D
  - > leads for future research
  - > future career opportunities for students
  - > consulting opportunities for faculty
- Strengthen ties with industry
  - > future gifts and sponsored R&D
- Local/State economic development

#### ATP Helps Facilitate R&D Partnerships



ational Institute of Standards and Technology • Technology Administration • U.S. Department of Commerce



### Non-Profit Participation What Non-Profits Bring

- World-class R&D capabilities Can help write proposal!
  - > access to eminent researchers
  - > overall research reputation
  - > previous research interactions
- Tremendous expertise in government contracting
  - ➤ e.g.: many small companies lack institutional review boards (IRBs) for projects involving human subjects or IACUCs for animal subjects
- Facilitates post-project equipment transfer
  - > non-profit; many other federal projects
- Supporting facilities, education, etc.
  - > research libraries; state-of-the-art equipment
  - > future employees
  - > stimulate creative thinking; technical training for industry





#### Non-Profit Participation Integration is Critical

- Be an involved member of the team
  - > frequent and open communications
  - push company personnel to learn (demonstrate your value!)
  - ➤ Non-Profit may need to ask for more interaction!
- Continuously work to understand industry's expectations and communicate limitations
  - > student training and graduation
  - > other (teaching, papers, proposals) faculty duties; school calendar
  - > adapt to merge with pace and needs of companies
- Negotiate agreements before work begins
  - > innovations can happen sooner than expected!
- Have a liaison who will earn the respect of both parties
- Focus on the common goals that will deliver the win/win



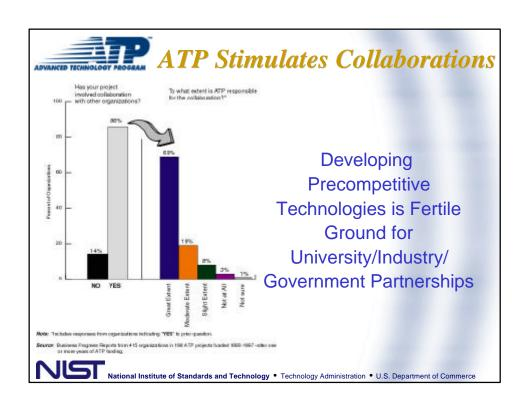
ational Institute of Standards and Technology • Technology Administration • U.S. Department of Commerce

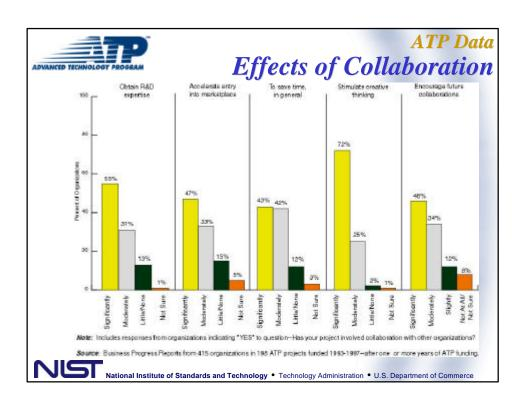


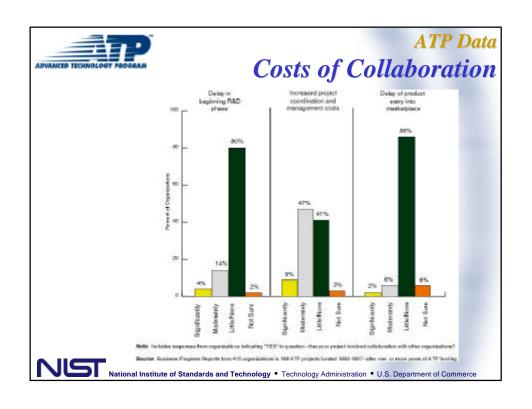
### Alliance Network Website www.atp.nist.gov/alliance

- Special section on non-profit partnerships
- Educate non-profit researchers about collaborative R&D
  - >Savvy partners are more desirable partners
- Resource for prospective, industrial partners
  - **≻**Convince companies to apply
  - ➤ Refer company partners to ATP information, regulations and forms
- Collaboration Bulletin Board
  - **≻Post available technology**











#### Information Re. ATP and **Proposal-Submission**

### **Browse ATP Information**

World Wide Web: www.atp.nist.gov

### Get on the ATP Mailing List

Call toll-free: 800-ATP-FUND

(800-287-3863)

Fax your name and address to: (301) 926-9524

Send an e-mail message to: atp@nist.gov