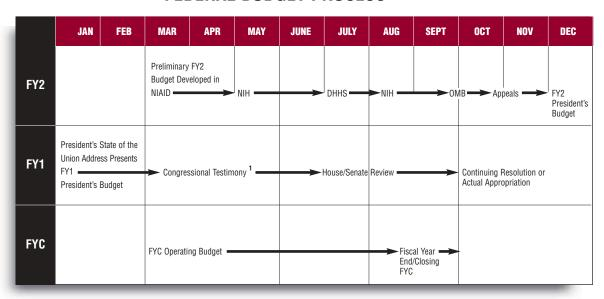
FEDERAL BUDGET PROCESS



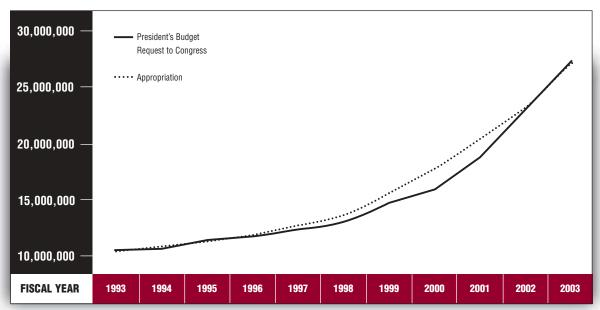
FISCAL YEAR = OCTOBER 1 TO SEPTEMBER 30

FY2 = SECOND FUTURE FISCAL YEAR
FY1 = FIRST FUTURE FISCAL YEAR
FYC = CURRENT FISCAL YEAR

1 NIH Director and NIH IC Directors, including Director, NIAID, provide congressional testimony to the House and Senate Appropriations Subcommittees on Labor, Health and Human Services, and Education.

DOLLARS IN THOUSANDS

NIH APPROPRIATIONS HISTORY: FY 1993-2003

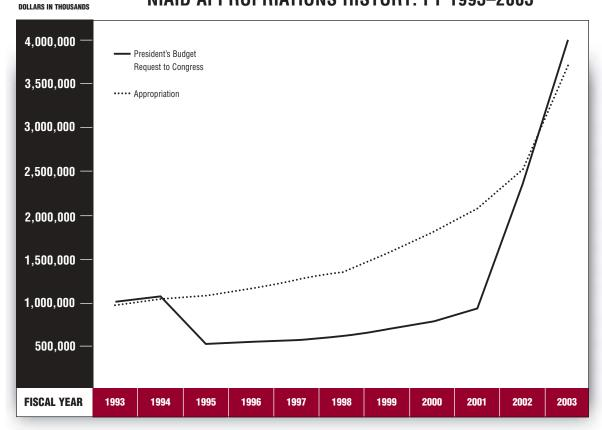


Fiscal Year	President's Budget Request to Congress	House Allowance	Senate Allowance	Appropriation ^a			
(Dollars in Thousands)							
1993 1994 1995 1996 1997 1998 1999 2000 2001 2001 2002 2003	10,579,684,000 10,667,984,000 11,473,000,000 11,773,066,000 12,406,300,000 f 13,078,203,000 k 14,763,313,000 k 15,932,786,000 18,812,735,000 23,041,902,000 27,343,417,000	10,368,551,000 10,936,652,000 11,322,023,000 11,939,001,000 12,747,203,000 13,505,294,000 14,862,023,000 16,936,314,000 20,512,735,000 22,874,971,000 26,481,064,000	10,387,721,000 10,956,389,000 11,333,181,000 11,639,204,000 12,414,580,000 ⁹ 13,692,844,000 15,622,385,000 17,613,470,000 20,512,735,000 23,695,260,000 27,192,926,000	10,326,604,000 b 10,937,653,000 c 11,299,522,000 d 11,927,562,000 e 12,740,843,000 h 13,647,843,000 l 15,612,386,000 l 17,826,571,000 20,361,130,000 23,175,843,000 m 27,066,782,000			

- a Reflects enacted supplements, rescissions, and reappropriations.
- b Reflects enacted administrative reductions of an across-the-board 0.8 percent of \$83,571,000, \$34,857,000 for salaries and expenses, and a consultant services reduction of \$1,342,000. All columns adjusted to include transfer from ADAMHA.
- c Reflects a salaries and expense rescission of \$18,120,000. Excludes \$1,000,000 supplemental in NCRR for earthquake relief.
- d Includes \$1,299,328,000 for NIH research appropriated to the NIH Office of AIDS Research. Reflects enacted reductions of \$7,446,000 for procurement, \$345,000 for rent and \$4,401,000 for bonus pay, and rescission of \$10,000,000 in NCRR for construction and \$12,384,000 in administrative costs.
- Includes \$1,410,925,000 appropriated to the ICDs for HIV research.
 Incorporates the NIH share of the Government-wide administrative cost rescission (\$5,780,000) and the Labor/HHS/Education bonus pay rescission (\$5,659,000).
- f Includes \$1,431,908,000 for HIV research in the NIH Office of AIDS Research.

- g Includes \$1,460,312,000 for HIV research in the NIH Office of AIDS Research.
- h Includes \$1,501,073,000 for HIV research in the NIH Office of AIDS Research. Incorporated the NIH share of the salaries and expenses reduction (\$6,140,000) and the public/legislative affairs reduction (\$220,000).
- i Includes \$1,540,765,000 for HIV research in the NIH Office of AIDS Research.
- j Includes \$1,607,053,000 appropriated to the ICs for HIV research.
- k Reflects a decrease of \$34,530,000 for the budget amendment for bioterrorism. Includes \$1,728,099,000 for HIV research in the NIH Office of AIDS research.
- I Includes \$1,798,424,000 appropriated to the ICs for HIV research.
- m Includes \$2,535,672,000 appropriated to the ICs for HIV research. Reflects NIH share of across-the-board reduction (\$9,273,000) and transfer for \$100M to the Global Fund for HIV/AIDS, malaria, and tuberculosis.

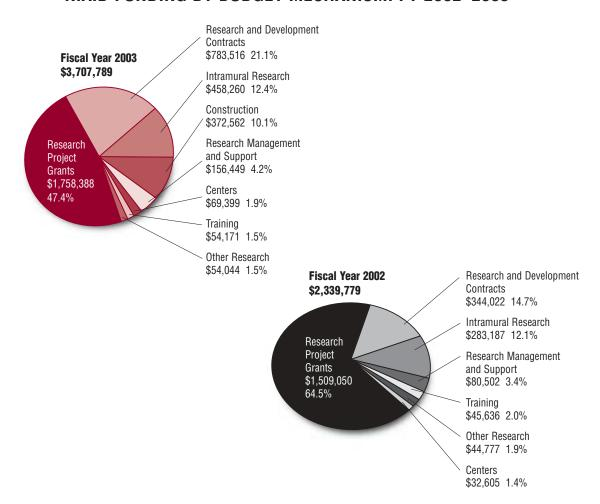
NIAID APPROPRIATIONS HISTORY: FY 1993-2003



Fiscal President's Budget Year Request to Congress		House Allowance	Senate Allowance	Appropriation ^a		
(Dollars in Thousands)						
1993 1994 1995 1996 1997 1998 1999 2000 2001 2002 2003	1,010,845 1,065,583 542,864 d 557,354 d 584,362 d 634,272 d,i 703,723 d,i 789,156 936,166 2,355,325 3,997,369	990,055 1,065,583 1,094,633 1,169,628 1,256,149 1,339,459 1,470,460 1,694,019 2,062,126 k 2,337,204 2,674,213	989,055 1,065,583 1,094,633 1,139,326 1,229,009 1,359,688 1,540,102 1,786,718 2,066,526 2,375,836 3,727,473	979,471 b 1,063,704 c 1,092,507 e 1,171,168 f 1,257,794 g 1,352,119 h 1,569,063 1,797,988 j 2,069,388 2,535,788 3,706,789		

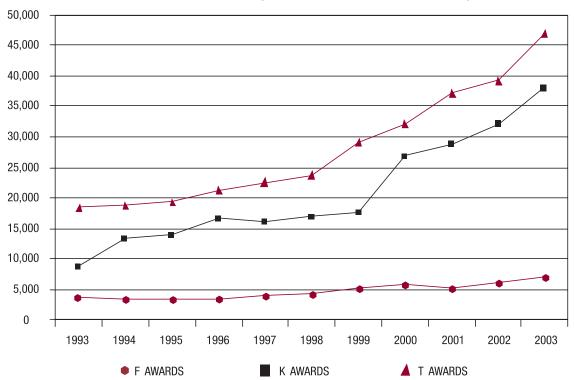
- a Reflects enacted supplements, rescissions, and reappropriations.
- b Excludes an enacted administrative reduction of \$12,334,000.
- c Includes rescission of \$1,879,000.
- d Excludes funds for HIV research activities consolidated in the NIH Office of AIDS Research.
- e Includes a rescission of \$1,293,000 and a transfer of \$458,000.
- f Includes an enacted administrative reduction of \$1,145,000 and a net NIH Director's transfer of \$2,685.
- g Includes a rescission of \$575,000 for administrative expenses and a net positive transfer of \$1,135,000 from the NIH Director's Reserve.
- h Includes rescissions and transfers.
- i Reflects an increase of \$1,683,000 for the budget amendment for biodefense.
- j Includes a rescission amount of \$5,075,000.
- k Represents program level.

NIAID FUNDING BY BUDGET MECHANISM: FY 2002-2003



Budget Mechanism	FY 2003 a	% of Total	FY 2002 ^a	% of Total	% Change
Research Project Grants Noncompeting Competing Subtotal, RPGs	\$1,187,093 491,318 1,758,388	47.4	\$1,103,835 334,818 1,509,050	64.5	-17.1
Centers Other Research Training R&D Contracts Subtotal, Extramural	69,399 54,171 54,044 783,516 2,719,518	1.9 1.5 1.5 21.1	32,605 44,777 45,636 344,022 1,967,090	1.4 1.9 2.0 14.7	+5 -4 -5 +6.4
Intramural Research Research Management and Support Construction	458,260 156,449 372,562	12.4 4.2 10.1	283,187 80,502	12.1 3.4	+.3 +.8
Total	\$3,707,789		\$2,339,779		+58.5

NIAID RESEARCH TRAINING AND CAREER AWARDS^a: FY 1993–2003 (DOLLARS IN THOUSANDS)



^a Includes F, K, and T awards described in the appendices section, NIH Extramural Funding Mechanisms used by NIAID.

	T AWA (INSTITU AWARDS)	TIONAL (CAREER AW.				
Fiscal Year	No. Awards	Dollar Amount	No. Awards	Dollar Amount	No. Awards	Dollar Amount
1993 1994 1995 1996 1997 1998 1999 2000 2001 2002 2003	116 115 118 123 140 152 148 164 923 919	\$18,550 18,894 19,539 21,254 22,478 23,738 29,092 32,035 37,113 39,474 46,936	117 174 176 204 204 211 205 241 245 272 309	\$8,818 13,411 13,884 16,566 16,159 16,908 17,686 26,863 28,885 32,237 38,030	128 125 124 126 150 151 146 161 146 153	\$3,606 3,378 3,386 3,439 4,067 4,350 5,177 5,709 5,266 6,162 7,108