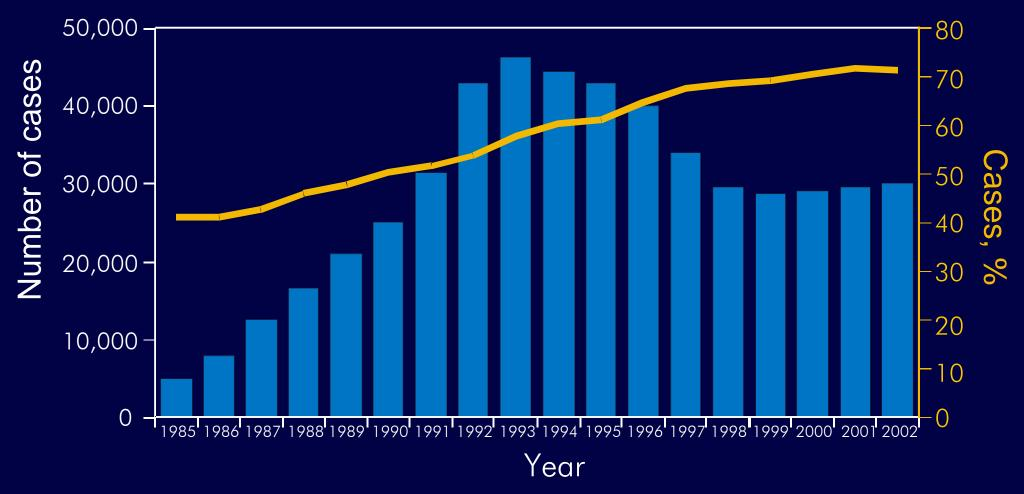
AIDS Cases in Racial/Ethnic Minorities* by Year, 1985–2002, United States



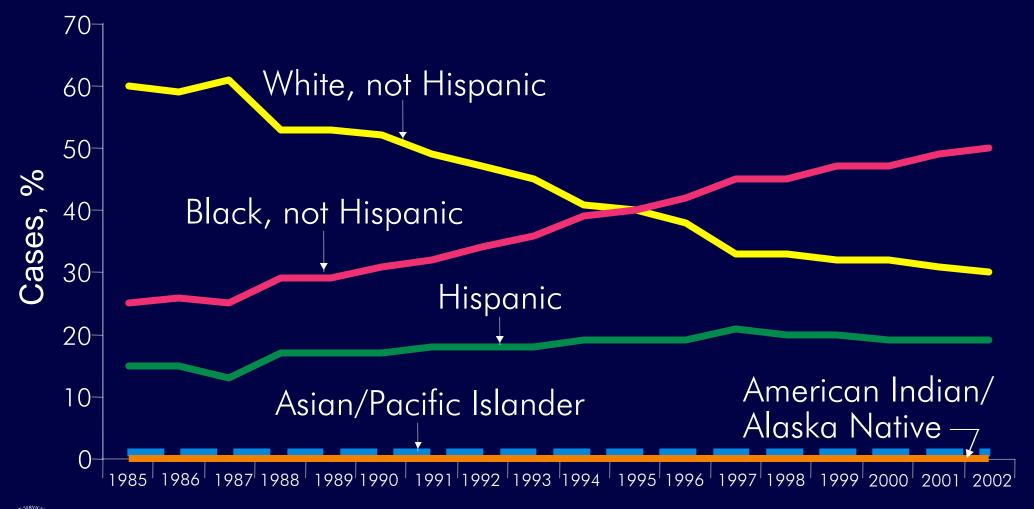








Proportion of AIDS Cases, by Race/Ethnicity and Year of Diagnosis, 1985–2002—United States







AIDS in Blacks

Of the 859,000 AIDS cases reported to CDC through 2002, blacks accounted for

```
39% of total
59% of women
57% of heterosexuals
59% of children
```

Of AIDS cases reported in 2002, 49% were among black adults and adolescents.





AIDS in Hispanics

Of the 859,000 AIDS cases reported to CDC through 2002, Hispanics accounted for

```
18% of total
19% of women
22% of heterosexuals
23% of children
```

Of AIDS cases reported in 2002, 19% were among Hispanic adults and adolescents.





AIDS Cases among Adults and Adolescents, by Exposure Category and Race/Ethnicity, Cumulative through 2002 United States

	White not Hispanic		Black not Hispanic		Hispanic	
Exposure category	Number	%	Number	%	Number	%
Male-to-male sexual contact	251,275	69	103,003	30	60,300	37
Injection drug use (IDU)	47,760	13	130,085	38	60,831	38
Male-to-male sexual contact and IDU	29,041	8	20,418	6	9,555	6
Heterosexual contact	24,436	7	80,971	24	28,630	18
Other/not identified*	10,341	3	7,539	2	2,513	2
Total	362,852		342,015		161,829	





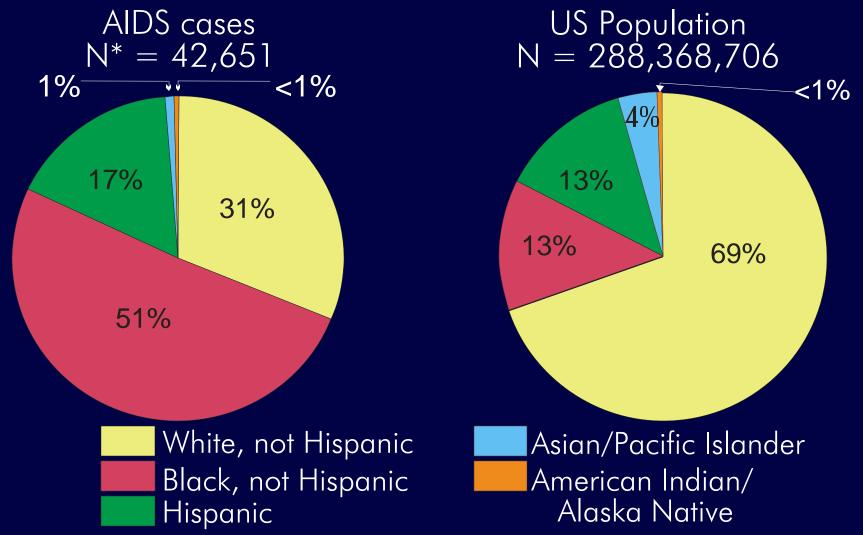
AIDS Cases among Adults and Adolescents, by Exposure Category and Race/Ethnicity, Cumulative through 2002 United States

	Asian/Pad Islande		American Indian/ Alaska Native	
Exposure category	Number	%	Number	%
Male-to-male sexual contact	4,444	65	1,338	47
Injection drug use (IDU)	725	11	649	23
Male-to-male sexual contact and IDU	266	4	404	14
Heterosexual contact	1,055	15	375	13
Other/not identified*	<u>374</u>	5	77	3
Total	6,864		2,844	





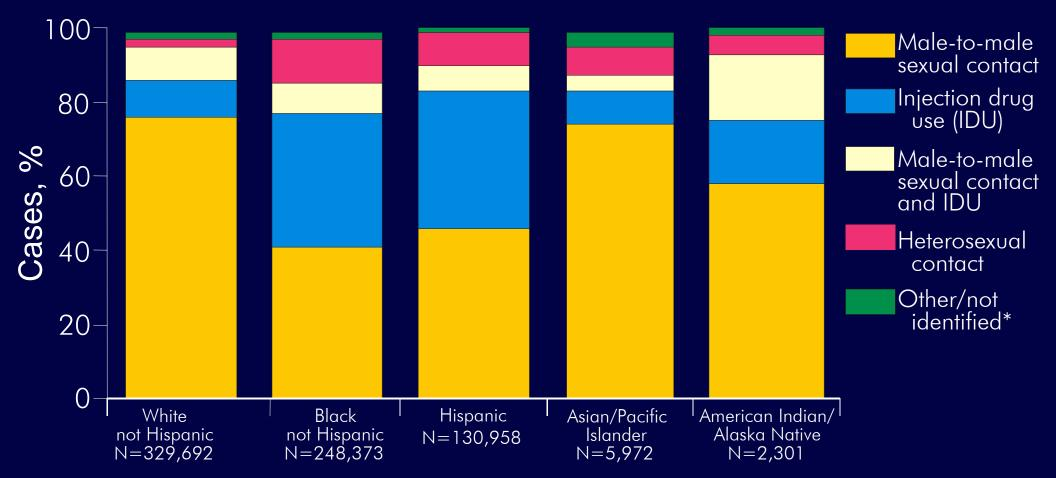
Proportion of AIDS Cases and Population, by Race/Ethnicity 2002—United States







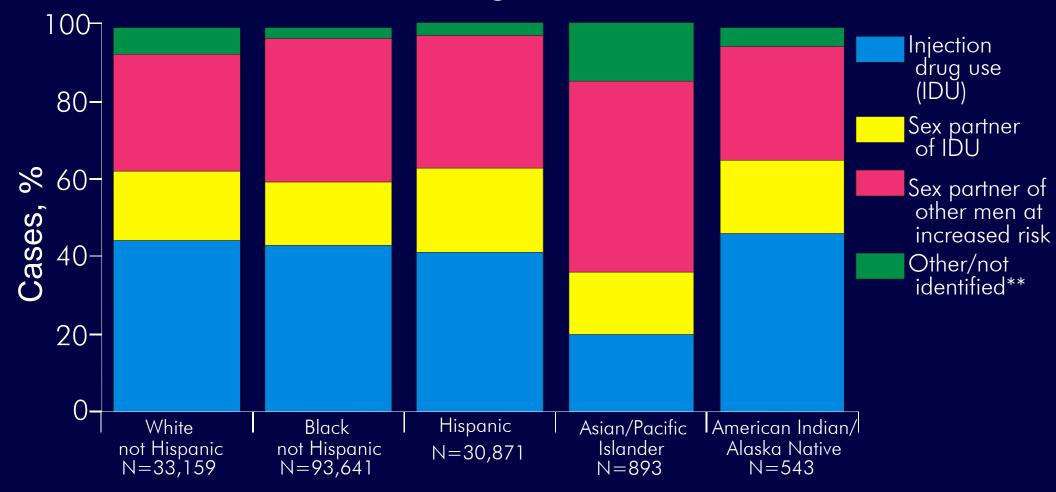
Percent Distribution of AIDS Cases in Male Adults and Adolescents, by Exposure Category and Race/Ethnicity Cumulative through 2002, United States







Percent Distribution of AIDS Cases in Female Adults and Adolescents, by Exposure Category and Race/Ethnicity Cumulative through 2002, United States





Note. Data adjusted for reporting delays and estimated proportional redistribution of cases initially reported without risk.

^{*} Includes sex with a bisexual male, a person with hemophilia, an HIV-infected transfusion recipient, or an HIV-infected person whose risk is not specified.





AIDS Cases in Adults and Adolescents, by Sex and Race/Ethnicity, Reported in 2002, United States

