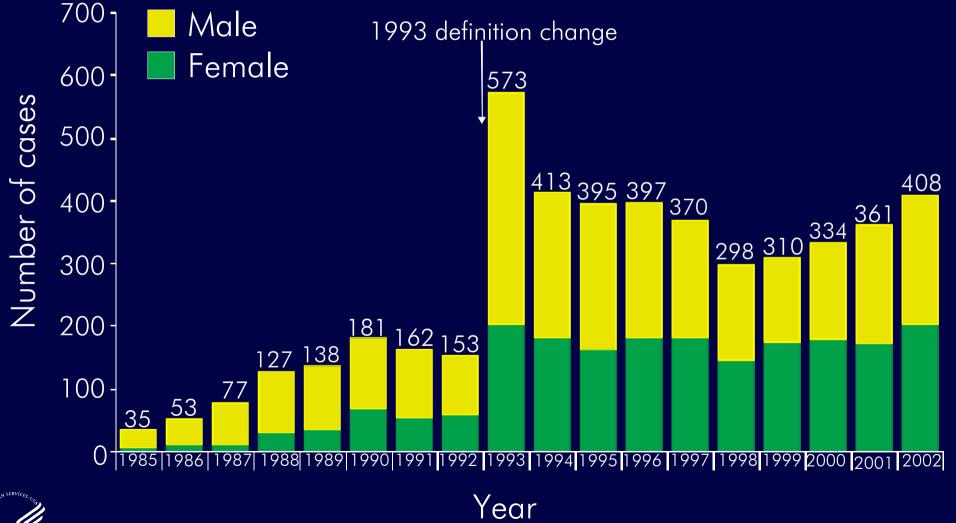
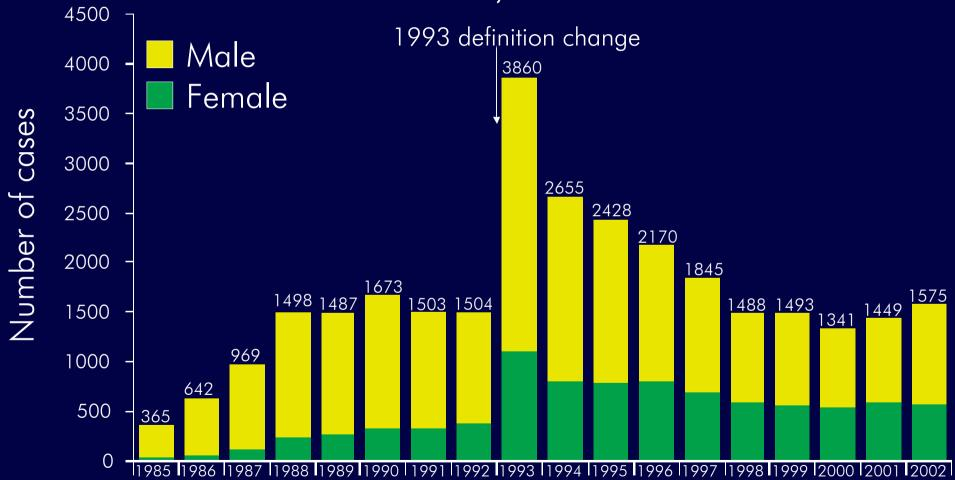
#### AIDS in 13- to 19 -Year-Olds, by Sex and Year of Report, through 2002, United States N=4,785







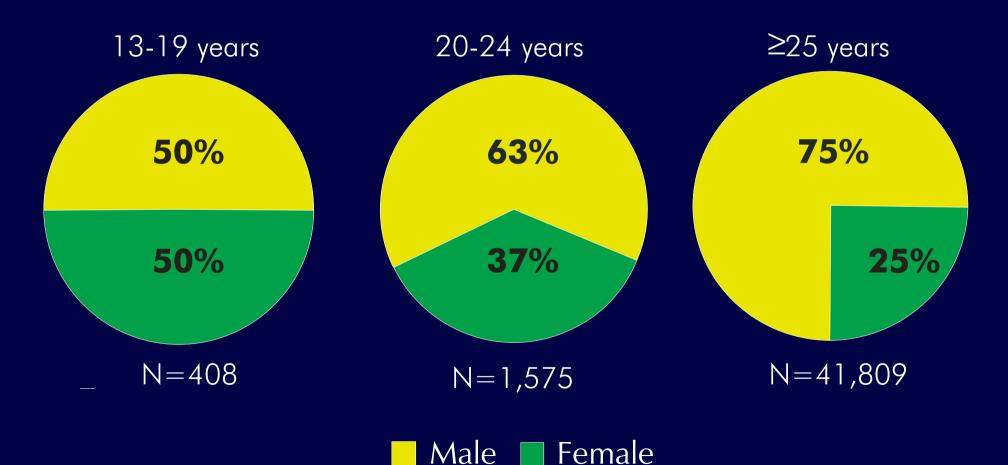
### AIDS in 20- to 24 -Year-Olds, by Sex and Year of Report, through 2002, United States N=29,945







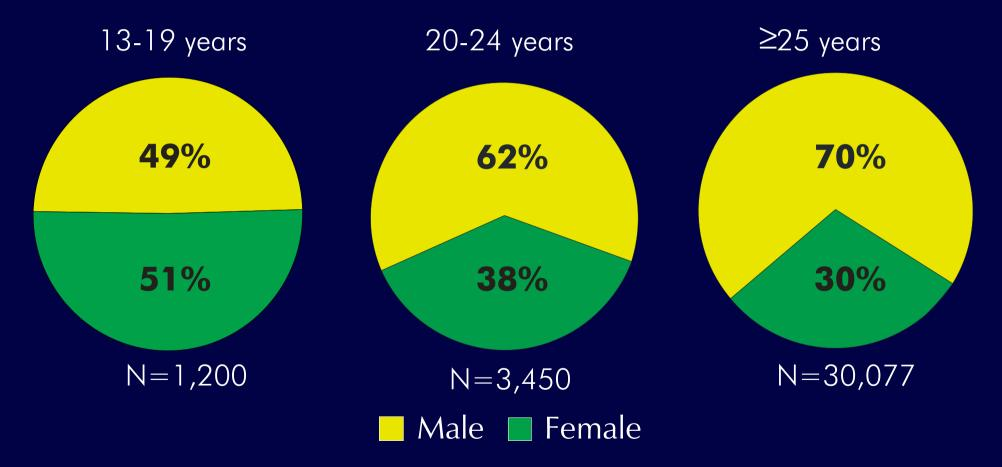
#### Proportion of AIDS Cases among Adults and Adolescents, by Sex and Age Group, Reported in 2002—United States







# Proportion of Cases of HIV Infection\* (not AIDS) among Adults and Adolescents, by Sex and Age Group Reported in 2002, United States







# Estimated AIDS Cases among Male Adolescents and Young Adults by Exposure Category, Diagnosed through 2002, United States

Exposure category		years %	20-24 years N %	
Male-to-male sexual contact	1,202	41	14,112	64
Injection drug use (IDU)	280	10	2,957	14
Male-to-male sexual contact and			_,	
IDU	164	6	2,338	11
Hemophilia	773	27	704	3
Heterosexual contact	222	8	1,535	7
Transfusion recipient	110	4	130	<1
Other/not identified*	163	6	107	<1
Total	2,914	100	21,883	100



Note. Data adjusted for reporting delays and estimated proportional redistribution of cases initially reported without risk.



<sup>\*</sup> Includes blood transfusion, perinatal, and risk not reported or not identified.

### Estimated AIDS Cases among Female Adolescents and Young Adults by Exposure Category, Diagnosed through 2002, United States

	13-19 years	20-24 years	
Exposure Category	N	N %	
Injection drug use	412 19	2,679 29	
Heterosexual contact	1,443 66	6,358 68	
Other/not Identified*	339 15	271 3	
Total	2,194 100	9,308 100	

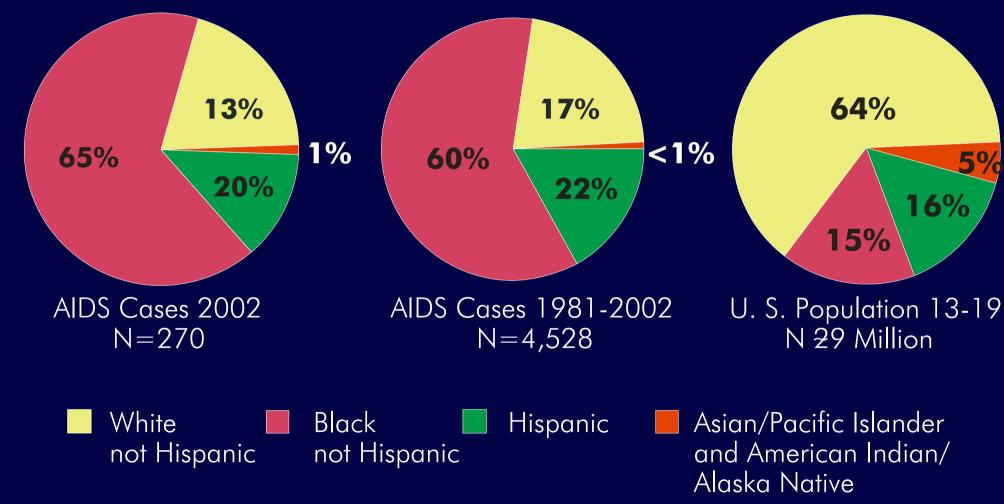
Note. Data adjusted for reporting delays and estimated proportional redistribution of cases initially reported without risk.

<sup>\*</sup> Includes blood transfusion, perinatal, and risk not reported or not identified.





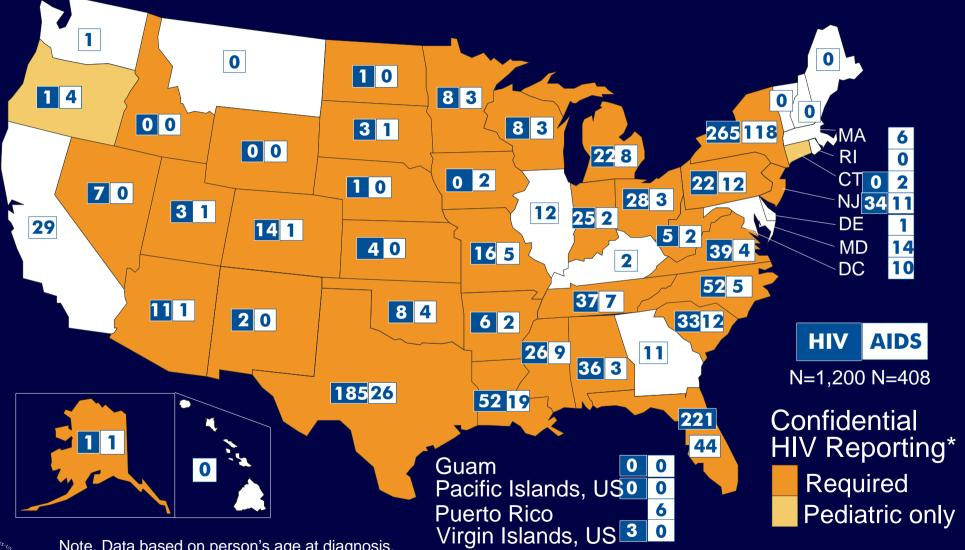
#### Proportion of AIDS Cases Reported among 13- to 19- Year-olds, by Race/Ethnicity, United States







#### HIV Infection\* (not AIDS) and AIDS in 13-19 Years Olds, Reported in 2002



Note. Data based on person's age at diagnosis.



<sup>\*</sup> For areas with confidential name-based HIV infection surveillance. Includes 16 persons who were residents of areas without HIV infection surveillance but who were reported by areas with HIV infection surveillance and 5 persons with an unknown state of residence.

#### Adolescents 13-19 Years of Age Living with HIV Infection (not AIDS)\* or with AIDS, Reported through 2002



<sup>\*</sup> For areas with confidential name-based HIV infection surveillance. Includes 17 residents of areas without HIV infection surveillance but who were reported by areas with HIV infection surveillance.





<sup>\*\*</sup>Totals include cases missing state of residence data. Data based on age as of December 31, 2002.