

## Infectious Etiologies of Chronic Diseases DEFINITION

- Sudden insult leaves permanent deficits (e.g., Polio)
- Outcome of infection predisposes to chronic sequelae (e.g., lung disease after pre-term birth)
- Microbe causes chronic illness and disability through progressive pathology

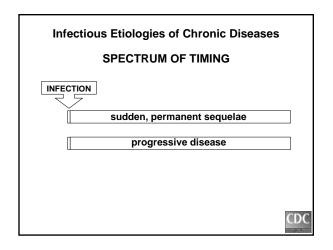


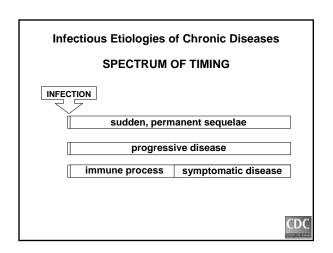
#### Infectious Etiologies of Chronic Diseases

**EXAMPLE CAUSAL** Schistosoma Sp. Sociations Bladder cancer 1958 1964 Epstein-Barr virus Burkitt's lymphoma 1975 Hepatitis B virus Hepatocellular carcinoma 1984 Helicobacter pylori Duodenal & gastric ulcers 1987 Human papillomavirus Cervical cancer Hepatitis C virus 1989 Chronic liver disease 1989 Hepatocellular carcinoma 1990 Mixed cryoglobulinemia Kaposi sarcoma 1991 KSHV/ human herpesvirus 8 1992 Tropheryma whippelii Whipple's disease

Infectious Etiologie	es of Chronic Diseases	] _		
SPECTRUM		<u> </u>		
➢ Syndromes & Organ systems		_   		
	CDC			
		_		
Infectious Etiologie	es of Chronic Diseases	7		
Infectious Etiologies of Chronic Diseases		-		
SPECTRUM		_		
≻ Syndromes & Organ systems		_		
➤ Pathogens	bacteria parasites	_		
	prions viruses	_		
		_		
	CDC			
		_		
Infantions Etials at	on of Ohnomia Diagona	7		
Infectious Etiologies of Chronic Diseases		_		
SPECTRUM		_		
≻ Syndromes & Organ systems		_		
➤ Pathogens	bacteria parasites			
	prions viruses			
> Triggers & outcomes	1 microbe ☑ >1 syndrome >1 microbe ☑ 1 outcome	-		
	CDC	-		

# Infectious Etiologies of Chronic Diseases SPECTRUM OF TIMING INFECTION sudden, permanent sequelae





## Infectious Etiologies of Chronic Diseases SPECTRUM OF TIMING INFECTION sudden, permanent sequelae progressive disease immune process symptomatic disease persistent infection symptomatic disease

#### Infectious Etiologies of Chronic Diseases

#### **SPECTRUM of PROOF**

- > Proven causality
- > Strong evidence
- > Speculation



#### Infectious Etiologies of Chronic Diseases

#### Examples: WELL-RECOGNIZED ASSOCIATIONS

"Classics"

Polio Polio virus

Trachoma Chlamydia trachomatis
Chagas cardiomyopathy Trypanosoma cruzi

Chronic Infection or Disease Process

CERVICAI CANCER

CLD, Liver cancer
Lyme arthritis
Peptic ulcer disease
Whipple's disease
Bladder cancer

Human papillomavirus
Hepatitis B and C viruses
Borrelia burgdorferi
Helicobacter pylori
Tropheryma whippelii
Schistosoma haematobium



#### Infectious Etiologies of Chronic Diseases Examples: ESTABLISHED or STRONG ASSOCIATIONS Sequelae of Acute Event or Intra-partum Infection Hearing loss Cytomegalovirus (CMV) Chronic Infection or Disease Process Cryoglobulinemia Hepatitis C virus Gastric cancer Helicobacter pylori Neuroborreliosis Borrelia burgdorferi Enteric bacteria, Reactive arthritis Chlamydia trachomatis Uveitis, Retinitis Borrelia burgdorferi Toxoplasma gondii Vasculitis HBV, HCV Infectious Etiologies of Chronic Diseases Examples: POTENTIAL to SPECULATIVE ASSOCIATIONS Sequelae of Acute Event or Intra-partum Infection Atherothrombosis Chlamydia pneumoniae, CMV Pre-term birth sequelae Ureaplasma urealyticum (neurologic, pulmonary) Chronic Infection or Disease Process Atherosclerosis Chlamydia pneumoniae Diabetes mellitus Enteroviruses/Coxsackie B virus Inflammatory bowel Mycobacterium avium subspp. paratuberculosis, Yersinia, disease luminal bacteria Obsessive-compulsive Group A Streptococcus disorders (PANDAS) Epstein-Barr virus/Viruses Lupus Infectious Etiologies of Chronic Diseases CAUSAL Helicobacter pylori in Peptic Ulcer Disease Analytic Tool Strength Of Association Tissue (ulcer) - histology Human challenge Culture + + PCR - strain identification Virulence factors - Ab, PCR Treatment trials Urea breath test + + (+) Serology, stool antigen detection

Animal models

#### **Infectious Etiologies of Chronic Diseases** CAUSAL Hepatitis B virus in CLD, Liver Cancer Analytic Tool Strength Of Association Epidemiology and time-space + + + Serology – HBsAg (HBeAg, anti-HBc) + + + + Serum viral assays + + (+) Tissue - PCR, IHC + + + + Vaccine & other prevention Treatment trials + + + Animal model CDC Infectious Etiologies of Chronic Diseases CAUSALITY NOT PROVEN Chlamydia pneumoniae in Atherosclerotic CVD Analytic Tool Strength Of Association Serology + + PCR on PBMC + Tissue (atheroma) - IHC, ICC + + (+) Tissue (atheroma) – PCR + + (+) Culture Animal models Treatment trials CDC Infectious Etiologies of Chronic Diseases **INFECTIOUS CHRONIC** DISEASE DISEASE

## Infectious Etiologies of Chronic Diseases PREVENTION OPPORTUNITY

90 million with Chronic Illness and Disability In the U.S.



## Infectious Etiologies of Chronic Diseases PREVENTION OPPORTUNITY

90 million with Chronic Illness and Disability

suppose

10%

attributable to Infectious Diseases



## Infectious Etiologies of Chronic Diseases PREVENTION OPPORTUNITY

90 million with Chronic Illness and Disability

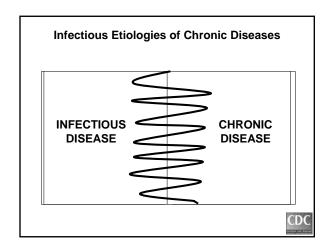
suppose

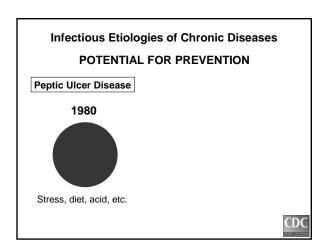
10%

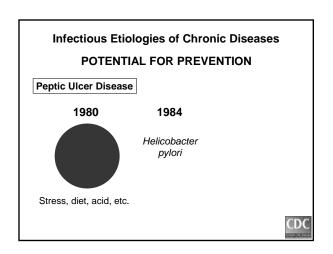
attributable to Infectious Diseases


Impact 9 million people in U.S.

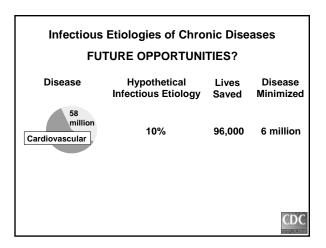


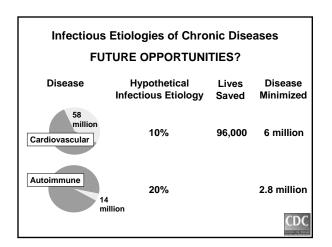












#### Infectious Etiologies of Chronic Diseases HURDLES AND CHALLENGES

- > Recognize associations early
- > Detect causal agents
- > Identify populations at risk for
  - Infection
  - · Chronic outcome
- > Determine pathogen-specific attributable fraction
- > Assess long-term impact
  - Disability prevalence
  - Microbe eradication, antimicrobial resistance



## Infectious Etiologies of Chronic Diseases TECHNICAL CHALLENGES

- Ubiquitous agents
- ➤ "New" and "old" microbes new sites
- ➤ Multiple agents ONE outcome
- > ONE microbe multiple outcomes
- ➤ Multifactorial disease



## Infectious Etiologies of Chronic Diseases MORE TECHNICAL CHALLENGES

- > Exposure-disease interval (agent may have cleared)
- ➤ Technology
  - Culture methods (improved)
  - Sensitive and specific detection tools
  - · Validated assays
  - Distinguishing active, latent & past infection



## Infectious Etiologies of Chronic Diseases EVALUATION CHALLENGES IN THE U.S.

- > Heterogeneity of U.S. population
  - · Geographic diversity
  - · Racial/ethnic diversity
- ➤ Migration
- > Changing epidemiology
- > Diverse environmental exposures



#### Infectious Etiologies of Chronic Diseases PROGRESS REQUIREMENTS

- > Uniform case definitions
- > Networks of populations and laboratories
- > Prospective collection and storage
  - Appropriate specimens & appropriate collection
- > Careful interpretation of data
  - Molecular detection ≠ causality
  - Common exposures 
     P high prevalence in all
  - IgG serology = a past exposure



## Infectious Etiologies of Chronic Diseases LABORATORY PROGRESS REQUIREMENTS

- > Standardized, reproducible diagnostic tools
- Specific and sensitive assays, validated in tissues under study
- > Validation against "gold standard"
- Assays that differentiate between past and current infection
- ➤ High throughput assays?



			_	
	Infectious Etiologies	of Chronic Diseases		
	П			
INFECTIOUS DISEASE	CHRONIC DISEASE			
		CDO		
	Infectious Etiologies	of Chronic Diseases		
	PREVENTION OPPORTUNITY			
P	Potential among 90 million with Chronic Diseases?			
	INFECTIOUS DISEASE	PREVENTION Evidence		
	AVOIDABLE FRACTION of	Diagnostic tools Exposure		
	CHRONIC DISEASE	Antimicrobial therapy Vaccines		
		CDC	C	