Report No. 29551-AF

Afghanistan State Building, Sustaining Growth, and Reducing Poverty

A Country Economic Report

September 9, 2004

Poverty Reduction and Economic Management Sector Unit South Asia Region



Document of the World Bank

CURRENCY EQUIVALENT

Currency Unit = Afghani US \$1 = 49 AFN (2004 Average)

GOVERNMENT FISCAL YEAR

March 21 - March 20

2001/02 = 1380

2002/03 = 1381

2003/04 = 1382

2004/05 = 1383

ACRONYMS AND ABBREVIATIONS

ACD	Afghan Customs Department	MDG	Millennium Development Goals
ADB	Asian Development Bank	MIWRE	Ministry of Irrigation, Water Resources and Environment
AFMIS	Afghan Financial Management Information System	MoC	Ministry of Commerce
AIHRC	Afghan Independent Human Rights Commission	MoF	Ministry of Finance
AISA	Afghanistan Investment Support Agency	MRRD	Ministry of Rural Rehabilitation and Development
AMF	Afghanistan Militia Forces	MSTQ	Metrology, Standards, Testing and Quality
ANBP	Afghanistan New Beginnings Program	NATO	North Atlantic Treaty Organisation
AREU	Afghanistan Research and Evaluation Unit	NDB	National Development Budget
ARTF	Afghan Reconstruction Trust Fund	NDCS	National Drugs Control Strategy
ASP	Afghanistan Stabilisation Program	NDF	National Development Framework
BCM	Billion Cubic Meters	NEEP	National Emergency Employment Program
BPHS	Basic Package of Health Services	NSC	National Security Council
CAO	Control and Audit Office	NSP	National Solidarity Program
CND	Counter-Narcotics Directorate	O&M	Operation and Maintenance
CSO	Central Statistics Office	PAREM	Public Administration and Economic Management
DAB	Da Afghanistan Bank	PIP	Public Investment Program
DDR	Disarmament, Demobilization, and Reintegration	PMU	Program Management Unit
EC	European Commission	PPA	Performance-based Partnership Agreement
EU	European Union	PPP	Purchasing Power Parity
GDP	Gross Domestic Product	PRR	Priority Reform and Restructuring
HIPC	Highly Indebted Poor Countries	PRT	Provincial Reconstruction Team
IARCSC	Independent Administrative Reform and Civil	PSP	Provincial Stabilisation Plan
	Service Commission		
ICD	Inland Clearance Depot	SSR	Security Sector Reform
IDA	International Development Assistance	UNAMA	United Nations Assistance Mission to Afghanistan
IDP	Internally Displaced Person	UNDP	United Nations Development Program
IMF	International Monetary Fund	UNICEF	United Nations Children's Fund
IRC	International Rescue Committee	UNIFEM	United Nations Development Fund for Women
ISAF	International Security Assistance Force	UNODC	United Nations Office on Drugs and Crime
LOTFA	Law and Order Trust Fund	WSS	Water Supply and Sanitation
MAAH	Ministry of Agriculture and Animal Husbandry	WUG	Water User Group
MAPA	Mine Action Plan for Afghanistan		•
	•		

Vice President:	Praful Patel, SARVP
Country Director:	Alastair McKechnie, SAC01
Sector Director:	Sadiq Ahmed, SASPR
Sector Manager:	Ijaz Nabi, SASPR
Team Leader:	William Byrd, SASPR
Team Leader.	william bylu, SASI K

ABSTRACT

Afghanistan has come a long way since emerging from major conflict in late 2001. Important political milestones mandated by the Bonn Agreement (two Loya Jirgas, a new Constitution) have been achieved. The economy has recovered strongly, growing by nearly 50% cumulatively in the last two years (not including drugs), with double-digit economic growth expected to continue in 2004. Some three million internally and externally displaced Afghans have returned to their country/home. More than four million children, a third of them girls, are in school, and immunization campaigns have achieved considerable success. The Government has supported good economic performance by following prudent macroeconomic policies; it has begun to build capacity and has developed the nationally-led budget process and made the budget into its central instrument of reform; and it has made extraordinary efforts to develop key national programs (for example employment and community development programs) and to revive social services like education and health.

Nevertheless Afghanistan remains one of the poorest countries in the world in terms of both per-capita incomes and social indicators, with large gender gaps. The difficult challenge of poverty reduction is made even more difficult by continuing insecurity, weak rule of law, and narcotics. Worsening security in many parts of the country threatens to derail reconstruction, undermine state-building efforts, delay parliamentary elections and adversely affect other aspects of political normalization, reduce private sector activity, and keep it in the informal/illicit economy. The burgeoning growth and spread of opium production during the last two years (now accounting for about a third of the Afghan economy and three-quarters of global illicit opium production) has fueled insecurity and funded anti-government interests including terrorist networks. Drugs, insecurity, "capture" of large parts of the country by regional powerbrokers, and the weak capacity of the state (including difficulties in centralizing revenue) all contribute to a self-reinforcing "vicious circle" that would keep Afghanistan insecure, fragmented politically, weakly governed, poor, dominated by the informal/illicit economy, and a hostage to the drug industry.

Afghanistan, with robust support from the international community, has to break out of this vicious circle – and move toward a "virtuous circle" whereby improving security, state capacity building, revenue mobilization, formal private sector development, and sensible, coordinated actions against drugs all reinforce each other and put Afghanistan on a path of sustained economic growth and poverty reduction. This will require simultaneous progress on several key fronts; actions in any one area alone will not be effective given the strong interests working to maintain the current status quo. On the other hand limited resources and capacity dictate that the Government prioritize core reforms that will enhance governance, focusing on the implementation of ongoing tasks rather than going for a large number of new initiatives. As the report discusses in detail, the essential elements for a breakthrough in the next 1-2 years include:

Enhancing security and rule of law – through vigorous security sector reform and capacity building (especially the Afghan National Army, police force, and justice system), combined with external security assistance including outside of Kabul.

State building through increasing capacity and intensifying public administration reforms, with a focus on enhancing center-periphery relations (with provincial and district administrations), revenue mobilization, and service delivery (national programs, social services, basic infrastructure).

Further political normalization, focused on making key institutions (cabinet, legislative bodies, judiciary) work effectively, with neutralization of warlords and other illegitimate powerbrokers.

Maintaining economic growth with macroeconomic stability, and pro-actively pursuing private sector development through a good enabling environment, support services, and capacity building within the private sector.

Meaningful, coordinated actions against drugs, consistent with the overall state-building, security, and development strategy.

Enhancing the effectiveness and efficiency of international assistance, focusing on the attainment of core reforms and enhancing donor alignment with the national budget.

This is a daunting agenda, which will require strong commitment, actions, and persistence on the part of the Government. In each area listed above sustained, coordinated assistance from the international community will be required. Moreover, the international community can support Afghanistan's state-building and reconstruction agenda by (i) maximizing assistance that goes through government budget channels and moving toward programmatic support; (ii) maximizing use of coordinated Government-led Technical Assistance mechanisms, and coordinating pay policy with the Government; (iii) stopping payments and other support to non-legitimate regional authorities; and (iv) standing ready to respond to macroeconomic shocks (e.g. drought) by accelerating and adjusting assistance as needed.

ACKNOWLEDGEMENTS

This report was prepared by a team led by William Byrd (SASPR) and including Deepak Ahluwalia (SASRD), Christine Allison (SASHD), David Atkin (Consultant), Philippe Auffret (SASPR), Anne Evans (Consultant), Stephane Guimbert (SASPR), Syed Mahmood (SASFP), Nick Manning (SASPR), Peter Middlebrook (SASPR), Asta Olesen (SASES), Arlene Reyes (SASPR), Shalini Saksena (Consultant), and Renos Vakis (HDNSP).

Valuable comments and advice were received from the Peer Reviewers for this task, Barnett Rubin (External Peer Reviewer) and Ian Bannon (SDV). The report benefited from guidance provided by Ijaz Nabi (Sector Manager, SASPR), and from comments by participants at the review meeting on the concept note, held on January 20, 2004, and at the review meeting on the draft report, held on June 24, 2004. The report was prepared under the overall supervision of Sadiq Ahmed (Sector Director, SASPR) and Alastair McKechnie (Country Director, SAC01).

The report benefited greatly from very useful dialogue at an informal seminar with Afghan Government leaders, held in Kabul on May 27, 2004, at which some of the main themes emerging from the task were presented and discussed, and from numerous individual meetings on specific topics with Government officials, whose insights and support are gratefully acknowledged. The draft report was shared and discussed with the Government, including at a high-level meeting on August 21, 2004; with donor and UN representatives; with NGO representatives; and with professors and students of Kabul University. Comments received at these meetings were taken into account in finalizing the report. More generally, the report takes as a foundation the vision for Afghanistan set forth in the Government's National Development Framework (April 2002), articulated into a detailed program of investments, policies, and reforms in the more recent Government document Securing Afghanistan's Future: Accomplishments and the Strategic Path Forward (March 2004).

TABLE OF CONTENTS

Executive Summary	ix
1. The Afghan Economy	1
A. Recent Economic Performance B. Structure of the Economy C. Economic Prospects	5
2. Poverty in Afghanistan: A Preliminary Analysis	11
A. Historical Background and Social Indicators B. Rural Poverty Profile C. Determinants of Rural Poverty	13
3. Toward Sustained Growth and Poverty Reduction	20
A. Growth and Poverty Reduction Strategy	20 27
4. Building an Effective, Accountable Afghan State	31
A. The State-Building Agenda B. Work in Progress C. Some Key Tasks Ahead D. The Way Forward	37 42
5. Encouraging and Supporting Private Sector Development	50
A. The Afghan Private Sector, Its Potential, and Constraints B. Constraints to Private Sector Development	55
6. Agricultural Development Priorities And Prospects	67
A. Overview and Policy Framework B. Priority Areas for Reform C. Prospects for Afghan Agriculture	71
7. Understanding And Responding To The Drug Economy	81
A. The Opium Economy in Afghanistan B. Lessons from Experience in Fighting Drugs C. Government's National Drug Control Strategy D. Options and Trade-Offs in Strategy Implementation	87 90
8. Delivering Basic Social Services With Gender Equity	
A. Background B. Conceptual Framework C. Improving Basic Social Service Delivery in Key Sectors	99
9. Assisting the Poor and Vulnerable	109
A. Poverty, Vulnerability, and Coping Mechanisms B. Government Strategy and Programs C. Toward a Broad-based, Effective, Sustainable Social Protection	
10. Priorities for Action, Challenges, Prospects, and Risks	

Statistical Appendix	123
References	137
Мар	
TABLES	
Table 1.1 Macroeconomic Indicators	4
Table 2.1: Social Indicators 2003	
Table 3.1: National Priority Programs	21
Table 3.2: Structural Reforms	
Table 3.3: Prices, Wages and Exchange Rates	30
Table 4.1: General Pay Levels (Afs/month)	38
Table 4.2: Examples of Accountability Mechanisms in Proposed Laws	39
Table 4.3: 1382 Budget Execution	41
Table 4.4: Domestic Revenues	
Table 4.5: Revenues (% GDP)	
Table 4.6: Economic Activities and Probable Associations with Corruption	
Table 4.7: Priorities for Reducing Administrative Corruption	48
Table 4.8 Options for Enhancing Capacities within Government	
Table 5.1: The Enterprise Spectrum	
Table 5.2: Infrastructure in Afghanistan and Selected Other Countries	61
Table 5.3: Priority Areas for Support to the Private Sector	
Table 6.1: Agricultural Growth Rates (% per annum)	
Table 6.2: Livestock Population Per Family	
Table 6.3: Regional Composition of Surface Water Resources and Irrigated Area	72
Table 6.4: Estimated Irrigation Potential in Afghanistan	
Table 6.5: Estimated Rates of Return to Investment in Agricultural Research	
Table 7.1: Estimated Opium Cultivation, Production, and Incomes 1995-2003	
Table 8.1: Public Service and Social Indicators	
Table 8.2: Rural Households' Access to Basic Services	
Table 8.3: Institutions and Accountability in Selected Services in Afghanistan	
Table 9.1: Essential Characteristics of Three Groups of Rural Households	
Table 9.2: LSP Significant Achievements in 1382 (FY 2003/04)	113
FIGURES	
Figure 1.1: Afghanistan's Level of Development in International Perspective (1975-2002)	2
Figure 1.2: The Informal Economy in Different Sectors	
Figure 1.3: The Informal Equilibrium	
Figure 1.4: Cereal Yields	
Figure 2.1: Selected Correlates of Rural Poverty (by quintiles)	
Figure 3.1: The Formal Equilibrium.	23
Figure 4.1: Afghanistan's Administrative Structure	33
Figure 4.2: De Jure and De Facto Centralization	
Figure 5.1: Results of Problem Taking Exercise	
Figure 5.2: When and How to Levy User Fees	62
Figure 6.1: Regional Distribution of Arable Land, 2003	
Figure 6.2: Cropwise Distribution of Area Cultivated, 2002	
Figure 7.1: Opium Cultivation and Production Trends, 1990-2003	
Figure 7.2: Opium Farm-gate Prices 1994-2003	
Figure 7.3: A Vicious Circle	
Figure 7.4: Strategic Framework for Breaking the Vicious Circle	
Figure 8.1: Accountability Relationships in Public Service Delivery	100

Figure 8.2: Education Enrollment Figures	104
Figure 9.1: Program Participation by Quintile (%)	
Boxes	
Box 1.1: Analyzing the Informal Economy	6
Box 1.2: Discovering Afghanistan's Growth Potential	
Box 2.1: Gender in Afghanistan – A Politicized Issue	
Box 3.1: National Program Structure	
Box 3.2: Refugee Return and Remittances	
Box 3.3: The Role of Women in Afghanistan's Reconstruction	
Box 4.1: State-Building	
Box 4.2: The Berlin Security and Rule of Law Declaration	
Box 4.3: Improvements in the Budget	37
Box 4.4: "Water is Muddy from the Source"	44
Box 5.1: A Raisin Factory in Kabul	
Box 5.2: Non-Governmental Organizations (NGOs)	53
Box 5.3: Construction Materials in Mazar-i-Sharif	
Box 5.4: Zam Zam Industries: A Small Water-pump Manufacturer	
Box 5.5: Characteristics of Recent Investments	
Box 5.6: Quality Certification for Raisins	
Box 5.7: Constraints Faced by a Private Mobile Telephone Operator	
Box 6.1: Comparative Returns From Crop Cultivation	
Box 6.2: Typical Regulatory Requirements of a Modern Agricultural System	
Box 6.3: Land Tenure Issues in Afghanistan	72
Box 6.4: Outsourcing Extension Services	
Box 6.5: Agriculture and the Gender Division of Labor	
Box 7.1: The Competitive Model of the Drug Industry	
Box 7.2: Key Economic Linkages	86
Box 7.3: Counter-Narcotics Experience in Afghanistan	89
Box 7.4: Examples of Possible Innovative Approaches	91
Box 8.1: Examples of Approaches to Improving Social Service Delivery in Afghanistan	103
Box 9.1: Situation of Specific Vulnerable Groups	
Box 9.2: Safety Net Programs	117
Box 9.3: Lessons from Oxfam's Cash for Work Program in Hazarajat	118

EXECUTIVE SUMMARY

BACKGROUND

- 1. Afghanistan is emerging from more than two decades of conflict, capped by a severe nationwide drought in 1999-2001, and faces a complex, interrelated set of political, administrative, economic, and social challenges. The energy and resilience of the Afghan people, which served them well during this period, is now being channeled into securing their livelihoods, rebuilding a credible state, and restoring the country's economy. Their efforts, with Government leadership and political, financial, and military support from the international community, have already borne fruit in the form of rapid economic growth, rising incomes, initial revival of public administration, and other improvements. There is near-universal popular sentiment for peace, security, and prosperity. Despite these gains, Afghanistan remains among the poorest countries in the world (average percapita GDP of around US\$300 including opium), and it is a highly fragmented society where the authority of the Government is contested. Continuation of recent positive developments is subject to serious risks political, security, drug-related, macroeconomic, institutional, and climatic.
- 2. The Government has set forth a compelling development vision in its *National Development Framework* (NDF), articulated into a detailed strategy and expenditure program in its recent report *Securing Afghanistan's Future: Accomplishments and the Strategic Path Forward* (SAF). The vision and strategy encompass state-building, security, private sector-led growth, human development, and political and social progress, with the key national objectives of sustained broad-based economic growth and poverty reduction.
- 3. This is the first Economic Report on Afghanistan by the World Bank in a quarter-century. It is intended to contribute to a better understanding of the core challenges that lie ahead for the country and key strategic priorities for national reconstruction. It does not repeat the analysis and investment requirements set forth in the SAF document, but instead focuses on the conceptual frameworks, policies, and institutions that will be needed to achieve core national objectives of state-building; sustained rapid, broad-based economic growth; and poverty reduction. Analysis of the Afghan economy is hindered by severe data limitations (discussed in the Statistical Appendix) and is challenged by the conflict-related economic structure and dynamics that have emerged during the past two decades. Nevertheless much has been learned about how the Afghan economy functions, at least in qualitative and institutional terms. The report also draws on the great volume of work done on individual sectors and topics by the Government and partners.
- 4. This report starts with a description and analysis of the Afghan economy and its recent performance (Chapter 1), and the poverty situation (Chapter 2). Chapter 3 outlines a strategy for growth and poverty reduction, based on the NDF/SAF, and puts forward key strategic priorities and directions for implementation. State-building, discussed in Chapter 4, lies at the core of Afghanistan's reconstruction as well as progress on political, security, and other fronts. Chapter 5 addresses the development of the private sector, which will have to be the engine of growth and poverty reduction in Afghanistan. Agriculture, covered in Chapter 6, comprises half of the economy and will play a crucial role. Chapter 7 examines Afghanistan's opium economy, which has some short-term economic benefits but very serious adverse effects on state-building and security. Chapter 8 looks at delivery of social services, a key component of the poverty reduction strategy, including the gender dimension. Social protection strategies and programs to assist the poorest and most vulnerable members of Afghan society is discussed in Chapter 9. Chapter 10 concludes with a summary of priorities for action, implementation constraints, prospects, and risks.

THE AFGHAN ECONOMY AND RECENT PERFORMANCE

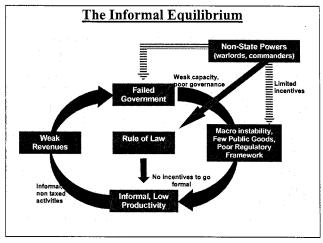
- 5. The starting point in late 2001 at the fall of the Taliban for recent developments in Afghanistan was dire. The Afghan economy was reeling from protracted conflict and severe drought, with cereal grain production down by half, livestock herds decimated, orchards and vineyards destroyed by war and drought, more than five million people displaced as refugees in neighboring countries, and remaining economic activities steered in an informal or illicit direction by insecurity and lack of support services. The Afghan state had become virtually non-functional in terms of policymaking and service delivery, although the structures and many staff remained.
- 6. Numerous people were suffering (and still are) from low food consumption, loss of assets, lack of social services, disabilities (e.g. from land-mine accidents), and disempowerment and insecurity. The effective Taliban ban on opium poppy cultivation, imposed in 2000, did not much affect trade in opium (apparently based on accumulated inventories) but was devastating to the livelihoods of many poor farmers and rural wage laborers, including through opium-related indebtedness. The collapse of the state virtually excluded the poor from access to services, and moreover the poor tended to be disproportionately affected by insecurity, one of whose important impacts has been a very large number of female-headed households. Even though the fabric of families, kinship groups, and other traditional clusters has held together rather well (demonstrated concretely by the large volume of inward remittances), the penetration of the "warlord" and "commander" culture at the local level has had deleterious effects. In sum, Afghanistan was essentially left out of the last 25 years of global development, with virtually no increase in percapita income during this period and average life expectancy of only 43 years.
- 7. Afghanistan's economy has performed very strongly in the past two years, with non-drug GDP increasing cumulatively by almost 50% (29% in 2002 and 16% in 2003), albeit starting from a very low base. This mainly reflects the recovery of agriculture from the drought, revival of economic activity after major conflict ended, and the initiation of reconstruction. With the improved political and economic situation, an estimated 2.4 million refugees have returned to Afghanistan, and 600,000 internally displaced people have returned to their homes. The last two years have also seen a rebound in opium production to near-record levels; the opium economy in 2003 comprised about a third of total drug-inclusive GDP and accounted for three-quarters of global illicit opium production.
- 8. Recent good growth performance has been supported by the Government's sound macroeconomic policies a highly successful currency reform in late 2002, a prudent "no-overdraft" policy prohibiting domestic financing of the budget deficit, conservative monetary policy which has brought inflation down to around 10% p.a., and good management of the exchange rate. Progress has also been made in mobilizing domestic revenue, which rose from negligible levels in 2001 to over 4% of GDP in 2003; in trade reform import duties have been rationalized and customs administration reforms are underway; and in financial sector reform where the Central Bank has been made legally autonomous and several foreign banks have started up in Kabul.
- 9. Peace and strong economic performance have been accompanied by improvements in some social indicators. Restoration and expansion of social services has been initiated, notably primary education and immunization. And the end of major conflict, combined with national programs like the National Solidarity Program (NSP), has enabled communities and other groups to begin building social capital. Despite this progress, Afghanistan remains a very poor country, with extremely low social indicators (e.g. infant mortality of 115 and under five mortality of 172 per 1,000 live births) and very low access to most public services (e.g. safe drinking water).

- 10. Although double-digit economic growth is expected to continue in 2004, the drivers of recent growth are to a considerable extent temporary and recovery-related (e.g. the boost in grain output) and are running their course. In order to achieve sustained rapid growth necessary for poverty reduction, phasing out dependence on opium, and maintaining political buy-in for reforms other, sustainable growth drivers will be needed. Afghanistan has areas of good potential for growth, ranging from agricultural production and processing to mining, construction, trade, and other services. Exploiting Afghanistan's geographical position as a "land-bridge" between Central and South Asia also can be a source of growth through trade, transit, and sharing and joint development of resources. Enhancing the role of women in economic life will help ensure that growth is broad-based.
- 11. For these and other growth potentials to be realized, however, the Afghan economy will need to move beyond its present, largely "informal" character. The informal economy, which includes a range of activities in terms of legality and market orientation and accounts for some 80-90% of the total economy (including drugs), has been a coping mechanism for Afghans' survival during conflict and has shown considerable dynamism. It is flexible in responding to shocks and to short-term opportunities. But on the other hand, the informal economy is the outcome of conflict-related insecurity, short time horizons, erosion of rule of law, and lack of public services, which have influenced entrepreneurs' decisions toward staying informal, relatively small, and not making longer-term investments. The dominance of the informal economy is a self-reinforcing equilibrium which not only keeps most economic activity informal but also hinders revenue mobilization, state-building, security, and ultimately competitiveness and growth (see Figure below).

TOWARD SUSTAINED GROWTH AND POVERTY REDUCTION

12. The Government's SAF report puts forward an ambitious goal of 9% p.a. growth of non-opium GDP over the next 12 years, which is argued to be necessary for sustained progress in

normalization, state-building, poverty reduction, and phasing out the drug The SAF report is equally economy. ambitious in targeting sharp improvements in social indicators, in line with the Millennium Development Goals. example, the gross primary school enrollment rate is targeted to rise from 54% (40% for girls) at present to 100% for boys and girls by 2015, the under-five mortality rate to decline from 172 to 130 per 1,000 live births, the infant mortality rate from 115 to 55 per 1,000 live births, and the maternal mortality rate from an estimated 1,600 per 100,000 live births to 205. These



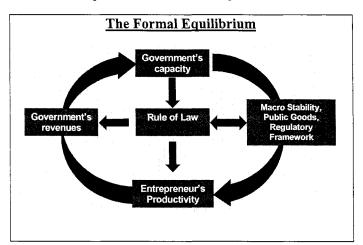
long-term objectives constitute major challenges for the Afghan Government, the Afghan people, and the international community in support.

13. Afghanistan faces some major constraints in sustaining recent rapid economic growth, which will have to be led by a strong, competitive private sector: (i) insecurity and lack of rule of law (fueled by the drug industry, which has a strong interest in maintaining an environment of insecurity and lawlessness); (ii) regulatory burden and corruption – although the Government has a pro-private sector policy orientation and has pursued trade and tax reforms, there is still excessive red tape in obtaining permits, land allocations, and the like; (iii) unavailability of key support services for the private sector, ranging from essential infrastructure (power – extremely important

for many types of activities, roads, serviced land, water) to finance, insurance, business support services, agricultural extension and marketing, etc.; and (iv) lack of a framework and infrastructure for standards, quality assurance, measures, testing, etc., which will be critical for export development. These constraints all fall within the general rubric of the "investment climate". In addition growth will be constrained by (v) human capital, both extremely scarce managerial and technical professionals – decimated by conflict-related "brain drain" and lack of a credible higher education system in recent years – and literate, skilled labor to work in manufacturing and services; and, related, (vi) weak capacity of the private sector itself, which despite its strong and vibrant entrepreneurship within the informal setting lacks capacity and experience in competitively bidding on international contracts, producing to international export quality standards, and other requirements for longer-term dynamism and competitiveness.

14. Afghanistan's growth strategy must be multi-faceted to ease these constraints and enable the Afghan private sector to generate broad-based economic activity and robust growth on a competitive basis (including competitiveness in exports, whose growth will be essential over the longer term to replace the eventual decline in external assistance). Sustained economic growth will be associated with breaking out of the "informal equilibrium" and moving toward a "formal

equilibrium" whereby over time many successful and growing entrepreneurs become part of the formal economy registering themselves, investing. paying taxes, and benefiting from rule of law and availability of services (see Figure). This does not mean that the entire economy would become formalized, let alone quickly, but rather that a sizable, dynamic formal sector would come into being. strategy to shift incentives toward the formal equilibrium, building on the Government's NDF, would have four key elements: (i) improved security



through fair and effective enforcement of law and order; (ii) maintaining macroeconomic stability; (iii) effective delivery of support services (such as power, infrastructure, and finance, and essential public goods in support of smallholder agriculture) and building the capacity of the private sector; and (iv) creation of an enabling regulatory environment for business activity through structural reforms. Progress has already been made most notably in trade and financial sector reforms, and macroeconomic stability has been achieved and will need to be maintained. Structural reforms will need to focus on completing those underway, on further deregulation to ease the burden of red tape and reduce vulnerability to corruption, and on new areas such as the privatization agenda. Progress in improving security and public service delivery will be crucial and will depend very much on gains in state-building. Over the longer term, human resource development will be essential, requiring priority investments in education and health, focusing on quality as well as access.

- 15. In the short run, rapid economic growth can be supported, and the process of "formalization" jump-started, by:
 - i. Importing resources, including (i) aid and technical assistance, and military and police assistance; (ii) imports of goods and services; (iii) foreign direct investment; and (iv) ideas, capital, and skills from Afghans living abroad. To help promote the "formal equilibrium", external assistance going through budget channels should be maximized, contracts awarded through transparent competitive bidding, and good fiduciary practices followed. Domestic

- capacity building needs to be an integral part of this approach. Regional resources can support this effort, e.g. importing electricity and skilled workforce.
- ii. Harnessing the dynamism of the informal sector to generate growth, by (i) facilitating further growth of the informal sector, to the extent that it is legitimate e.g. through microcredit, targeting women who account for a large part of the informal sector, stimulating smallholder agriculture, developing cooperation among informal actors; and (ii) gradually shifting informal activities to the formal sector through expanding linkages between formal and informal sectors, using donor-supported programs as a vehicle for contractors and implementation partners to move into the formal sector, encouraging small concerns to "come into the open" by exempting them from taxes, and putting in place a mining law, NGO regulatory framework, etc.
- iii. **Starting reforms in specific localities** (Industrial Parks, Export Processing Zones, Urban Enterprise Zones, etc.), where land, security, power, and enabling regulations may be easier to provide; the Government has already initiated development of Industrial Parks.
- 16. Economic growth will increase opportunities for poor people by helping them to build their assets, through their investing (and repaying debts) from their own incomes, and accumulating physical capital like livestock. Increasing opportunities for poor people will also require building their human capital, developing community asset-building programs, financing assets through micro-credit, etc. Enhancing the economic role of women will support both broad-based growth and poverty reduction. To empower poor people, these approaches need to be complemented with the development of participatory institutions (e.g. the elected Community Development Councils established through the NSP). Finally, poor people should benefit from security improvements. Thus in addition to growth, main elements of a poverty reduction strategy would include:
 - i. Asset building on the part of the poor, supported by a range of well-targeted, cost-effective programs, some of which like micro-finance and agricultural development programs would support both growth and poverty reduction. Public works employment programs and other income generation programs can help the poor preserve and over time build physical assets.
 - ii. **Human capital building by the poor**, primarily through adequate levels and quality of basic education and health services (see Chapter 8 and, for details of expenditure requirements, the SAF report).
 - iii. **Social protection** (see Chapter 9) is another key element of the poverty reduction strategy in particular safety net programs for the extreme poor and those unable for various reasons (remoteness, disability, female-headed households, etc.) to fully take advantage of opportunities created by economic growth.
 - iv. A final key element of a poverty reduction strategy is **consultation.** A good poverty reduction strategy needs to be "owned" by the poor as well as by other stakeholders. The Government is appropriately planning to engage in extensive consultations with different segments of the society as it develops its Poverty Reduction Strategy, a process that is targeted to reach a first stage of completion with the preparation of an Interim Poverty Reduction Strategy (I-PRSP) early in 2005.
- 17. Enhancing trade, both within the region and globally, will be vital to the expansion of market opportunities, and therefore for growth and poverty reduction. Capitalizing on Afghanistan's position as a "land bridge" for trading within the region, and promoting its wider integration in the formal global economy, will require continuing policy and institutional reforms, with emphasis on trade facilitation. Afghanistan has already made significant progress in reforming its trade and investment regime. Nevertheless, official regional trade flows between Afghanistan and its neighbors remain relatively small, comprising only 11% of all exports in 2002, the rest being traded globally (World Bank, 2002). Informal trade flows with Pakistan and other countries are quite considerable however. Currently, trade logistics remain very difficult and costly, in a difficult

security environment that encourages informal and illicit trading patterns. Hence streamlining Afghanistan's transit links with both regional and non-regional trading partners would reduce transport-related trade costs and facilitate the growth of economic activity and incomes in Afghanistan and its neighbors. Problems of market access depend not only on formal trade barriers but also on barriers to efficient trade logistics and weaknesses in the operation of market institutions. The implementation of the newly approved tariff schedule as well as enhancing the capacity of the customs service, harmonizing customs procedures, and improving customs valuation, are all vital aspects of enhanced trade facilitation. Given its potential significance, regional trade deserves special attention in bilateral discussions and multilateral fora, such as the Economic Cooperation Organization (ECO), which along with Afghanistan and its neighbors includes Azerbaijan, Kazakhstan, Kyrgyz Republic, and Turkey. The March 2004 ECO Conference held in Kabul demonstrated a closer relationship between Afghanistan and other ECO members.

BUILDING AN EFFECTIVE, ACCOUNTABLE AFGHAN STATE

- 18. State-building forms the centerpiece of Afghanistan's reconstruction. The Government's development vision requires an effective central government that re-establishes the national unity of the country on the basis of government monopoly over the legitimate use of force, strong institutions, and rule of law. The SAF report laid out several specific goals in this regard: (i) a well functioning and well-structured security sector, based on institutions that facilitate a return to normalcy in the political, economic, and social spheres; (ii) an effective public administration that is small and focused on core functions, more diverse and decentralized, better skilled, equipped and managed, more accountable, and more representative in terms of gender and ethnicity; and (iii) a budget that is affordable and sustainable on a multi-year basis and enables delegation of authority based on strong accountability mechanisms.
- 19. When the post-Taliban government came into power, it found a public administration (inherited from the pre-war period) that was highly centralized in terms of its structure on paper, but which was denuded of infrastructure, human capacity, and financial resources, and had non-existent or very weak ties with the provinces. The bulk of revenues had been "captured" by illegitimate regional authorities, and service delivery for the most part had ceased or was handled outside government channels by NGOs. Much progress has been made since then: (i) macro control over the size of the civil service has been maintained; (ii) the national budget process has been reinstated, with the budget as the central instrument of policy and aid management; (iii) improvements in fiduciary management (procurement, financial management, audit) are increasing the Government's effectiveness and accountability in using public resources; (iv) civil service reforms are moving forward through the Priority Restructuring and Reform (PRR) process, under which core departments can reorganize themselves, build capacity, and pay qualified staff higher salaries; (v) a cabinet rationalization is being considered to reduce the number of Ministries; and (vi) a start has been made with security sector reform, although security has deteriorated in many areas.
- 20. Government faces a twin challenge: it must be fully in charge of running the state capable of both making policy and implementing it throughout the country, but on the other hand it must not overstate its ability, and should limit its policy ambitions to its limited though growing capacity. Success will depend to a large degree on whether the Government can regain control over national policies and implementation across the country. This is made more difficult by the financial and military strength of regional warlords and local commanders. In this regard, security sector reforms have lagged far behind what is required, and the extremely limited international security assistance outside Kabul has not been helpful. Greater attention to improving security is key to progress in state-building and reconstruction. The massive amounts of donor aid largely provided off-budget, which dwarf Government budgetary resources, and the associated existence of a large and well-paid

"second civil service" consisting of consultants, advisors, and employees of UN and other international agencies and NGOs, comprise a second major hindrance to state-building.

21. The way forward in state-building involves continuing and deepening reforms that are underway, notably public administration reforms, fiscal management improvements, and revenue mobilization; and developing momentum in other areas, including security sector reform and reducing vulnerability to corruption. The ongoing political normalization process will be crucial. Donors' support for state-building needs to include reducing reliance on the "second civil service" and maximizing direct budget support relative to other financing modalities.

ENCOURAGING AND SUPPORTING PRIVATE SECTOR DEVELOPMENT

- As seen above, the Afghan private sector is at the heart of the country's growth prospects and strategy but faces some difficult constraints. The Government has been pursuing pro-private sector policies in recognition that a sound investment climate is essential for private sector development. Nevertheless there is still much to be done to improve security, ease the regulatory burden, curb corruption, and make available necessary inputs (land, finance, infrastructure, skills). The legal framework for the private sector (revised investment law, company law, etc.) will be critical. Initiatives are underway for investment promotion through "one-stop shop" and Industrial Parks. Of particular importance will be Government financing of "public goods" in support of private sector growth and competitiveness, for example a metrology, standards, testing, and quality (MSTQ) system, and international market information and other export promotion services. Risk mitigation (for example through MIGA) and development of the insurance industry are important ingredients of a sound investment climate as well. The private sector also very much needs capacity building and business support services, which can be provided by the private sector itself but with active Government support and, where necessary, financing.
- 23. Infrastructure and finance will be key inputs for private sector development. While the legal framework for the financial sector has been liberalized and entry of foreign private banks has occurred, the provision of formal financial services in Afghanistan (such as credit) is still at a nascent phase and needs to be developed. At the small-scale end of the enterprise spectrum, microfinance is being developed through the Micro-Finance Support Facility of Afghanistan (MISFA), and this could lead over time to commercially-oriented financial services to small businesses. In the case of infrastructure (notably roads, irrigation, power, water, and airports), massive investments will be required as detailed in the SAF report. It is of critical importance that appropriate institutional frameworks, accountability mechanisms, incentives, and financing for these services be put in place to ensure further expansion and sustainability as donor assistance eventually phases out. This means, in the case of public utilities, separation of the service provider from the Government and operation of the facilities concerned on an autonomous, commercially-oriented basis. In this regard, cost recovery (either direct or through indirect mechanisms like a road fund) will be necessary, not only for fiscal sustainability but also to improve incentives and enhance accountability (lifeline tariffs for the most poor should be utilized where appropriate).

AGRICULTURAL DEVELOPMENT PRIORITIES AND PROSPECTS

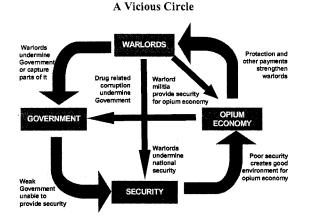
- 24. Agriculture, half the Afghan economy, is critical for future growth, poverty reduction, and export development. Maintaining robust agricultural growth requires adequate investments and a sound enabling environment. Key priority areas include the following:
 - i. **Irrigation:** The Government's emphasis on rehabilitation of surface irrigation facilities and subsequently major new investments is appropriate, but early attention is needed to ensure that water user groups fully participate in O&M and financing of O&M. This will require: (i) an appropriate legal framework; (ii) involving water user groups (WUGs) early

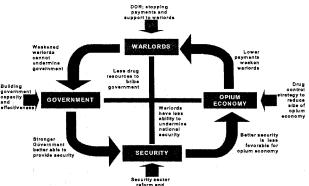
- in rehabilitation/development works, ideally from the design stage; and (iii) developing cost estimates of annual O&M requirements and discussing them with WUGs.
- ii. Agricultural research and extension: Dissemination of improved agricultural techniques and management practices will be essential to realize the full benefits of irrigation and other investments. Afghanistan needs to focus on adaptive research which must be demanddriven. Public and private sector roles in extension need to be clearly defined, extension services contracted out wherever possible, participatory and community-based approaches adopted, and extension focused on marketing not just production.
- iii. **Marketing:** Investments in both "hardware" (market facilities, cold storages requiring electric power, roads, etc.) and "software" (grades and quality standards, market research, standards for wholesale markets, market management by market players) will be very important.
- iv. **Rural credit:** Micro-finance supported by MISFA is an important initiative underway. However, over the medium term additional forms of private, deposit-taking, and commercially-oriented rural credit will need to develop (e.g. through contract farming and similar arrangements).
- v. Land tenure issues are widely considered to be a source of insecurity and problems for agriculture. Such issues are part of the larger governance agenda and can be complex and controversial to resolve, so it would be prudent for the Government to proceed by learning by doing through pilots and involving local communities, before scaling up.

UNDERSTANDING AND RESPONDING TO THE OPIUM ECONOMY

- 25. Starting from a tiny base in the late 1970s, opium has become Afghanistan's leading economic activity. Opium production (measured at farm-gate prices) generated around one-sixth of total national income in 2003, and downstream trading and processing of opium into opiates generated an even greater amount of income in-country. The impact of the drug industry on Afghanistan's economy, polity, and society is profound, including some short-run economic benefits for the rural population and macro-economy but major adverse effects on security, political normalization, regional relations, and state-building. Responding effectively to the drug economy will therefore be essential for Afghanistan's future development.
- 26. The opium economy is the lynchpin of a "vicious circle" of insecurity, weak government, powerful warlords, and drug money (see Figure below left) part of the "informal equilibrium" which will become increasingly entrenched over time if nothing is done. The drug industry has a strong interest in preventing the emergence of an effective, accountable state and thus is highly inimical to the state-building agenda. It has enormous financial resources to bring to bear against state-building, allies or "sponsors" in the form of warlords with military assets, increasingly entrenched ties with the rural economy, and significant penetration at all levels of government. There is also evidence of linkages between drug money and terrorist networks.
- 27. There are no easy answers to this problem, since international experience and Afghanistan's own experience in fighting drugs have been largely unsuccessful, and moreover there is no precedent of such a large drug industry in relation to national GDP, thriving in an environment of poor security, weak government, and deep poverty. To have any hope of success, a multi-pronged approach is essential, addressing each of the key elements of the vicious circle associated with the opium economy warlords (stopping payments to them, DDR, etc.), insecurity (security sector reform), and weak government (state-building, public administration reforms, revenue mobilization), as well as measures related to the drug industry itself (see Figure below right).

Strategic Framework for Breaking the Vicious Circle





- 28. Experience also suggests that no single instrument of drug control alone will work well. It is the combination, timing, and sequencing of different instruments (eradication of poppy fields, interdiction of drug trafficking and processing, alternative livelihoods for poppy farmers and wage laborers) that will have better prospects of being effective. Phasing out opium production in Afghanistan will be a long-term effort requiring sustained commitment from the Government and international partners. While this report does not make hard-and-fast recommendations with respect to this extremely difficult area, some key considerations include:
 - i. <u>Balancing economic measures and law enforcement</u>. Both are essential and coordinated international involvement will most likely be required for effective law enforcement. Careful balancing with development programs is needed, taking account of incentives and sequencing issues. The Government may want to initially give priority to interdiction over eradication, as trying to do both equally would disperse scant political capital, energy, and capacity. Alternative livelihoods programs, and more generally measures to promote broad-based economic growth and employment generation, could be put in place, with the threat of law enforcement measures to follow. Eradication could then occur once there are credible alternatives and implementation capacity and political support are mobilized.
 - ii. <u>Prioritization, monitoring, and evaluation</u>. Capacity and budget constraints make prioritization essential. Giving priority to action against larger participants in the drug industry would seem to be the most cost-effective approach. A focus on new areas with little or no history of poppy cultivation could make sense. Good monitoring will be needed of implementation, based on understanding the socio-economic situation of stakeholders.
 - iii. <u>Law enforcement capability</u>. Clarifying institutional responsibilities and enhancing capacities with respect to law enforcement remain a priority.
 - iv. Legal framework and judicial and penal process. The justice system needs strengthening.
 - v. <u>Need for international and regional support</u>. The Government is seeking sustained support and cooperation in its efforts against drugs, and in controlling the trade in both transit and consuming countries, both internationally and regionally.

DELIVERING BASIC SOCIAL SERVICES AND PROMOTING GENDER EQUITY

29. Delivery of basic social services – elementary education, basic health services, and water supply and sanitation – to the poor, especially to women and girls, will be a major determinant of Afghanistan's longer-term growth and success in poverty reduction. The country inherited a highly centralized system of government social service provision, which reached only a small proportion of the population (mainly the urban elite) and was devastated during the war. Key issues associated with this system include, in addition to narrow coverage and problematic quality: (i) limited human

resource capacity in Afghanistan; (ii) lack of financial resources especially for O&M; (iii) de jure centralized service delivery structures and mind-sets; (iv) de facto local political autonomy; (v) lack of information and monitoring; (vi) disconnect with households and communities; and (vii) sustainability issues related to heavy reliance on donor funding.

30. Getting institutional relationships and incentives right for different actors (service providers, government, and service recipients), so there is meaningful accountability for performance, will be essential for effective social service delivery. In the case of education, schools (the units directly responsible for service delivery) need to be given a greater role in day-to-day management of their activities while enhancing their accountability to beneficiaries through community monitoring (perhaps through the elected Community Development Councils under the NSP). In the case of health, competitive, performance-based contracting of non-government providers is being implemented in a third of Afghanistan's provinces, strengthening accountability of providers to the Government. In both education and health, oversight of service providers needs to be de-concentrated from the center to the provincial level, and in the case of urban water supply to the municipal level. However, central oversight particularly of contracting would need to be maintained in the case of provinces that have been "captured" by regional powerbrokers.

ASSISTING THE POOR AND VULNERABLE

- An affordable, well-targeted social protection strategy is needed to provide a safety net for poor and vulnerable Afghans who are unable to fully benefit from economic growth. Income generation and skill development are the Government's preferred vehicles for support, with pure transfers reserved for a minimal safety net for those unable to benefit from other programs. Existing social protection programs, notably the National Emergency Employment Program (NEEP) and other employment programs, while successful in many respects, appear not to be very well-targeted toward the poorest and most vulnerable members of the rural population. While there was a need to inject incomes into the rural economy during the drought, as there may be in the future, and targeting is understandably difficult given low levels of income in most rural households and local social pressures, NEEP and other similar programs need to clarify their objectives and explore ways of improving targeting of the poor.
- 32. More generally, the Government is developing a holistic social policy including a National Vulnerability Program. Many of the elements of good policy are already in place. In the near term the key is to ensure that the main national programs are effectively implemented, with monitoring and evaluation providing insights for improved design. It will be necessary to increasingly move beyond a fragmented project-driven approach to a systematic national program.

CONCLUSIONS

- 33. The challenge that Afghanistan, with support from international partners, faces to rebuild the state, improve security, sustain rapid, broad-based economic growth, and reduce poverty is both complex and risk laden. In the short term, the priority is to implement policy and institutional reforms already under way, focusing on the most inclusive measures that contribute to building the nation. Among the areas for action set forth in the table below, a number of key priorities stand out:
- i. Enhance Security and Rule of Law, Respond to Drugs in a Coordinated Manner: The continued existence of warlords and forces disloyal to the national government, funded in large part by drug money, undermines state-building and other reconstruction agendas. Security sector reforms need to be given top priority, and administrative reforms in the Ministries of Defense, Interior, and Justice need to be accelerated. The Afghanistan Stabilization Program (ASP) will need to support improved governance of security in provinces and districts. There are no easy answers on drugs, but it is clear that actions

- against the opium economy must be integrated within broader national objectives and particularly the security and state-building agenda in order to have any hope of success. The recent establishment of a Counter Narcotics Steering Group, chaired by the Government and including the main domestic and external agencies, is encouraging.
- ii. **Pursue Political Normalization:** The upcoming elections will mark the completion of the political process mandated by the Bonn Agreement, but there is still a long way to go in political normalization. The key priority will be making Afghanistan's nascent political institutions ranging from the new Cabinet to the new elected legislative bodies and the judiciary fully functional and effective so they can handle their Constitutionally-mandated roles. Full implementation of the security-related provisions of the Bonn Agreement, including demilitarization of Kabul, will facilitate political normalization.
- iii. **Maintain Growth with Macroeconomic Stability:** This is essential but will face risks drought, political instability, "poppy shock", "Dutch disease", etc. as well as other challenges (e.g. fiscal pressures, limited private sector supply response). The Government will need to monitor economic performance closely, making adjustments in response to shocks, while enhancing analytical capacity and macroeconomic policy instruments.
- iv. Intensify Public Administration Reforms with Extension to the Provinces: As a critical part of the state-building agenda, the Government will need to continue and accelerate current administrative and civil service reforms, including implementation of the PRR process, increasing revenue mobilization, and reducing vulnerability to corruption. It will be especially important to enable provinces to better interface with the public and deliver services, by ensuring timely payments of their employees and access to their non-salary budgets, strengthening their capacity through the ASP, and other similar initiatives.
- v. Accelerate Private Sector Development, Including Agriculture: Priority should be given to implementation of ongoing reforms: adoption of key laws (Investment, Mining, Petroleum), acceleration of micro-credit schemes, and development of Industrial Parks. Irrigation, marketing, credit, and extension services need to be efficiently provided to Afghan farmers, relying on the private sector as much as possible to provide these services.
- vi. **Poverty Reduction, Gender, and Social Protection:** The effectiveness of a poverty reduction strategy will largely depend on national ownership requiring more extensive consultations with different stakeholders than has occurred hitherto. Enhancing the role of women requires addressing some of their main concerns, such as poor access to education, basic health services, and credit. Building on experience, existing programs need to be improved to effectively target them to the poorest.

Main Areas	Priority Actions				
	For the Government				
Security and (i) Implement security sector reform and build up well-trained, disciplined security forces (national					
Rule of Law	police, national army) under the control of the national government; (ii) vigorously pursue DDR to				
(Chapters 3 and 4)	meaningfully disarm warlords' militias; (iii) strengthen legal and judicial system; and (iv) improve				
· ·	security of property rights, building on existing informal arrangements.				
Macroeconomic	(i) Maintain conservative macro-policy mix with light exchange rate management; (ii) monitor sources				
Policies	of macro risk and stand ready to intervene in face of major shocks to maintain robust, broad-based				
(Chapters 1 and 3)	economic growth.				
Budget	(i) Increase domestic revenues (customs, simplify income tax code); (ii) prepare, approve, and execute				
Management	budget in timely manner; (iii) strengthen integration of ordinary and development budgets, linkages				
(Chapter 4)	between policies and budget; and (iv) adopt and implement Procurement, Public Expenditure and				
	Finance Management, and Audit Laws to enhance accountability and reduce vulnerability to corruption.				
Public	(i) Implement PRR program and avoid pay increases outside PRR; (ii) inject capacity on short term				
Administration	contracts for key positions; (iii) rationalize number of ministries, with clear portfolios; (iv) implement				
(Chapter 4)	Afghanistan Stabilization Program; (v) strengthen financial management in municipal governments; and				
D 13' C '	(vi) enhance accountability and reduce vulnerability to corruption (e.g. through civil service law).				
Public Service	(i) Expand access to elementary education (and improve quality), and to basic health services; (ii) give service facilities (schools, clinics) greater role in day-to-day management, with government oversight				
Delivery (Chapters 4, 5, 8)	de-concentrated to provincial level; (iii) promote client monitoring and greater accountability of service				
(Chapters 4, 5, 6)	providers to clients; (iv) separate public utilities (power, water) from government, with management				
	and operations on commercial, financially sustainable basis; and (v) use cost-recovery to enhance both				
	accountability and fiscal sustainability.				
Regulatory	(i) Develop and implement reform of state-owned enterprises; (ii) adopt revised Investment Law and				
Framework	reform legal framework, finalize mining, petroleum, and other sector-specific laws; and (iii) continue to				
(Chapters 3 and 5)	pursue structural reforms in trade/customs, financial sector, and taxation.				
Support Services	(i) Develop Industrial Parks with adequate regulatory framework and private sector participation; (ii)				
(Chapters 3, 5, 8)	accelerate implementation of micro-credit schemes (MISFA), with particular focus on women; (iii)				
,	implement infrastructure investment program, especially power, roads, and irrigation; (iv) develop a				
	metrology, standards, testing, and quality (MSTQ) system; (v) implement political risk guarantee				
	facility and liberalize insurance sector; and (vi) promote the transformation of the Export Promotion				
	Department of the Ministry of Commerce into an independent agency with high-quality staff.				
Agriculture	(i) Put in place appropriate legal framework and financing mechanisms, in partnership with water user				
(Chapter 6)	groups, to guarantee proper O&M of irrigation schemes; (ii) develop public-private partnership-based				
	research and extension systems to disseminate improved agricultural techniques and management				
	practices; and (iii) develop grades and standards, market research, minimum standards for wholesale				
O-i	markets, market management by market players. (i) Take fully into account macroeconomic and poverty impacts of actions against drugs; (ii)				
Opium economy (Chapter 7)	mainstream drug policy within broader strategic framework for state-building, security, political				
(Chapter 1)	normalization, reconstruction, and growth; and (iii) avoid premature, single-dimension measures that				
	will encourage a shift of production to other parts of the country or will not be sustainable.				
Social Protection	(i) Adjust existing programs for greater effectiveness toward clarified objectives (targeting poorest,				
(Chapter 9)	injecting income in face of shocks, or asset-building); (ii) develop well-targeted National Vulnerability				
(•	Program to provide minimal safety net to those unable to benefit from growth or other programs.				
Gender	(i) Develop monitoring mechanisms for public sector employment of women; (ii) favor female				
	employment in social services to increase service delivery to girls/women.				
	For the International / Donor Community				
Financial	(i) Maximize assistance through Budget and Treasury and move toward programmatic support; (ii)				
Assistance	commit assistance at beginning of or early in fiscal year to facilitate Government budget management;				
(Chapters 3 and 4)	and (iii) be prepared to respond to macroeconomic shocks (e.g. by accelerating and adjusting assistance)				
	to help maintain aggregate demand and growth.				
Technical	(i) Ensure that all TA responds to national priorities and is under Government leadership and control				
Assistance	(consultants reporting to Government with approved TORs); (ii) maximize use of coordinated TA				
(Chapter 4)	mechanisms; and (iii) coordinate with Government on pay policies for consultants.				
Other	(i) Work with Government to support implementation of reconstruction program; (ii) support security				
(Chapters 4 and 7)	sector reform, including through international security assistance outside Kabul; and (iii) ensure that				
	actions against drugs occur within the framework of the Government's strategy and leadership, and				
	mindful of the broader economic and poverty context (iv), enhance alignment of donor priorities to the				
	national budget and (v) improve donor coordination within and across sectors.				

1. THE AFGHAN ECONOMY

- 1.01 Afghanistan's economy has been devastated and distorted by more than two decades of protracted conflict, capped by a severe nationwide drought in 1999-2001, but has bounced back in the last two years. The strong economic recovery is attributable to the end of drought and major conflict and initiation of reconstruction, and has been supported by sound, conservative Government macroeconomic policies, a highly successful currency reform, and structural reforms most notably in trade and the financial sector. Nevertheless Afghanistan remains one of the poorest countries in the world, and numerous people suffer from low food consumption, loss of assets, lack of social services, disabilities (e.g. from land-mine accidents), disempowerment, and insecurity. Moreover, daily life is still shaped by the consequences of almost a quarter century of conflict. One of these is "informality" most economic activities do not follow, and are not protected by, official and legal rules and some of them, such as cultivating opium poppy and the arms trade, are criminal. This has important implications for economic structure, policies, and reforms.
- 1.02 This report, the first Economic Report on Afghanistan by the World Bank in a quarter-century (the most recent previous report was World Bank, 1978), is intended to contribute to a better understanding of the core challenges that lie ahead for the country and key strategic priorities for national reconstruction. The report reflects the development vision set forth in the Government's National Development Framework (NDF) and its recent report Securing Afghanistan's Future: Accomplishments and the Strategic Path Forward (SAF). The Economic Report does not, however, repeat the analysis and investment requirements set forth in the SAF document, but instead focuses on the conceptual frameworks, policies, and institutions that will be needed to achieve core national objectives of state-building; sustained rapid, broad-based economic growth; and poverty reduction.
- 1.03 Analysis of the Afghan economy is hindered by severe data limitations and is challenged by the conflict-related economic structure and dynamics that have emerged and become entrenched. Nevertheless much has been learned about how the Afghan economy functions, at least in qualitative and institutional terms, and there are numerous reports prepared by the Government and partners on specific sectors and topics, which have been drawn upon. This chapter provides a description and analysis of the Afghan economy and recent performance, based on available quantitative data and qualitative information. Section A reviews the state of the economy at the end of the conflict, Afghanistan's strong growth performance since then, and the drivers behind it (including supportive Government actions). Section B outlines the structure of the Afghan economy, with an emphasis on the informal economy and its linkages with conflict and insecurity. Section C summarizes the prospects for growth and areas of growth potential.
- 1.04 Chapter 2 of this report analyzes the characteristics and determinants of poverty in Afghanistan, focusing in rural poverty based on newly available rural household survey data. Chapter 3 outlines the strategy for achieving sustained economic growth and poverty reduction, based on the NDF/SAF, and puts forward key strategic priorities and directions for implementation. State-building, discussed in Chapter 4, lies at the core of Afghanistan's reconstruction as well as progress on political, security, and other fronts. Chapter 5 addresses the development of the private sector, which will have to be the engine of growth and poverty reduction in Afghanistan. Agriculture, covered in Chapter 6, comprises half of the economy and will play a crucial role. Chapter 7 examines Afghanistan's opium economy, which has some short-term economic benefits but serious adverse effects on state-building and security. Chapter 8 looks at delivery of social services, a key component of the poverty reduction strategy, including the gender dimension. Social protection strategies and programs to assist the poorest and most vulnerable members of Afghan society is discussed in Chapter 9. Chapter 10 concludes with a summary of priorities for action, implementation constraints, prospects, and risks.

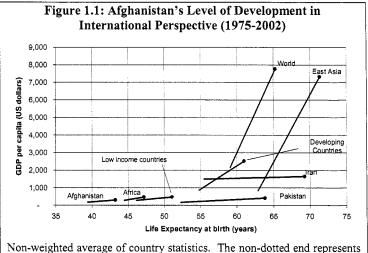
A. RECENT ECONOMIC PERFORMANCE

THE STARTING POINT

The starting point – in late 2001 at the fall of the Taliban – for recent developments in Afghanistan was dire. Protracted conflict in the 1980s and 1990s, as well as drought and other natural disasters, severely damaged the Afghan economy. Resources were diverted to conflict, and payment systems, transport, and trade were disrupted, reducing available inputs as well as potential sales. Second, the conflict depleted and degraded factors of production: (i) less manpower (people joining the conflict or fleeing the country – more than 30% of the population has been displaced, see Box 3.2); (ii) lower quality of human capital due to lack of education and a "brain drain" as well-educated people left; (iii) destroyed or useless physical capital, e.g. damage to the irrigation system and road network, loss of assets of displaced persons, capital flight, and loss of livestock; and (iv) contraction of available land due to landmines. Finally, conflict also had a negative effect on "social capital", weakening governance and rule of law, shortening time horizons, through displacement weakening family and community links, increasing the scope for opportunistic and

criminal behavior, etc. Women faced special difficulties and their role became increasingly restricted during the years of conflict, culminating with the Taliban regime. On the other hand, local family and community "social capital" has been central to many Afghans' coping strategies, and kinship and community networks have continued function even at long distance through remittances.

1.06 As important as the outright damage caused by the long conflict was the loss of opportunity for Afghanistan to



1975; the dotted end of each line represents 2002. Source: WDI.

participate in the last 25 years of global development and to catch up toward or at least maintain pace with other countries. As shown in Figure 1.1, Afghanistan lagged far behind nearly all of the rest of the world in the 1970s, in terms of both per-capita income and life expectancy (as well as other social indicators), and understandably very little progress was made on either front subsequently during the conflict, leaving the country even farther behind the rest of the world. Promising pre-war economic potentials - for example in horticultural exports (Afghanistan accounted for 60% of international trade in raisins) and in tourism – atrophied, and the peak level of grain production achieved in the 1970s was not equaled until 2003. In essence, more than a generation's worth of economic development was lost due to the conflict.

1.07 Afghanistan is one of the poorest countries in the world. GDP in 2003, after two years of strong economic growth (see below), is estimated at around US\$7 billion (including US\$2.3 billion of illicit opiate receipts). With an estimated population of around 22 million, Afghanistan has a per

¹Macroeconomic data on Afghanistan are very limited and of low reliability - both standard national accounts and even more estimates of the opium economy. Whereas data on opium poppy cultivation (based on satellite imagery as well as surveys) from the United Nations Office of Drugs and Crime (UNODC) may be reasonably accurate, estimates of yields and particularly of border prices of opiates have substantial margins of error. Population data also comprise rough

capita GDP of close to US\$315 (including the opium economy) — one of the lowest in the world. Moreover, as detailed in Chapter 2 social indicators are among the worst in the world, with large gender gaps: gross primary school enrollment rate 54% (40% for girls), under-five mortality rate 172 per 1,000 live births, infant mortality rate 115 per 1,000 live births, and estimated maternal mortality rate 1,600 per 100,000 live births.

THE ECONOMIC RECOVERY

- 1.08 Official (non-opium) GDP, starting from a very low base, has grown dramatically by 29% in 2002 and by 16% in 2003, with double-digit economic growth expected to continue in the current year (Table 1.1). Two thirds of this growth came from agriculture, thanks mainly to better precipitation and better availability of seeds and fertilizers. Cereal output has strongly recovered, but opium production also has rebounded. Services are booming, mainly in major cities, in construction, and in the public sector, linked to the reconstruction effort. 2.4 million refugees have come back to Afghanistan, a strong sign of improved confidence, and 600,000 internally displaced people have returned to their homes.
- 1.09 The end of major conflict, with associated revival of economic activity, and the end of the drought in many parts of the country, which brought sharp increases in agricultural production, are two key drivers of this dramatic economic recovery. Sound Government policies, as well as structural reforms in certain areas, also have supported the recovery.
- 1.10 <u>Political process</u>. The political normalization process mandated by the Bonn Agreement of December 2001 has been scrupulously implemented, with important milestones like the Emergency Loya Jirga (June 2001), Constitutional Loya Jirga (December 2003 January 2004), and Constitution achieved, and presidential elections scheduled for October 2004 and parliamentary elections expected in the spring of 2005 (Chapter 4). Moreover, resurgence of major conflict has been avoided, which together with the political progress has sent favorable signals to the countless Afghans setting about rebuilding their lives and livelihoods. The gains in improved security in Afghanistan have significance for the whole region (see Map).
- 1.11 <u>Macroeconomic policies</u> (fiscal, monetary, and exchange rate management). Another important cornerstone for the economic recovery has been macroeconomic stability a remarkable achievement by the Government after more than a decade of high inflation. A currency reform was completed successfully between October 2002 and January 2003. Since then monetary policy has sought to keep inflation under control (it was 10.5% in the year ending March 2004), and smooth volatility in the exchange rate. Strong fiscal discipline underpins macroeconomic stability. Under the no-overdraft policy, the Government has been refraining from printing currency to finance its deficit. And considerable success has been achieved in mobilizing domestic revenues, which from negligible levels in 2001 reached more than 4% of official GDP in 2003. The Government is following a prudent debt policy, under which most external assistance is sought in the form of grants, and credits are taken only at highly concessional rates.²

estimates in the absence of a census or other reliable sources of information. Thus the macroeconomic data in this report should be treated with caution as the best available but inevitably still rough estimates (see the Statistical Appendix for a more detailed discussion, and UNODC, 2003, on opium estimates).

² Currently the Government has verified close to US\$200 million of debt incurred by previous administrations. The main uncertainty relates to claims from Russia. Since 2001, the Government has taken credits in the order of US\$600 million (13% of GDP), all on concessional terms typically involving zero interest and a long grace period.

Budget and public administration. Significant reforms are underway (see Chapter 4).

Budget preparation and execution have markedly improved, and the budget is becoming an increasingly effective tool to implement policies coordinate aid. Public administration reforms have been initiated, in particular the Priority Reform and Restructuring (PRR) scheme to reform the most critical functions of Government allowing administrative departments engage to organizational restructuring and place staff selected on merit basis on an elevated pay scale.

1.13	Finan	ce an	d pri	vate	sec	<u>tor</u>
develo	opment.	The	Gove	ernme	nt l	ıas
also r	nade pro	ogres	s in 1	revivi	ng	the
(Chan	ton 5)	Moss	fina	main1	-	+

Table 1.1 Macroeconomic Indicators						
	1975	2002	2003			
Official GDP (US\$ billion)	2.4	4.0	4.6			
Opium GDP (US\$ billion)	-	2.5	2.3			
Total GDP (US\$ billion)	2.4	6.5	6.9			
Official annual growth (%)	3.0	29	16			
Total annual growth (%)	3.0	102	5			
Population (million)	14.0	21.8	22.2			
Official GDP per capita (\$)	169	186	207			
Total GDP per capita (\$)	169	300	310			
Inflation (%) (+)	6.6	52.3	10.5			
Exchange rate (% increase) (+)		52.2	(3.6)			
Domestic currency in circulation (growth %)		20.1	40.9			
Gross foreign exchange reserves (US\$ million)		426	730.6			
Current account (% GDP) (*)	(2.7)	(2.1)	(0.9)			
Domestic revenues (% official GDP)	11.4	3.3	4.3			
Ordinary expenditures (% official GDP)	9.1	8.6	9.7			
Development exp. (% official GDP) (-)	6.1	13.4	31.6			
(+) March to March						

- (*) Excludes opiate exports; 1978 instead of 1975
- (-) Estimate for 2003/04
- 2002 refers to Afghanistan' solar year 1381, from March 02 to March 03.

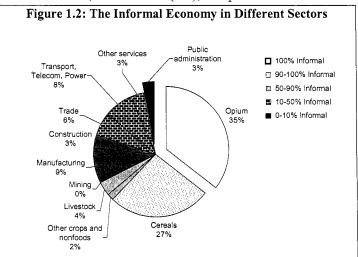
financial system and supporting private sector development (Chapter 5). New financial sector legislation (the Central Bank Law and Banking Law) was adopted in the summer of 2003 to grant the Central Bank independence and establish a modern legal framework for the banking system. Several banks have since been licensed under the new legal framework. A new Law on Domestic and Foreign Investment was enacted in September 2002, and the Afghanistan Investment Support Agency (AISA), a single-window clearance and advice center for domestic and foreign investors, was established in August 2003. Significant foreign private investment has been attracted into the telecommunications sector, with very good results in terms of expansion of private mobile telephone services across a number of cities on a competitive, cost-efficient basis.

- 1.14 <u>Trade reform</u>. The Government has implemented a number of reforms to foster trade. Customs tariffs have been rationalized (elimination of export duties; use of market exchange rate for import valuation; streamlined tariff structure - moving from 25 tariff rates of 0-150% to six rates between 2.5% and 16%; new, more effective broker processes). Existing trade agreements have been renewed and new agreements signed with neighboring countries. At the recent Cancun trade meeting, Government representatives pledged to build a foreign trade regime that will allow Afghanistan to easily pass the standards for World Trade Organization accession over the next few Quantitative restrictions are extremely few and not imposed for reasons of protection. Customs administration reforms are underway.
- 1.15 Finally, the Government and donors have started the Reconstruction process. reconstruction process. US\$1.1 billion of external assistance was disbursed in late 2001 and 2002, mainly for humanitarian purposes and not through Government channels. The Government presented its National Development Framework (NDF) in April 2002, which formed the basis of the National Development Budget. Subsequently the Securing Afghanistan's Future (SAF) report detailed medium-term investment and recurrent expenditure requirements and external financing needs and was presented at a major donor conference in Berlin in March 2004. The composition of external assistance, which increased to US\$2.5 billion in the 2003/04 financial year, has shifted in favor of reconstruction, with increasing Government leadership.

B. STRUCTURE OF THE ECONOMY

1.16 The Afghan economy is dominated by agriculture (32% of estimated total GDP in 2003), mainly cereal crops (27%), and by the opium economy (an estimated 35% of GDP). Other sectors are relatively small (see Figure 1.2), including manufacturing (9%) – most of it small-scale agricultural processing and other small-scale activities, construction (3%), and public administration

(3%). The striking feature of Afghanistan's economic structure is the dominance of the informal sector – not only in agriculture (not surprising) and in the drug industry (outright illegal), but also in most other sectors. A large portion of electricity supply, for example, is provided by small-scale generators in the informal sector. It is inherently difficult to estimate the size of the informal economy, except in sectors where it is dominant like agriculture and narcotics. Nevertheless, it is clear that some 80-90% of economic activity in Afghanistan occurs in the informal sector, which has been largely responsible for the recent economic recovery and dynamism.



Note: % figures refer to share of sector in total GDP, shadings to very rough estimates of the percentage of the informal economy in the sector.

RANGE OF INFORMAL ACTIVITIES

1.17 While the formal sector is relatively easy to delineate, the informal sector covers a range of economic activities. Being registered or paying taxes is usually viewed as a sign of "formality" (Box 1.1). The recorded activities of the Government, 3% of GDP and around 350,000 employees, are by definition mainly "formal". The formal private sector includes businesses that are registered, even though they may also have informal activities. The formal sector also includes activities that are registered but by law are exempted from taxation, such as NGOs.

1.18 "In-kind" activities. Outside the formal world, there is a continuum of activities that are more or less legal. Many activities, labeled "in-kind", do not lead to any market transaction or are on barter basis. A large part of agricultural output is for household subsistence. In addition, sharecropping is an informal arrangement between a landowner and a farmer by which the latter receives a share of the output in-kind. A range of services (e.g. blacksmith, carpenter, threshers) are being paid in kind, especially in the eastern regions, in the form of a pre-defined share of the crop at harvest time. Exchange of services and products between rural households is widespread, and women perform a major part of this non-monetized work. Household survey data indicate that 5% of the rural labor force is paid in kind or is not paid (see Chapter 2).

³ Three thousand taxpayers have received a Tax Identification Number; AISA registered 84 projects between November 2003 and February 2004 (but they would involve only 4,000 jobs); 80,000 trucks are registered.

⁴ People who do not own a house often live as so-called hamsaya ("neighbors") in return for supplying domestic services to the house-owner. These labor services are mainly provided by the female members of the tenant household.

1.19 "Extra-legal" activities. Among activities that involve market transactions, some are almost completely legal (the output is legal and the production could be legal if it was registered). These "extra-legal" activities are usually small-scale, and labor is often provided casually. They include money exchange dealers, small shops, small traders, small manufacturing, agriculture, and much construction. Many entities registered as NGOs belong to this category because they perform for-profit activities but, being registered as NGOs, they do not pay taxes. Economic activities of the nomadic Kuchis (an estimated 1.5 million people), mainly selling the products of their livestock, belong to this category. Eighty five percent of the rural labor force is either self-employed or paid casual daily wages; 81% work in businesses with less than five employees. Most businesses are owned by a family and employ only one or two workers (or owners).

Box 1.1: Analyzing the Informal Economy

As suggested by the variety of names used (underground, shadow, black, etc.), the notion of the informal economy is vague. A simple definition of the formal economy is that it includes activities that are measured and subject to regulations (including taxation, even if they are legally exempt). Within the many activities that fall outside this category, a distinction can be made between four groups, depending on (a) the use of market transactions; (b) the legality of the goods and services produced; and (c) the legality of the process to produce and distribute them. While the informal economy should be viewed as a continuum of activities, this classification helps clarify the analysis.

Typology of Economic Activities

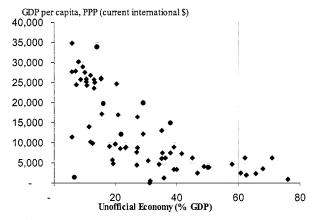
Activities	Market Transactions	Output	Production / Distribution	Registered / Taxable	Example
Formal	Yes	Legal	Legal	Yes	Large private firms
In-kind	No	Legal	Legal	No	Subsistence agriculture
Extra-legal	Yes	Legal	Legal	No	Construction; hawalas
Irregular	Yes	Legal	Illegal	No	Smuggling; gemstones
Illegal	Yes	Illegal	Illegal	No	Poppy trafficking

Based on Thomas (1992).

The informal economy is inherently difficult to measure. Direct methods include surveying activities or employment. Indirect methods focus on discrepancies between measured macroeconomic indicators.

Using an indirect approach, one study estimates the size of the informal economy for 69 countries, mainly by comparing data on total electricity consumption and official GDP. There is a significant, negative link with GDP per capita. After correcting for GDP per capita, low revenues, weak networks (roads, telephones), and political instability tend to be more frequent in countries with a large informal sector. Finally, although the link is more ambiguous, the informal economy seems counter-cyclical (its growth can dampen a fall in official GDP, while it usually decreases when the official economy grows).

Informal Economy and GDP per capita



Source: Friedman et al. (2000), WDI

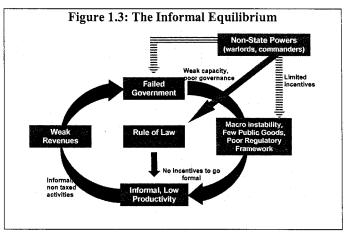
1.20 "Irregular" activities. Moving further away from legality, production and transactions for legal output can be illegal if they do not follow the rules. Trade in illegally exploited natural resources falls in this category (underground mineral resources belong to the State). Examples

include trafficking of illegally harvested timber; trafficking of emeralds from the Panjsher Valley (estimated at around \$3 million per year); illegal exploitation of gravels and construction materials (up to \$56 million per year); and most notably smuggling (possibly as much as \$1 billion per year or more). Traders have strong incentives to "go informal" and thereby pay less fees and taxes. For example, since import duties are much higher in Pakistan than in Afghanistan, there is an incentive to bring goods in from other countries (including Pakistan) and then smuggle them to Pakistan.

1.21 **Illegal activities.** Finally, the output itself can be illegal, the main example being opium production, with as many as 1.5-2 million people involved (Chapter 7). Illegal activities also include usurping the privilege of the state (e.g. appropriation of customs duties and illegal taxation). According to the International Organization for Migration, there are several forms of human trafficking practiced in Afghanistan including exploitation of prostitutes, forced labor, practices similar to slavery, servitude, and removal of body organs. Illegal excavation or theft and export of valuable archeological artifacts falls in this category. The criminal economy also includes arms trafficking, land seizures, and real estate speculation based on armed force or corruptly obtained contracts. The criminal economy encompasses both a "war economy", i.e. activities pursued to finance a war effort, and a "black economy", activities pursued for profit.

IMPLICATIONS OF THE INFORMAL ECONOMY

- 1.22 Overall, most jobs in Afghanistan are in the informal economy, with most people in rural areas relying on several jobs, diversified beyond agriculture, as a coping mechanism. Informal activities increase access to goods (e.g. food) and services (e.g. credit associated with opium cultivation). They also finance assets, including in the formal economy. The opium economy is a major source of investment in durable goods, housing, and, less frequently, working capital.
- 1.23 The predominance of the informal economy in Afghanistan represents a self-reinforcing
- equilibrium inherited from the past, involving failed government; other, competing power bases; insecurity; lack of rule of law; and a very poor investment climate for formal-sector activities (Figure 1.3). As the government cannot ensure security around the country, local powers (warlords) take over this role, which leads to lower government revenues and thereby even lower capacity to ensure security. Local powers have limited capacity and incentives to develop infrastructure and create a strong investment climate, which in



turn reduces opportunities for trade and financial services. Local powers have incentives to promote illegal, profitable activities to finance their armed forces. They may try to control markets through a monopoly of their protégés. Rule of law suffers, and entrepreneurs have no interest in going formal as doing so would not provide any security or other public goods but on the contrary would make them easy targets for predation. Most fundamentally, this "vicious circle" creates a strong constituency – whose leading element is the drug industry – that is hostile to the strengthening of the central government.

1.24 The entrenchment of the "informal equilibrium" came about through Afghanistan's historical experience. The pre-1978 Afghan economy was dualistic, with a small yet developing

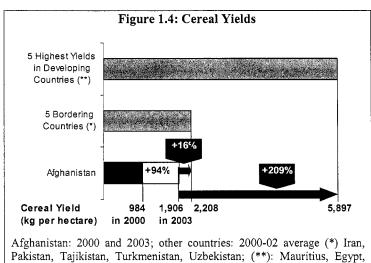
urban economy in contrast to a large rural economy which was informal but linked to world markets through exports. The Government relied mainly on external resources to fund its development budget, obviating the need for major domestic taxation. The Soviet occupation reinforced this duality between an externally supported State and formal economy and an informal economy in non-Government controlled areas. The civil war in the early 1990s, with generalized insecurity, strengthening of local powers, no government provision of public goods, and macroeconomic instability (due to the monetization of the government deficit) greatly diminished the role of the State and formal economy, while the informal economy became the main source of livelihoods for Afghans. Incentives to develop the informal or "war economy" were at their highest since warlords had to pay for their military spending with reduced external support. The greater security brought by the Taliban in the mid-1990s generated some growth in trade and agriculture (cereals before the drought and opium poppy before the 2000 ban), from which the Taliban took substantial revenues. However, they did not generate public goods, try to record and monitor economic activities, or refrain from looting, so their actions did not break the "informal circle".

While the informal economy has been dynamic, it probably cannot be the "engine" of sustained long-term growth. International experience suggests that development, beyond a certain point, is accompanied by a decrease in the share of the informal sector (Box 1.1). In the case of Afghanistan, the adverse impact on institutions of the illegal component most probably outweighs the positive impact of the informal economy as a source of livelihoods and coping mechanism. Informal activities generate hardly any resources for the State but may support forces opposed to the State and provide scope for opportunism and rent seeking. Informality does not protect property rights and reduces the possibility to formalize and enforce contracts, weakening incentives to invest and opportunities for division of labor and trade. Savings tend to be channeled toward investments with lower risks (e.g. in real estate and trade) or even transferred outside Afghanistan. Entrepreneurs in an informal setting have an incentive to remain relatively small and to diversify their activities to manage risk, which prevents them from exploiting economies of scale and in many cases from adopting more modern technologies.

C. ECONOMIC PROSPECTS

1.26 Although double-digit growth is expected to continue in 2004, some of the drivers behind the economic recovery will diminish in coming years. For example, after two years of sharp increases, Afghan cereal yields are approaching those in neighboring countries (Figure 1.4). There

is scope for substantial further yield increases by moving toward best-practice levels, but this will require good agricultural policies, and investments institutions. (Chapter 6). Although significant opium increases in poppy cultivation are continuing, yields appear to be down, and the apparent large decline in farmgate prices in 2004 (see Chapter 7) the income suggests that generation and the stimulus for the rest of the economy from this activity may stagnate or decline. In any case, long-term dependence on the opium economy is undesirable and is contrary to



national objectives. While construction and other activities associated with the reconstruction program are likely to continue to boom, there is a need for other leading sectors to emerge in support of sustained rapid economic growth over the medium term.

1.27 Afghanistan has areas of good potential for sustained long-term economic growth, ranging from agricultural production and processing to mining, construction, trade, and other services (see Box 1.2). There is no certainty regarding the specific sectors where Afghanistan will grow and export: with appropriate institutions and policies, the economy itself will "discover" areas of growth potential. However, two broad areas, trade and construction, stand out for their growth potential.

Box 1.2: Discovering Afghanistan's Growth Potential

Today the economy of Afghanistan is still largely agriculture-based. Industries and services are mainly small businesses – upstream and downstream activities with ties to agriculture, construction reflecting the housing boom and reconstruction program, and other small-scale activities. Growth potentials exist in a number of sectors.

- The agricultural sector (73% of GDP, including poppy) is largely subsistence-oriented, and cereal crops (mainly wheat) are predominant. Other crops and vegetables, such as grapes, apricots, and almonds, generate higher income yields and potentially exports. The livestock sector produces milk, meat, and wool. The main cash crop is poppy, which in 2002/03 generated gross revenues of some US\$1 billion for farmers and US\$1.3 billion for traffickers (one-third of total GDP). Expansion of irrigation should raise land productivity and bring previously non-arable land under cultivation; improved techniques will also increase yields; diversification will increase average income per hectare, particularly when improved transport linkages open up new markets; and restoration of livestock herds and better husbandry will contribute to steady growth of livestock production. This growth potentially would be somewhat offset the gradual reduction of opium cultivation.
- Although under-exploited, Afghanistan has rich **underground resources** (accounting for only 1% of GDP in 2003/04). These include copper, coal, construction materials, gemstones, etc. There are also deposits of iron and gold, not currently exploited. Reserves of oil and gas also could be significant: natural gas was exploited in the 1970s and 1980s, generating significant activities and public revenues. These sectors provide a good illustration of the need for the Government to create an adequate regulatory framework and security conditions, and the complementary need for sizable private sector investments.
- Large-scale **industry** is not much developed, and what little there was in the late 1970s most of it in the public sector has become defunct, or is poorly performing. Most industrial production (9% of GDP) consists of upstream (fertilizers) or downstream (mostly handicrafts) activities related to agriculture. The electric power sector has only limited capacity to import electricity and even more limited capacity to generate and distribute electricity domestically. Construction is very important at present (4% of GDP) and reconstruction activities are expected to continue to support its growth. The industrial sector will benefit from better infrastructure and greater supply of skilled labor due to education and training. Also, development of the financial sector micro-credit and commercial lending will create a climate conducive to greater investment.
- Among services (13% of GDP), trade has been very important, stimulated in large part by restrictive trade regimes in neighboring countries, which encourage unofficial trade (in particular smuggling). The financial sector is almost completely in the unofficial economy, financial services being provided by the hawalas. The recovery of the economy is expected to generate considerable additional demand for financial services.
- Out of the many products and processes that do or could exist in Afghanistan, the economy will have to discover those that are most valuable. The carpet industry is an important export that survived the conflict. Organized traders, providing advice on demand and sometimes raw material and capital, have managed to continue their business throughout the last quarter-century. However past experience, while useful, cannot give investors or the Government any certainty about potential successes. For instance, dried fruits from California have taken a major part of the market in India, which Afghan products used to occupy. California has now established a technological advantage for this market (adding variety to suit Indian tastes with new treatments for dried fruit).
- 1.28 Trade: Exploiting Afghanistan's position as a land bridge between Central and South Asia as well as other economies can be a significant source of growth (see Map). Although as a land-locked country Afghanistan faces certain disadvantages (such countries have average transport costs 50% higher and trade volumes 60% lower than similar coastal economies), the experience of land-locked countries like Uganda and Laos demonstrates that improving trade logistics, diversifying transit routes, heavier reliance on air transport, and supporting corridor agreements can overcome this geographical disadvantage. Regional cooperation, moreover, can turn Afghanistan's geographical position into a positive advantage, by expanding markets, lowering costs of long-distance trade, and sharing on an efficient basis regional resources like electricity and, over the

longer term, water. Processed agricultural products have export potential (Chapter 6), which would have strong synergies with the strategy to respond to drugs, since such exports could provide livelihoods to offset, at least in part, a drop in opium production (Chapter 7). Afghanistan could also export some natural resources (e.g. copper). Achieving robust long-term growth of trade will require sustained effort in terms of structural reforms as well as immediate actions to foster a strong enabling environment. The latter include: (i) implementing a functioning payments system for international and domestic transfers though the formal banking system; (ii) defining and implementing regulatory conditions and terms on which foreign banks or joint venture banks will be permitted to operate in Afghanistan; (iii) making transit bonds and transport insurance available with entry of companies capable of providing coverage; (iv) developing the role of Government as a promoter and facilitator of trade and investment; (v) supporting a larger role for a private chamber of commerce to assist in export promotion activities; and (vi) designing and implementing major capacity building programs to develop skills and professionalism in banking, insurance, and customs.

1.29 <u>Construction</u>: the reconstruction process will sustain growth in demand for construction activities, from the extraction of sand and gravel to building of roads and houses. The sector is currently a good example of the costs of informality (high security costs, barriers at entry and lack of competition, corruption). Sustained growth in this sector requires improvements in the security and rule of law environment, as well as a regulatory framework that enables private sector development (Chapters 4 and 5).

2. POVERTY IN AFGHANISTAN: A PRELIMINARY ANALYSIS

By any measure – average per-capita income (see Chapter 1), life expectancy, other social 2.01 indicators, or broader indexes like the UN Human Development Index - Afghanistan is one of the poorest countries in the world. In 1996, the country ranked 169th out of 174 countries in the UN HDI, and more recently it was estimated to be second-worst in the world after Sierra Leone. Afghanistan was a very poor country before the war and fell further behind the rest of the world during the past quarter-century. Recent rapid economic growth and improvements in some social indicators have not yet changed this situation. In order to take on the challenge of poverty reduction and underpin the development of the Government's poverty reduction strategy, it is essential to understand poverty – its dimensions, characteristics, and determinants. New household survey data, while far from perfect, represents a major advance from what was available earlier and does permit a preliminary analysis of rural poverty in Afghanistan. This chapter first (in Section A) discusses Afghanistan's social indicators, based on survey data for both urban and rural areas. Section B presents a profile of rural poverty in Afghanistan, based on rural household survey data, which identifies some of the main correlates of poverty. Section C outlines the determinants of rural poverty based on multivariate analysis.

A. HISTORICAL BACKGROUND AND SOCIAL INDICATORS

- 2.02 More than two decades of conflict, interspersed with a number of serious earthquakes, and culminating in a severe nationwide drought in 1999-2001, had dramatic impacts on the Afghan population and particularly its poorest segments, as noted in Chapter 1.
 - i. First, **conflict generated insecurity**, with numerous adverse effects on the poor. The collapse of the state and rule of law resulted in local power-holders taking control in regions and localities, often with no check on their authority. An estimated 5.9 million Afghans left the country and one million Internally Displaced Persons (IDPs) were displaced within Afghanistan, making one in every three Afghans a refugee or an IDP.
 - ii. Second, the conflict destroyed physical capital, including the small-scale traditional infrastructure which the rural poor relied on for livelihoods as well as personal assets.
- iii. Third, the lack of an effective state led to collapse of public service delivery (see Chapter 8) and took a heavy toll on human capital. Under the Taliban, school attendance was low and girls were almost completely barred from attending schools. Infant and underfive mortality as well as maternal mortality were estimated to be among the highest in the world and malnutrition affected about 50% of children under age five. The average life expectancy was little more than 40 years, similar to the pre-conflict level.
- 2.03 Since the fall of the Taliban regime and end of major combat, economic growth has been rapid. There has been a strong recovery, albeit from very low levels of activity (Chapter 1), accompanied by an improvement in some social indicators. In the past two years 2.5 million Afghan refugees have returned to their home country, while an additional 600,000 IDPs have moved back to their place of origin. About 40% of refugees have returned to Kabul and many others to urban centers across the country. School enrollment has continuously increased: more than three million students were enrolled in Grades 1-12 in 2002 and 4.3 million in 2003, of which 3.9 million were in primary schools. Progress has also been made in health. A massive vaccination program led to a marked reduction in confirmed polio cases. A measles mortality reduction

¹ The main databases are the Multi-Indicator Cluster Survey (MICS), conducted by UNICEF in 2003 and covering urban and rural areas, and the National Rural Vulnerability Assessment (NRVA) conducted by the Ministry of Rural Rehabilitation and Development with support from the World Food Program and the World Bank. See also the draft World Bank report *Poverty, Vulnerability, and Social Protection in Afghanistan* (July 2004).

campaign was conducted and reached more than 90% of children six months to 12 years of age, and iodized salt has been provided to 300,000 malnourished women and children.

2.04 Despite the impressive economic recovery and initiation of a development strategy based on sound principles (outlined in the Government's *National Development Framework*), Afghanistan still ranks very poorly on all social indicators (Table 2.1). Based on a 2003 sample survey, infant mortality at 115 per thousand live births and under-five mortality at 172 per thousand live births are among the highest in the world. The situation is particularly grim in rural areas where one out of five children dies before reaching five years of age. The estimated rate of maternal mortality (1,600 per 100,000 live births) is among the highest in the world. Nine out of ten births are not taking place in health facilities, and the corresponding figure is even higher in rural areas. Family planning is largely non-existent.

Table 2.1: Social Indicators 2003						
Indicator	Rural	Urban	National			
Survival						
Infant mortality (# of deaths per 1,000 infants under 1 year)	121	97	115			
Under five mortality (# of deaths per 1,000 children under 5 years)	183	142	172			
Morbidity (%)	-					
Diarrhea (children under 5 reporting incidence in past 15 days)	30	30	30			
Increased fluid and continued feeding given during diarrhea	54	51	53			
Acute Respiratory Infection (children under 5 reporting incidence in past 15 days)	19	19	19			
Advice or treatment sought from hospital/HC during ARI	27	32	28			
Malnutrition (%)						
Children that have not received timely complimentary feeding (6-9 months)	73	66	71			
Households consuming non-iodized salt	90	74	85			
Pregnancy (%)						
Births not taking place in health facility	96	68	89			
Married women (<49 years) who have not heard of a method to delay pregnancy	78	55	72			
Married women (<49 years) not currently using a method to delay pregnancy	94	79	90			
Disability and Orphanage (%)						
Children 1-4 years that are disabled	2	3	3			
Children 7-17 years that are disabled	3	4	3			
Children with both parents dead	6	6	6			
Preventive Health (%)						
Children 12-23 months that have received DPT 3 immunization	23	48	30			
Children 12-23 months that have received Polio 3+ immunization	43	71	51			
Children 9-59 months that have received Measles immunization	73	84	76			
Children under 5 that have received BCG immunization	55	73	60			
Access to Sanitation and Water (%)						
Households with drinking water from pump/protected spring	31	61	40			
Households having a flush or pit toilet	59	87	67			
Households with water source and latrine within 15 meters	77	60	67			
Education						
 Illiteracy rate: Male (% of pop. Aged 15 and over)	64	40	57			
Illiteracy rate: Female (% of pop. aged 15 and over)	92	72	86			
Primary school net enrolment rate (% of 7 to 13 year olds) Male	61	81	67			
Primary school net enrolment rate (% of 7 to 13 year olds) Female	30	63	40			

Note: The nomad population known as "kuchi" are not included and are estimated at 1.3 – 1.5 million.

According to CSO (2003) 22% of the estimated population is urban.

Source: UNICEF and CSO (2003).

- 2.05 Morbidity rates are extremely high: 30% of children under five years of age were reported to have diarrhea during the two-week period that preceded the survey and 19% to have suffered from severe respiratory diseases over the same period. Malnutrition is also a critical issue. Seventy percent of children do not receive timely complementary feeding that can damage their physical and learning capacity irreversibly, and 85% of households consume non-iodized salt. Three percent of children are disabled and 6% are orphans.
- 2.06 Preventive health is lacking as demonstrated by low vaccination rates especially in rural areas, and poor access to potable water. Routine immunization coverage (Diphtheria, Tetanus, Pertussis DTP3) is estimated at 30% (23% in rural areas). Inaccessibility to health centers, hospitals, or doctors that could provide preventive and curative services, as well as lack of medicines including essential drugs, are major contributing factors to the poor state of public health. Forty percent of health facilities do not have female staff, which implies that women are very unlikely to use those facilities. Forty percent of the population report having access to safe drinking water (but this is likely to be a substantial overestimate of actual access to safe drinking water).
- 2.07 Illiteracy is extremely high, with stark provincial and gender disparities. Fifty seven percent of men and 86% of women above 15 years of age are illiterate. Illiteracy is particularly high in rural areas. Despite progress, education is still limited. While the net enrollment ratio in major cities is as high as 80%, it is only 47% in rural areas. Nationally, the female net enrollment ratio is 40% while that of boys is 67%. However, the net enrollment ratio for girls is as low as 1% in some provinces. Missing out on primary education generally has irreversible negative effects on well-being, as there are few "catch-up" and adult-literacy services available.
- 2.08 The serious gender disparities in Afghanistan's social indicators reflect not only the protracted conflict and its impact on women and girls but longstanding historical patterns. A number of efforts to improve gender equity over the past century have been reversed, and the gender issue has been highly politicized, detracting from a focus on the large human and social costs resulting from poor and gender-biased social indicators. The historical context (discussed in Box 2.1), as well as the current political and legal situation for women, need to be fully factored into strategies to improve female social indicators.
- 2.09 Although the size of Afghanistan's population is not known with any degree of certainty, and population growth is hard to predict, it is clearly a major concern for Afghanistan's future. By all indications the current population growth rate is well above two percent per annum, which will lower the benefits to people (in terms of average per-capita income) from any given level of overall economic growth, and increase the burden on social services like education and health. Population growth is likely to be accompanied by accelerated urbanization and associated needs and costs. One key driver of population growth in international experience is low female social indicators.

B. RURAL POVERTY PROFILE

2.10 The 2003 National Risk and Vulnerability Assessment (NRVA) included 1,850 rural villages and some 11,200 households surveyed between July and September 2003. Besides detailed food consumption data, the survey also collected demographic and socio-economic data such as age, education, employment, access to public goods, detailed information on agricultural activities, prevalence of shocks over the previous year, debt, remittances, and participation in social programs. Information on "essential" non-food expenditures (medicine, clothing, taxes, fuel, oil, and education) was collected for three wealth groups in each community (better-off, average, poorer), generating some 5,600 data points for non-food expenditure. While this data-set has some important limitations – most notably it covers rural areas only, and is based on a single survey done shortly after the harvest time when rural people were likely to be consuming more food than at

other times of the year – nevertheless it marks a major advance in our knowledge and provides important insights into rural poverty in Afghanistan.

Box 2.1: Gender in Afghanistan - A Politicized Issue

Throughout the 20th century, the debate on women's rights and their role in Afghan society has been closely interlinked with the national destiny. Women not only carry the burden of symbolizing the honor of the family, but often are seen as embodying the national honor and aspirations as well. Gender has thus been one of the most politicized issues in Afghanistan over the past 100 years, and attempts at reform have been denounced by opponents as un-Islamic and a challenge to the sanctity of the faith and family. In 1929, the reformist King Amanullah's government was overthrown soon after he tried to impose social reforms, including the abolition of purdah (separation and veiling of women) and establishment of coeducation. It took another 30 years before then-Prime Minister Mohammad Daoud in 1959 officially abolished purdah. Starting in the late 1970s, leaders of the Communist government pushed new reforms including abolition of the "bride-price" and forced adult education for women, fueling opposition to the Communist regime and Soviet occupation. When the regime finally collapsed in 1992 and a loose coalition of Mujahidin parties was installed in Kabul, decrees instructed women to observe hijab - covering of the head, arms, and legs. During the years of conflict, legitimate concerns about women's security led to the imposition of ever stricter interpretations of socially acceptable female behavior, supported by the most conservative reading of the holy scriptures. Despite the rhetoric, women suffered from very serious human rights violations throughout the conflict. While it justified itself on the basis of protecting women, the Taliban regime's retrogressive views on gender resulted in the opposite, as women were not allowed to work or receive even basic education or medical care.

While Afghan women have enjoyed Constitutional gender equality since 1964, the legal system granted differential rights to men and women, although the 1977 Civil Code introduced significant reforms. During the years of conflict and break-down of state functions, the 1977 Civil Law withered away and a largely unreformed Hanafi family law and customary law ruled in practice. The 2003 Constitution states with regard to the functioning of the Judiciary that "whenever no provision exists in the Constitution or the laws for a case under consideration, the court shall follow the provisions of the Hanafi jurisprudence within the provisions set forth in this Constitution." The legal framework guiding Afghan women's lives thus consists of a mixture of civil law, customary law, Islamic (Hanafi and Shia) Law, and traditions all of which stress the complementarities of male and female roles more than their equality. Religious traditions are characterized by ideals of mutual respect and dignity between female and male roles, but these normative complementarities have often been accompanied by more heavy-handed and oppressive practice, with customary law in many cases discriminating against women considerably more than Islamic law.

Afghanistan has signed a number of international human rights treaties and in March 2003 ratified the United Nations' Convention on the Elimination of all forms of Discrimination Against Women (signed in 1980), which will require new legislative and administrative measures. In the meantime, there appears to be a large degree of confusion over the exact rights of women and their legal status, and widespread violations of the most basic rights of women and girls, including physical abuse, under-age marriage, and exchange of girls to settle feuds.

There is growing awareness at all levels of Afghan society that economic and social progress require contributions by all of the country's active and able human resources, including women. But there are serious impediments to "gender mainstreaming" in national reconstruction and development, including limited awareness of what it means, how to apply it, and who to draw upon for support. With gender issues having been highly politicized during the past 100 years, soliciting or addressing the interests of women runs the risk, once again, of being seen as an imposed "Western" agenda running counter to local traditions. In order to garner significant public support for policies promoting gender equity, the discourse needs to be shifted from the religious to the social domain — and such policies must be seen as not running counter to Islam. This challenge can only be met through close collaboration with religious and legal experts, with professionals in line ministries and civil society organizations across the various sectors of society.

The voice and initiative for making improvements needs to come from women (and men) within Afghan society. In this context it is encouraging that the Government has provided significant leadership roles for women, including the appointment of three women ministers, 14% women representatives in the first Loya Jirga, and women's participation in the constitutional drafting commission, the Judicial Commission, and the Electoral Body. A further important step was taken by the Constitutional Loya Jirga in December 2003, which provided for equality between women and men before the law, and allocated to women a minimum of two seats per province in the Lower House and half of the one-third membership of the Upper House selected by the President. In total this will secure for women at least a 25% share in the National Assembly. Women are already exercising their right to participate in local and national level politics, including through the National Solidarity Program where women at par with men elect (and can be elected to) Community Development Councils. As far as national politics is concerned, although the ongoing voter registration has been hampered by lack of security and resources (disproportionately affecting women), women nevertheless comprise 40% of the total number of voters registered for national elections, but there is great regional variation.

2.11 A standard approach to identifying characteristics associated with poverty is to divide the sample of households surveyed into "quintiles" – i.e. five groups each comprising 20% of the sample – based on a selected indicator of welfare. Here we use total food and essential non-food

expenditure per-capita as the welfare indicator. Some of the most salient characteristics by quintile are shown in Figure 2.1 and are discussed below, while a more complete set of characteristics is listed in Table A3 in the Statistical Appendix.

2.12 Expenditure. As seen in Figure 2.1, average per-capita (food and basic non-food) expenditures rise from US\$66 per annum in the first (poorest) quintile to US\$301 in the fifth (least poor) quintile, with an average of US\$165 for the sample as a whole. The biggest gap – more than 50% – is between the fifth and fourth quintiles. About 21% of households did not consume 2,100 calories per person per day – a commonly-used indicator of caloric sufficiency in food consumption. Since the survey was carried out in the summer right after a bumper harvest, it would be expected that the year-round average percentage of households in this situation would be higher. Hence this represents a lower bound on the estimated rate of insufficient calorie intake. As expected, poorer families more often report difficulties in satisfying their food needs. Dietary diversity is also strongly correlated with poverty, with the households in the poorest quintile consuming a small number of food items and getting most of their calories from wheat.

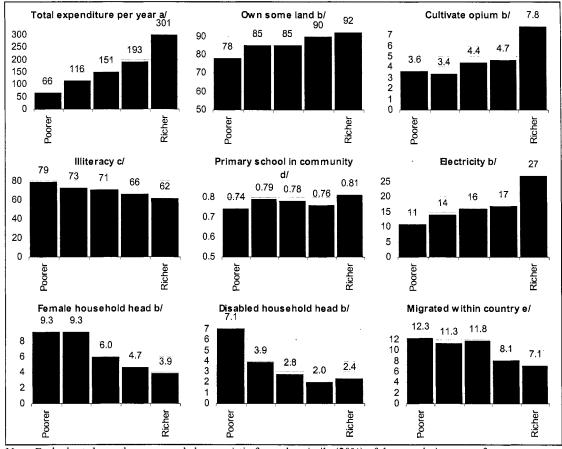


Figure 2.1: Selected Correlates of Rural Poverty (by quintiles)

Note: Each chart shows the concerned characteristic for each quintile (20%) of the sample in terms of average per-capita expenditure (food plus basic non-food), starting with the poorest 20% at left and moving up to the richest 20% at right. a/ US\$ per year; b/% of households; c/% of household heads; d/ Average (0 = school more than 1 day travel away; 1 = school in village); e/% of household heads that have migrated within country over the past five years.

Source: Table A3, Statistical Appendix.

2.13 <u>Welfare</u>. On average, households do not perceive their welfare to have improved by very much over the last 12 months. This is somewhat surprising as the economy and particularly

agricultural production grew considerably during this period with the return of normal rainfall (Chapter 1). Households' perception of welfare improvement is positively correlated with percapita expenditures, however (see Table A3). Family size declines slightly as average per-capita expenditure rises, reflecting primarily that better-off households have relatively fewer young children or elderly people in the household. Households in the highest quintile tend to own their home more than those in the bottom quintile (93% versus 76%). Also, the number of persons per room decreases as per-capita expenditure rises.

- 2.14 <u>Land and opium poppy</u>. The proportion of households who own some land is high and increases with per-capita expenditure from 78% in the lowest quintile to 92% in the highest quintile (Figure 2.1). The relationship between per-capita expenditures and amount of land owned, and whether it is irrigated or rain-fed, is not very clear, however (Table A3). A significant proportion of households (4.8%) report cultivating opium poppy, and the ratio tends to rise with per-capita expenditure (Figure 2.1). However, households appear to under-report cultivating poppy. Scaled up to cover the whole population, the survey would suggest that around 103,000 households cultivate poppy on a total area of 24,000 hectares, which is below the 264,000 households reported by UNODC to cultivate poppy on 80,000 ha (see Chapter 7). Moreover, the survey does not provide data on the large number of wage laborers who work on poppy cultivation and harvesting.
- 2.15 <u>Education and literacy</u>. Although illiteracy is high throughout the sample (on average 70% of household heads are illiterate), as shown in Figure 2.1 the proportion is considerably higher for the poorest quintile (79%) than for the highest quintile (62%). While underscoring the magnitude of the task ahead, this pattern is fully consistent with the universal lesson from international experience that basic education is extremely important for development. Most households (78%) lived in villages with a primary school, but there is not a clear relationship between this and percapita expenditure (Figure 2.1). The same is also broadly true of health facilities (Table A3).
- 2.16 <u>Basic services</u>. A relatively small proportion of rural households report having access to electricity (17%), but having electricity is strongly correlated with per-capita expenditures; only 11% of lowest-quintile households have electricity compared to 27% of highest-quintile households (Figure 2.1). This pattern most likely reflects that better-off households do have the option of purchasing a small generator to provide their own power. Most other basic services do not show such a clear relationship (Table A3), because access does not tend to be within the discretion of households even if they have financial resources, and may be related to other factors also correlated with income, such as proximity to an urban area.
- 2.17 <u>Female-headed households</u>. The relationship between average per-capita expenditure and whether a household is female-headed is striking (Figure 2.1). The relatively high percentage of female-headed households in the sample as a whole (6.6%) which is likely to understate the real level for various reasons reflects the direct and indirect toll of more than two decades of conflict. It is striking, however, that the proportion of female-headed households in the two poorest quintiles (9.3%) is more than double the level in the highest quintile (3.9%). This phenomenon highlights the gender dimension of Afghanistan's development challenge and most probably reflects that female-headed households in many cases have lost or do not have a very important human asset (working-age male) and the severe restrictions against women working outside the household in many rural areas, as well as women's lower human capital (particularly education).
- 2.18 <u>Disabled household heads</u>. Although the percentage of households reported to be led by disabled persons (3.6%) is lower than in the case of female-headed households, the relationship with per-capita expenditure is just as striking (Figure 2.1). In the poorest quintile 7.1% of households are disabled-headed, whereas the figures are 2% and 2.4% for the fourth and fifth quintiles, respectively.

- Internal migration. Whether the household head migrated within the country over the past five years is negatively correlated with per-capita expenditure. The average for the sample as a whole is 10.1%, but for the poorest quintile it is 12.3% and for the richest quintile only 7.1% (Figure 2.1). Internal migration may be capturing two phenomena, both associated in different ways with poverty: (i) displacement due to conflict, i.e. Internally Displaced Persons (IDPs), which entails a wholesale loss of assets, livelihoods, and social networks; and (ii) internal migration in search of opportunities to earn incomes elsewhere in Afghanistan. (i) reflects a "shock" associated with conflict that makes people poorer than they were before, whereas (ii) may be associated with being poor in the first place poorer households have a strong incentive to migrate in search of labor and livelihood opportunities, as a coping mechanism. The available data do not allow us to disentangle these two possible explanatory factors. In the case of Afghan refugees who have returned from other countries over the past five years (10.5% of the sample), refugees from conflict have similarly been mixed together with economic migrants. However, there is no systematic relationship between this characteristic and per-capita expenditure (Table A3).
- 2.20 <u>Remittances</u>. The proportion of households who receive remittances increases with percapita expenditures (Table A3). Lower quintile households tend to receive remittances from neighboring Pakistan and Iran while households in the higher quintiles tend to receive them from farther away. The absolute level of remittances increases with household expenditures while the ratio to expenditure decreases with household expenditures, indicating that remittances are more important in relative terms for the livelihood of worse-off households.

C. DETERMINANTS OF RURAL POVERTY

- 2.21 The profile of poverty in rural Afghanistan sketched out above has potentially important implications for policies and programs to reduce poverty. However, it is necessary to take the analysis further in order to derive more robust and reliable policy implications. The analysis based on quintiles has been "bivariate" whereby the relationship between each of a number of different household characteristics and the poverty indicator (per-capita expenditure) is looked at individually. However, it is likely that some of these characteristics are reflecting the influence of other characteristics, thereby clouding the underlying relationship (or lack thereof) between the characteristic concerned and poverty. For example, poorer households tend to be disproportionately headed by females and by illiterates, as compared with the sample as a whole. But since education and literacy levels among women in Afghanistan are much lower than for men, it is possible that the reason female-headed households tend to be poorer is not primarily because they are female-headed per se, but rather because being female is associated with a higher degree of illiteracy. Thus a "multivariate" analysis is necessary whereby different characteristics are simultaneously compared with the poverty indicator in an effort to distill their separate effects.
- 2.22 Based on a multivariate regression analysis,² rural poverty in Afghanistan is clearly associated with lower levels or constrained use of key variables, including education, occupational activity, physical assets, basic services, and remittances, as well as with certain household characteristics (female-headed, larger households, etc.). The full results of the technical analysis are presented in the Statistical Appendix (Table A4). The main findings are summarized below:
- i. The data appear to show significant geographical differences in rural poverty. Other things equal, per-capita expenditure in the Western region is 29% lower, in the Central

17

² Log of per-capita expenditure is regressed on a number of key variables considered to be at least somewhat exogenous to households' decisions. It is important to note the limitations of this analysis. It is restricted to rural areas. Second, it does not capture the dynamic impact of certain causes of poverty over time. Third, the analysis is limited by the variables available at the household level from the survey. Finally, any interpretation of the included variables as having a causal effect on poverty should be treated with some caution.

region 16% lower, and in the Eastern region 12% lower, as compared to the Southern region. These findings need to be investigated further, as some of them (e.g. the relative wealth of the Northeast – indicated as the best-off region in the analysis by a slight margin over the South – and the apparent poverty in the West) do not appear to coincide with traditional patterns. It is possible that regional patterns are reflecting the location of opium poppy cultivation, which is concentrated in the South and Northeast. Further work is required before deriving significant policy implications, however.

- ii. Large households and those with more young children and elderly tend to be poorer. Keeping all other factors constant, the presence of one additional member decreases percapita expenditure in the household by 3%. Each additional child under five also decreases per-capita expenditure by 3%, while each member over 65 years decreases per-capita expenditures by 4%. This is similar to the bivariate patterns in the poverty profile.
- iii. Female-headed households tend to be poorer (but not households with a higher share of women). Per-capita expenditures for female-headed households tend to be 14% lower than for households headed by a male (and this is separate from the impact of household head's illiteracy which is a separate variable in the analysis see Table A4). Thus female-headed households could be used as a proxy for targeting poverty interventions. However, households with a larger presence of women do not tend to be poorer, which may suggest that with a male household head, women can provide important complementary skills for income generation (e.g. handicrafts which can be sold on the market by the household head) and therefore do not pay a penalty as compared to other households.
- iv. Domestic migration (including internal displacement) is associated with greater poverty, but not return from abroad. Per-capita expenditures for households whose heads have migrated within the country over the last five years tend to be 7% lower than for households who have not migrated. This suggests that poverty interventions could be designed to target this group. Households that have returned from abroad do not seem to be significantly poorer. However, a quintile regression analysis reveals that grouping all returnees from abroad together misses some important differences among them. For high-performers (those whose per-capita expenditures are higher than expected given their characteristics), returning from abroad generates a higher level of expenditure, while low-performers (whose per-capita expenditures are lower than expected given their other characteristics) seem negatively affected by their return. Thus programs for returnees need to be carefully designed to reach the low-performing group.
- v. **Education levels are closely linked with poverty**. When the household head is literate, per-capita expenditure is 7% higher than when he/she is illiterate, other things equal. The education level of the household head is one of the most critical factors in determining poverty status, although two-way causation may be at work (i.e. richer households may be better able to educate their children).
- vi. Differences in access to basic service facilities are not a strong determinant of poverty. Access to electricity is correlated with higher levels of per-capita expenditure, although the direction of causality is probably reversed since most electricity in rural areas is provided by personal generators. The presence of a secondary school is also correlated with higher expenditures, but a secondary school may serve as a proxy for closeness to urban centers. Access to other services (water, market, transport, primary school, and health facilities) is not significantly related to poverty. However, a quintile regression analysis reveals that access to clean water and a permanent food market has a positive effect on better performing households and a negative effect on worse performing households. This suggests that only better performing households translate access to these basic services into higher levels of expenditure and well-being.
- vii. Farming characteristics are significant determinants of rural poverty. Land ownership has a positive impact on per-capita expenditure, whereas sharecropping or agricultural wage

- labor tends to be associated with greater poverty. Land ownership and rural contractual arrangements often reflect imperfections in other markets (credit, labor, etc.).
- viii. Except for disease, shocks over the last 12 months have little impact on poverty. However, lumping all households together hides some important differences among them. A quintile regression analysis reveals that insecurity and violence, return of refugees, and the occurrence of a drought have significant negative effects on low performing households. This suggests that actions to mitigate these shocks could be effective components of a poverty reduction strategy.
- ix. **Poppy cultivation is correlated with higher expenditures.** The possible implications of this result need to be treated with caution however. Opium poppy eradication may affect negatively the livelihoods of many rural poor engaged in opium production, including the large numbers of wage laborers involved (see Chapter 7).
- x. Sickness of a household member has a negative impact on per-capita expenditures. This suggests the need to design and implement an adequate safety net to provide affordable basic health services to the population and to the poor in particular. The counterintuitive significant positive effect of livestock disease on per-capita expenditure probably is reflecting that those who were severely affected by livestock disease had large herds and were therefore richer families.
- xi. External remittances help alleviate poverty. Remittances ease households' budget constraints and are associated with higher per-capita expenditures. About 15% of the rural population receive remittances which represent about 20% of their expenditures on average (Table 2.3). The percentage of recipients is lower in the lowest quintile (10%) but remittances represent a larger proportion of their expenditures (about 30%).
- Although these findings are preliminary and will be further developed and refined, they have policy and budgetary implications for the poverty reduction strategy that the Government will be developing (Chapter 3), and for social protection in particular (Chapter 9). Basic education and health are clearly very important for poverty reduction and (especially health) for social protection. Targeting of female-headed households, households headed by disabled persons, and IDP households in poverty reduction programs appears to make good sense, whereas many (though not necessarily all) returning refugees tend to be better-off than the rest of the rural population. Further work is required to assess regional patterns of poverty and their implications for poverty reduction strategy, which could be important. The role of opium in rural households' welfare needs to be better understood, including wage labor on poppy cultivation and harvesting which micro-level studies indicate is an important source of income for the rural poor. And the importance of remittances in the coping strategies of many rural households is confirmed.

3. TOWARD SUSTAINED GROWTH AND POVERTY REDUCTION

- 3.01 The Government has set ambitious targets for growth and human development, reflecting the country's need to make up for a quarter of a century of conflict. Securing Afghanistan's Future (SAF) outlines a scenario with average annual growth of 9% for non-drug GDP during the medium term, with income per capita rising to US\$500 in 2015.\(^1\) This scenario is underpinned by an investment program of US\$25.6 billion over seven years (with external assistance requirements, including for recurrent expenditures, of US\$27.6 billion). The SAF report is equally ambitious in targeting large improvements in social indicators, in line with the Millennium Development Goals. The gross primary school enrollment rate is targeted to rise from 54% (40% for girls) at present to 100% for boys and girls by 2015. The under-five mortality rate is targeted to decline from 172 to 130 per 1,000 live births, the infant mortality rate from 115 to 55 per 1,000 live births, and the maternal mortality rate from an estimated 1,600 per 100,000 live births to 205.
- 3.02 Indeed, robust, sustained economic growth is essential for Afghanistan to secure peace and improve human development. First, it is a necessary condition to get out of deep poverty and therefore the central element of a poverty reduction strategy. Second, growth is crucial for state-building and political stabilization (Chapter 4). Economic growth impacts positively on security, by creating revenues for the Government to build police and army forces and by providing people with more of a stake in society. Economic growth will also generate viable alternatives to opium production (Chapter 7). Finally, economic growth creates revenue potential, which if tapped in a transparent and non-distortionary way through effective taxation, will generate the domestic fiscal resources that will enable Afghanistan over time to become financially self-sufficient and to provide effective services to its people another key factor in poverty reduction (see Chapter 8 on social service delivery). Thus the key development challenge for Afghanistan is to put in place the institutions, policies, and services that will generate sustained, broad-based economic growth.
- 3.03 As noted in SAF (2004, p. 7), in addition to the level, the quality of economic growth will be critical: "The quality of growth is very important. What is needed is growth with improving social indicators (reflecting investments in human capital) and without a significant deterioration in income distribution. This ensures continuing broad consensus around the policies and decisions needed to create the enabling environment for economic growth. In the Afghan context, growth needs to be labor-intensive, sustainable macro-economically and financially, and environment-friendly and conducive to social development. Growth also needs to be reasonably well-balanced ethnically and regionally in order to avoid exacerbating political tensions among different groups and regions." On this basis, growth will enable and fully support poverty reduction.
- 3.04 This chapter outlines a strategy for growth and poverty reduction, based on the NDF and SAF. Section A summarizes the Government's growth and poverty reduction strategy, provides a conceptual framework, and discusses the four key elements of growth strategy and further elements of a poverty reduction strategy. Section B summarizes implementation priorities and risks.

A. GROWTH AND POVERTY REDUCTION STRATEGY

3.05 The Government's development strategy is presented as a development vision in the NDF, further articulated in the SAF report, and embodied in the twelve national development programs of the NDF (Box 3.1). The NDF and SAF are anchored in three "Pillars" of development: (i) human

¹ The scenario is based on a natural population growth rate of 1.9% per annum, to which was added the estimated impact of return of refugees. This may be an underestimate, and moreover the population growth rate could further increase if health interventions are successful and begin to reduce mortality rates. Higher population growth and a rapid pace of urbanization would increase overall growth and investment requirements.

capital and social protection, (ii) physical infrastructure and natural resources, and (iii) private sector development, including security and rule of law and public administration reform and economic management. The NDF also emphasizes three cross-cutting themes: (a) governance, financial management, and administrative reform, (b) human rights, security, and rule of law, and (c) gender. The Government's holistic vision and broad development strategy provide a solid foundation for specific strategic directions and programs discussed later in this chapter, which can be organized around conceptual frameworks for poverty reduction and for growth strategy.

To underpin the implementation of the NDF, the Government put forward six National Priority Programs (NPPs) in late 2002 as the "vehicle for promoting its development vision to mobilize national capacity to manage its own policies and programs in a manner accountable to the public, and in partnership with the international community." The goals of the NPPs are (i) to unite Government, donors, the private sector, NGOs, and civil society around national policies; (ii) to create efficiency, accountability, and transparency in public spending; (iii) to enable resources to be allocated for large national programs, as opposed to smaller and less efficient projects; (iv) to enhance the leadership and ownership of Government and Ministries in the reconstruction process; and (v) to enhance provincial equity in national program execution. Progress in implementing some of the programs, notably the National Emergency Employment Program and National Solidarity Program, has been impressive. At the Berlin Conference, the Government announced an additional seven NPPs (listed in Table 3.1 below). However, the current experience with implementation highlights some risks. For example, the capacity to oversee implementation of the ASP is substantially overstretched. The National Transport Program has not been implemented by the Ministry of Public Works as originally planned, but rather through an ad hoc Government and donor committee. Thus while the NPP approach has merits particularly if fully incorporated in the national budget, there are a number of concerns that need to be addressed. These include the risks related to the creation of Program Management Units (PMUs) as executive bodies reporting the relevant National Steering Committee. PMUs could become part of a second, far better paid, and more highly skilled civil service (see Chapter 4), which would be unsustainable, siphon away part of the limited pool of professional Afghans, work in parallel with (and thereby weaken) line ministries, and inadvertently undermine administrative and civil service reform efforts.

Table 3.1: National Priority Programs						
Priority National Program	Lead Ministry					
Six Initial NPPs						
National Transport Program	Ministry of Public Works					
Afghanistan Stabilisation Program	Ministry of Interior					
National Emergency Employment Program	Ministry of Rural Reconstruction and Development					
National Solidarity Program	Ministry of Rural Reconstruction and Development					
National Irrigation and Power Program	Ministry of Light and Power					
Feasibility Studies Unit	Ministry of Finance					
Seven	n New NPPs					
National Agriculture Program	Ministry of Agriculture and Animal Husbandry					
National Skills Development and Market Linkages	Ministry of Education					
Program						
National Urban Program	Ministry of Urban Development and Housing					
Private Sector Development Program	Ministry of Commerce					
National Vulnerability Program	Ministry of Martyrs and Disabled					
National Urban and Rural Water Program						
National Justice and Rule of Law Program	Ministry of Justice					

CONCEPTUAL FRAMEWORK

3.07 Opportunity, empowerment, and security. Poverty in Afghanistan is, as much as or even more than in other countries, multi-dimensional. It can be broadly defined to encompass issues related to opportunity, empowerment, and security (see *World Development Report 2000/2001*). Insecurity in Afghanistan has a very real, physical meaning for Afghans, especially the poor – their

persons and property are frequently at risk from illegitimate local power-holders. Insecurity also encompasses vulnerability to shocks ranging from natural disasters to serious health problems to the ravages of conflict. Lack of empowerment has meant that the poor in Afghanistan have not only been unable to exercise political power in general (ideally in a democratic political structure) but more specifically have not been able to ensure delivery of adequate basic services to them. This is somewhat different from the situation in many other developing countries, where an existing and reasonably functional state may be unresponsive to, or even misused against, the poor. Thus security and empowerment for the poor are intimately linked with the state-building agenda (Chapter 4) and

Box 3.1: National Program Structure

Pillar 1: Human and Social Capital

- 1.1 Refugee & IDP Return
- 1.2 Education & Vocational Training
- 1.3 Health & Nutrition
- 1.4 Livelihoods & Social Protection
- 1.5 Cultural Heritage, Media & Sport

Pillar 2: Physical Infrastructure and Natural Resources

- 2.1 Transport
- 2.2 Energy, Mining, & Telecommunications
- 2.3 Natural Resource Management
- 2.4 Urban Management

Pillar 3: Security and the Private Sector

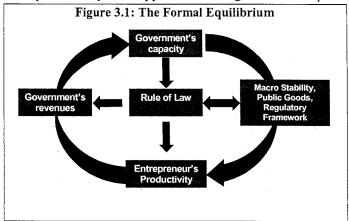
- 3.1 Trade & Investment
- 3.2 Public Administration Reform & Economic Mgmt
- 3.3 Justice
- 3.4 National Police, Law Enforcement & Stabilisation
- 3.5 Afghan National Army (ANA)
- 3.6 Mine Action Program for Afghanistan (MAPA)

service delivery (Chapter 8). The third component of poverty, lack of opportunity, is at the heart of the growth agenda and also encompasses building human capital, physical assets, and livelihoods.

3.08 Breaking out of the informal equilibrium. Many of the most important constraints to sustained, broad-based economic growth in Afghanistan are part of the confluence of factors that have generated the "informal equilibrium" described in Chapter 1 (see Figure 1.3). These include: (i) insecurity and lack of rule of law, one of the most serious deterrents to business growth and longer-term investments; (ii) regulatory burden and corruption - although the Government has a pro-private sector policy orientation and has pursued trade and tax reforms, there is still excessive red tape in obtaining permits of various kinds, land allocations, and the like; (iii) unavailability of key support services for the private sector, ranging from essential infrastructure (power, roads, serviced land, water) to finance, insurance, business support services, agricultural extension and marketing, etc.; and (iv) the lack of a framework and infrastructure for standards, quality assurance, measures, testing, etc., which will be critical for export development. All of these constraints shift incentives toward the informal sector, inhibiting the emergence of larger, efficient, and potentially internationally competitive businesses. They especially hinder export growth, international competitiveness, and productivity growth based on use of increasingly advanced technology which require activities to be in the formal sector for at least part of the value chain. These constraints are compounded by the lack of skills and capacity, managerial as well as technical, available in Afghanistan. And in the informal equilibrium, businesses tend not to gain the experience or build the capacity needed to operate effectively in the formal economy - one of the many self-reinforcing aspects of the informal equilibrium.

3.09 The "formal equilibrium" (Figure 3.1) is a convenient conceptual framework to illustrate the changes needed to increase entrepreneurs' productivity and support sustained growth and export

development. It emphasizes the importance of security and rule of law, effective state functioning providing macroeconomic stability and essential public services, and an enabling environment for the private sector achieved through regulatory and structural reforms. Stronger capacity in the government will enable it to improve security, enforce the rule of law, and provide macroeconomic stability and public services. This in turn will provide more incentives for businesses to "go formal" and, among



other things, pay taxes, enabling further strengthening of government capacity, and so on. The formal equilibrium concept does not mean that the entire economy would become formalized, let alone quickly – there would always be a sizable informal component. But unlike at present, there would also be a sizable, dynamic formal sector. Going formal does not necessarily imply large scale – although some of the most successful enterprises would become large, Afghanistan's business landscape will continue to be dominated by small and medium-sized enterprises which need to be supported as an integral part of the private sector development strategy (see Chapter 5).

MAIN ELEMENTS OF GROWTH STRATEGY

- 3.10 In essence, the Government's strategy for rapid, sustained, broad-based economic growth centers around the development of a dynamic private sector and is anchored in four key elements: (i) improving security through fair and effective enforcement of law and order and building an effective, accountable State, (ii) maintaining macroeconomic stability, (iii) delivering support services (especially infrastructure), and (iv) creating an enabling environment for business activity through regulatory and structural reforms. This strategy appropriately addresses the main constraints discussed above.
- 3.11 The Government has already made a very good start by maintaining macroeconomic stability and initiating some important structural reforms (see Chapter 1), as well as capacity building in the administration (Chapter 4). These very successful and important initiatives need to be complemented by capacity building and delivery of key infrastructural services, by easing the regulatory burden on the private sector (Chapter 5) and reducing vulnerability to corruption (Chapter 4), and most urgently by improving security and strengthening the rule of law (Chapter 4).
- 3.12 Security, rule of law, and state-building. The first and most fundamental requirement to break out of the "informal equilibrium" is to build security, an appropriate legal framework and functioning judicial system, effective law enforcement mechanisms, and a capable and effective State (Chapter 4). In the medium term, the stability, security, and prosperity of Afghanistan will depend on the ability of the State to raise the resources needed to fund the provision of necessary public services (Chapter 4 and 8). In the SAF report, the Government stated its intention to cover its wage bill in five to six years time, and its entire recurrent budget in nine to eleven years time. Over the last two years, it has already achieved a significant increase in revenues. Additional progress to mobilize resources will depend on (i) the security situation and administrative capacity of the Government, and (ii) the structure of the economy (Chapter 4). Security sector reform is critical, and this component will also need to include reintegration of disarmed combatants.

Government capacity building is underway and needs to be accelerated, on a sustainable basis. Progress in strengthening and reform of the judiciary, which has lagged, will be crucial.

- 3.13 Building on informal institutions to create formal institutions is a promising option for moving toward a functioning legal system. Adequate property rights, for instance land titles, enhance the value of assets because, with appropriate institutions for property disputes, they can be used as collateral for credit and facilitate a longer time horizon on the part of their owners. As shown by the work of Hernando de Soto in *The Mystery of Capital*, existing practices can guide the formal definition of property rights in Peru 276,000 small entrepreneurs voluntarily recorded their business because formal regulations were adapted to informal practices. In Africa, on the contrary, attempts to impose a system of formal land titles failed by running into conflict with traditional arrangements: since lenders knew the new system would be opposed by communities, the expected benefits in terms of financial development did not materialize. Rural land tenure issues in Afghanistan are discussed extensively in Wily (2003) and are summarized in Box 6.3 of Chapter 6.
- Macroeconomic policy framework. A stable macroeconomic framework is very important to sustain growth and shift incentives toward the formal sector. The Government intends to sustain recent achievements in fiscal, monetary, and exchange rate management (conservative monetary policy, light management of the exchange rate, no-overdraft rule, prudent debt management) and deepen budget and public administration reforms (Chapter 4). The Government is committed to develop a multi-year fiscal framework to manage effectively its fiscal policy. More generally, the policy framework will need to be responsive to potential shocks affecting the economy (see the discussion of macroeconomic risks at the end of this chapter). Also, in the short run a key challenge for macroeconomic management is the size of the informal economy itself. Monetary policy is weakened because the informal economy does not rely on the banking system, which suggests the need for some monitoring of the hawala system. Moreover, the policy mix can be inadequate if based on incorrect information from national accounts or employment data that poorly reflect the informal economy, which suggests that the policy mix should be very neutral.
- 3.15 <u>Provision of support services</u>. The third element of the strategy, effective delivery of services required by the private sector, improves productivity and provides incentives for parts of the informal economy to "come out into the open". Infrastructure, business services, and R&D have significant externalities in terms of increasing entrepreneurs' productivity:
- i. Infrastructure services augment inputs available to entrepreneurs (more water through irrigation, more and cheaper seeds, more inputs available through roads, more power) and thus improve production efficiency. They also enlarge markets (through roads, airports, telecommunications) and therefore have a similar effect to a reduction in trade barriers. While some of these services can be used by informal activities (telecom services for instance have quickly developed), others require investments or registration (e.g. with the power company) that tend to self-select formal activities. A program of public investment is outlined in the Government's development budget based on the SAF report. Issues related to selected infrastructure sectors are discussed in Chapter 5.
- ii. A second important category of support services is **business services** (see Chapter 5). These are delivered by the private sector, but public policies should facilitate their development. Development of the financial sector provides important incentives for the formal sector to develop, as do mechanisms to reduce investment risks, like risk guarantees provided by MIGA.
- iii. A third category of public goods is **research and development**. For Afghanistan the priority is to adapt and adopt existing technologies (see Chapter 6 on agriculture). The rate of global technological progress is very rapid, and Afghanistan should exploit the opportunity to make use of the most efficient modern technologies suitable for the country.

- 3.16 <u>Enabling Regulatory Framework and Structural Reforms</u>. A fourth element of the growth strategy seeks to improve the enabling environment to set clear rules for entrepreneurs and not require them to go through endless steps in the bureaucracy to comply with these rules. Regulatory and structural reforms can be classified in five groups (Table 3.2). Two key issues affecting all of these areas are the excessive complexity and non-transparency of regulations and the limited administrative capacity to provide fair and effective enforcement (see Chapter 4).
- i. The **labor market** is regulated by a Labor Code drafted in the 1970s, whose provisions covering hiring and firing, applicable only to firms with more than 20 employees, are rather light. Moreover, in the absence of Government capacity these provisions are not enforced.
- ii. Reforms in the **product and financial markets** are discussed in Chapter 5 (and in Chapter 6 for agriculture). State direct interventions in the economy are very limited there are almost no price restrictions, virtually no controls applying to foreign exchange transactions, payments, and capital movements, and state-owned enterprises are mainly defunct but regulations remain numerous and potentially costly, discouraging formalization.
- tax reforms have also been initially focused on customs, the main source of revenue, broader tax reforms have also been initiated (see Chapter 4). New tax policy reforms have been enacted in 2004 (a final wage withholding tax on higher income employees, an improved income tax regime, a streamlined business establishment tax, a tax on a limited range of services consumed by high income earners, a rent tax, a land tax, and an airport departure tax). Tax administration is being modernized, which will give more clarity to taxpayers. The Ministry of Finance is creating a "Large Taxpayer Office" in Kabul to focus on revenue collection from the top 100 tax-paying entities. In addition, there are plans to create units in the provinces, reporting directly to the Ministry in Kabul, for medium-sized taxpayers. The Government intends to modernize the tax code in 2004/05.
- iv. **Customs reforms** have been initiated with the adoption of a reform package in 2003 (see Chapter 1). Implementation of customs administration improvements is underway. The Government is now reviewing the customs code.

	Table 3.2: Structural Reforms							
Reform Area	Recent Reforms	Issues	Government's Plan					
Labor market	None	Labor Code from the 1970s; no enforcement capacity	Labor Code being drafted					
Product markets	No price restrictions Revision of the Investment	Large but mainly defunct state-owned enterprise sector	Mining and Petroleum Laws being drafted					
(Chapters 5 and 6)	Law (including amendments in 2004 to eliminate tax holidays)	Significant, disparate set of laws and regulations	Commercial Code, Trademark Law under revision Reform of state-owned enterprises					
Financial market (Chapter 5)	No restrictions on exchange rate and financial flows Banking Law and Central Bank Law passed in 2003	Licensing process started and resolution for state- owned banks ongoing	Dissolve or merge state-owned banks without licenses Strengthen Central Bank's supervision function					
Tax (Chapter 4)	Tax package approved	Need to increase revenues in an efficient manner	Tax policy and administration reforms					
Trade	Reform of import tariffs New or adjusted trade agreements with Pakistan, Iran, Tajikistan, India, US, and the EU Joined the World Customs Organization	Customs Code obsolete	Customs Code under revision Work towards WTO accession					

Source: based on the Afghanistan Commercial Law Project, updated from March 2004 from the Center for International Management Education (CIME), IMF and World Bank reports.

3.17 Structural reforms, as well as other elements of the strategy outlined above, are in particular necessary to encourage growth of trade, both within the region and globally, which will be vital to

the expansion of market opportunities, and therefore for growth and poverty reduction. Capitalizing on Afghanistan's position as a "land bridge" for trading within the region, and promoting its wider integration in the formal global economy, will require continuing policy and institutional reforms, with emphasis on trade facilitation. Afghanistan has already made significant progress in reforming its trade and investment regime. Nevertheless, official regional trade flows between Afghanistan and its neighbors remain relatively small, comprising only 11% of all exports in 2002, the rest being traded globally (World Bank, 2002). Informal trade flows with Pakistan and other countries are quite considerable however. Currently, trade logistics remain very difficult and costly, combined with a difficult security environment which encourages informal and illicit trading patterns. Hence streamlining Afghanistan's transit links with both regional and non-regional trading partners would reduce transport-related trade costs and facilitate the growth of economic activity and incomes in Afghanistan and its neighbors. Problems of market access depend not only on formal trade barriers but also on barriers to efficient trade logistics and weaknesses in the operation of market institutions. The implementation of the newly approved tariff schedule as well as improving the capacity of the customs service, harmonizing customs procedures, and improving customs valuation, are all vital aspects of enhanced trade facilitation. Given its potential significance, regional trade deserves special attention in bilateral discussions and multilateral fora, such as the Economic Cooperation Organization (ECO), which along with Afghanistan and its neighbors includes Azerbaijan, Kazakhstan, Kyrgyz Republic and Turkey. The March 2004 ECO Conference held in Kabul demonstrated a closer relationship between Afghanistan and other ECO members.

SOME ADDITIONAL ELEMENTS FOR A POVERTY REDUCTION STRATEGY

- 3.18 Economic growth is expected to increase opportunities for poor people. Its impact in this regard will depend on whether and to what extent growth helps the poor to build their assets, through investing (and repaying debts) from their own incomes, and accumulating physical capital like livestock. Improvements in opportunities for poor people will also require building their human capital (education, health, training, etc.), developing community asset-building programs (notably NSP), financing assets through micro-credit (the Micro-finance Support Facility of Afghanistan or MISFA), etc. The economic role of women should be enhanced in the interest of both broad-based growth and poverty reduction. To empower poor people, these elements need to be complemented with the development of participatory institutions (as started with the elected Community Development Councils, part of the NSP). Finally, poor people should benefit from security improvements, which in any case are key to economic growth.
- 3.19 Asset building on the part of the poor is expected to be a very important outcome of economic growth and needs to be supported by a range of well-targeted, cost-effective programs, some of which like micro-finance support both growth and poverty reduction. Public works employment programs and other income generation programs can help the poor preserve and over time build physical assets, enhancing their opportunities for progress (see Chapter 9). Sector development programs e.g. in agriculture can play a significant role in this regard, both directly (for poor farmers) and indirectly (through stimulating demand for agricultural wage labor).
- 3.20 Human capital building by the poor, primarily through adequate levels and quality of basic education and health services, is critical for poverty reduction, as emphasized in the NDF. While the financial resource requirements for social services are detailed in the SAF report, Chapter 8 focuses on service delivery issues and ways forward to ensure adequate accountability for performance in service delivery.
- 3.21 Social protection (Chapter 9) is another key element of a poverty reduction strategy in particular safety net programs for the extreme poor and those unable for various reasons

(remoteness, disability, female-headed households, etc.) to fully take advantage of opportunities created by economic growth.

3.22 A final important element is consultation. A good poverty reduction strategy is not only technically and economically sound – it needs to be fully "owned" by the poor as well as by other stakeholders in the society. In this regard, the role of civil society groups, including the private sector, to identify key policy, institutional, and infrastructure constraints, as well as to suggest ways forward, will be vital to establishing a poverty reduction strategy that clearly identifies the problems that it seeks to address and builds ownership across the society. The role of both national and international NGOs in this process will be very important for enhancing ownership. The Government is planning to engage in extensive consultations with different segments of society as it develops its Poverty Reduction Strategy, a process targeted to reach a first stage of completion with the preparation of an Interim Poverty Reduction Strategy Paper (I-PRSP) early in 2005.

Box 3.2: Refugee Return and Remittances

During the past 25 years, more than 30% of the Afghan population has been externally or internally displaced (with over three million Afghans in Pakistan and 2.3 million in Iran). While this has taken a heavy toll in terms of human suffering and disruption, displacement has fostered a highly integrated regional labor market with remittances a substantial source of income for families that remain in Afghanistan. Remittances from Pakistan, Iran, North America, Europe and parts of Australasia remain a central element of Afghan households' coping strategies (Chapter 2). In 2003, 17% of a sample of rural Afghan households reported having a household member who had emigrated in the previous year.

Although 2.4 million Afghans have now been repatriated (1.8 million from Pakistan and 600,000 from Iran) and 600,000 IDPs have returned home, an estimated 3.4 million Afghans still remain outside the country (largely in Pakistan and Iran), and approximately 200,000 IDPs remain uprooted within Afghanistan. In many provinces, security conditions are not yet sufficiently stable to expedite the return of large numbers of refugees. Many families who left Afghanistan years ago tend to seek reintegration in an urban setting, as they have become cut-off from their land and social relations.

Finding solutions for the remaining refugee populations represents a complex and continuing challenge. From a socioeconomic point of view, there is still considerable uncertainty about the volume of remittances, the economic opportunities for refugees in their host country, and growth in Afghanistan. From a political economy point of view, there is also uncertainty regarding stability in Afghanistan, while neighboring Pakistan and Iran are looking for nearterm solutions to stabilize their own political economy.

During 2005, the trilateral agreements with Pakistan and Iran will lapse, and the longer-term status of remaining refugees (probably to be given the status of economic migrants) will need to be clarified.

B. IMPLEMENTATION PRIORITIES AND RISKS

NEAR TERM OPTIONS FOR MOVING FORWARD

- 3.23 The Government's twelve national priority programs, presented in April 2004, include a number which will promote sustained economic growth via the formal equilibrium, directly or indirectly. For example, the Afghanistan Stabilization Program will enhance the Government's presence and capacity on the ground in the provinces and districts, and the National Accountability and Rule of Law Program will encourage compliance with transparent competitive procedures, enhance fiduciary safeguards, and promote rule of law. In addition, three complementary opportunities can be seized to move forward the growth agenda: (i) importing resources, (ii) harnessing the existing dynamism of the informal sector to generate continuing growth, and (iii) instituting reforms first in specific localities.
- 3.24 **Importing resources** is a way to overcome the lack of human, technical, and financial capacity in the country in the short run. This includes (i) aid and technical assistance, as well as military and police assistance, from bilateral donors and multilateral agencies; (ii) imports of goods and services; (iii) foreign direct investment by the private sector; and (iv) ideas, capital, and skills from the Afghans living abroad. From Bonn in December 2001 to Berlin in March 2004, the international community has been responsive to this challenge. The impact of external assistance will be sustainable if it supports the Government budget (Chapter 4) and the development of formal

sector activities. This entails maximizing the amount of assistance through budget channels, awarding contracts through transparent competitive bidding, and the like.

- 3.25 In particular, the regional economy can be an important resource. Fostering regional trade is vital for Afghanistan. Importing electricity from Turkmenistan is an example of the benefits of trade in the context of low domestic generating capacity. Reconstruction activities will benefit from imports from regional countries (e.g. imports of construction materials) and regional contracting of services. Regional investors have also expressed interest in investing in Afghanistan. If corridor agreements are developed, exports to neighboring countries can be expanded. Informal networks (in particular those built by refugees) will support this development, even though there will be incentives for this trade to stay informal initially. Neighboring countries can also provide skilled workforce. The role of refugee return is more complex: Afghanistan would benefit from the return of more skilled refugees, but there would be an associated reduction in remittances (Box 3.2). There is already a considerable degree of integration of informal labor markets with Pakistan and Iran, which is expected to continue.
- 3.26 Second, the **existing dynamism of the informal sector** can be harnessed to generate growth. Women can play an important role in this strategy (Box 3.3).

Box 3.3: The Role of Women in Afghanistan's Reconstruction

The participation of women is regarded as critical in all countries. But in Afghanistan their participation will bear particular fruits. First, their participation will increase the available labor supply. Second, their participation will bring additional knowledge, techniques, and ideas, which will enhance the economy's productivity. For instance, having female staff in health facilities is necessary to increase women's use of these facilities, and the same is true of female teachers with respect to increasing girls' enrollment.

Current role. Women's involvement in agricultural production is considerable – in certain regions women's time input equals men's but in other regions traditions restrict their work to the household where they are involved in crop processing (threshing, cleaning, drying, preserving) and also are in charge of most of the household activities (water and fuel collection, cooking, cleaning, sewing, tailoring, weaving, and child rearing). Women play an increasingly important role in poppy production (Chapter 7). Women also play a major role in livestock production and processing of dairy products. Most women's labor is non-monetized, but they make major labor contributions to a number of marketed products such as dried fruits, poppies, fuel wood, dairy products, handicrafts. Women's contribution to pastoral livestock production both for domestic consumption and for the national and international market is high, reflected in a range of key export products (carpets, hides, qarakul skins, wool). Even when women's domestic production such as carpet weaving forms the main income of the household, they rarely control the marketing of these products, which is most often managed by male relatives or middlemen. Women's involvement in the formal sector has mainly been as civil servants working on health and education, where they had a sizeable presence before the conflict, which was severely disrupted by the strong restrictions on female employment during the Taliban. Currently less than 1/3 of all teachers are female while an estimated 40% of all basic health facilities lack female staff, which constitutes a major hindrance to delivery of basic services (health in particular) to women (see Chapter 8).

Constraints. The traditional role of women in Afghanistan is a constraint to their participation to economic activities. In particular, female wage labor is still viewed as a solution of last resort for households in desperate straits, and their wage rates are normally only half the level of men's. Women have fewer marketable skills and generally poor education, with an estimated female literacy rate of 21%. But other constraints should not be underestimated. With a fertility rate of 6.9 and an estimated maternal mortality rate of 1,600 per 100,000 live births, reproduction and related health issues occupy much of women's time. A recent study by the International Rescue Committee (IRC) found that 40% of women mentioned lack of childcare as the first constraint to their participation in the labor market. The absence of many services and the need to produce agricultural products for subsistence also imposes an opportunity cost for women who want to join the labor market. Women often lack ownership, control, and access to productive assets such as land, equipment, and materials, and their legal right to inheritance is usually bypassed. The lack of working capital and absence of credit reduce opportunities to start activities that require an initial investment. In the carpet industry, this has been somewhat alleviated since traders often supply equipment and raw materials, but this has reduced households' control over production and marketing. These constraints are even more acute for female-headed households (IRC estimated that 13% of surveyed women were widows).

- 3.27 Further facilitating growth in the legitimate informal sector. A potentially important element is micro-credit. The Microfinance Investment Support Facility for Afghanistan (MISFA) has already provided assistance to nearly 20,000 clients, of which more then 90% are women. Greater cooperation among informal activities also can facilitate growth in the informal sector. In the case of horticulture, growers' associations could help farmers to negotiate prices, package their products in a way that preserves quality during transport, and increase market information.²
- 3.28 Gradually shifting informal activities to the formal sector. Surveys in Brazil and Peru show that developing direct links with formal firms provided the needed incentives for informal suppliers to become formal themselves. Donor-supported programs, such as the National Solidarity Program, which have formal procedures in line with international guidelines, can help build the capacity of informal actors to prepare and execute contracts. By explicitly exempting them from regulations and taxation, small activities (those with few employees and small revenues) could be given access to the formal economy (public services, judicial system, trade network, financial services). Such a regime of "micro-enterprise" does not immediately generate additional revenues, but as some of these firms grow they will naturally join the tax base. The law on NGOs will also clarify the status of these organizations and how they can access tax exempt status.
- 3.29 Third, reforms can be started in specific localities. Within geographically narrow "Industrial Parks" or "Export Processing Zones", security, other key services, and enabling regulations may be easier to provide. The Government has already initiated development of Industrial Parks, a welcome development which should be pursued (Chapter 5).

MANAGING RISKS

- 3.30 The implementation of the growth and poverty reduction strategy faces five major risks with economy-wide implications, which will need to be carefully managed in order to sustain rapid economic growth.
- 3.31 **Political and security risks remain.** The cost of resumption of civil war, or of delays in political normalization, would be very large. International experience suggests that a typical country at the end of a civil war faces a 44% risk of returning to conflict within five years. Generating sustained rapid growth and robust employment generation is the main mitigation strategy for this risk (see Chapter 1 of the SAF report).
- 3.32 Second, there is **climatic risk**. While the recent four-year nationwide drought was unusually severe, droughts covering large areas of Afghanistan are estimated to happen every 9-11 years and more localized droughts every 3-5 years. The drought at the end of the 1990s reduced cereal production by 50% (a loss of about US\$700 million in foregone output). Regional droughts such as the continuing drought affecting the South and parts of northern Afghanistan would adversely affect growth and would increase demand for public expenditures (such as cash-for-work programs). External assistance would thus be critical in the face of a significant drought.
- 3.33 Third, the combined impact of large exports of opium, inflows of foreign assistance, and remittances from abroad could have an adverse impact on growth through an exchange rate appreciation (the so-called "**Dutch disease**"). Aid and opium exports totaled around US\$4 billion in 2003/04, and remittances probably are hundreds of millions of dollars per year. If partly spent on

² For example, in India dairy cooperatives in the state of Bihar have proved successful in federating producers and providing them with an entry to markets. In Ahmedabad, also in India, the Self-Employed Women's Association provides cooperative financial, health, and childcare services to 550,000 women and helps create a women's voice in policy circles.

non-tradable goods, these inflows would put upward pressure on domestic prices leading to real exchange rate appreciation. This in turn would result in a shift of labor to the non-tradable sector and opium sector, putting upward pressure on wages in terms of tradable goods (other than opium).

The negative impact on competitiveness (in both exports and import substitution activities) could be harmful to growth. There is some evidence of an increase in wages, and appreciation of the real exchange rate may be occurring (Table 3.3).

Annual Growth Rate (March to March) 2001/02 2002/03 2003/						
Consumer Price Index	(43.4)	52.3	10.5			
Exchange rate (Afg. Per US\$) a/	(56.9)	52.2	(3.6)			
Real Exchange rate a /b/	(23.8)	(0.0)	(12.7)			
Daily wage of unskilled casual labour (US\$)	86.1	9.0	70.0			
a/ An increase represents a depreciation of the Afghani.						
b/ Exchange rate depreciation divided by inflation (against US\$, deflated only by Afghan prices)						
Source: CSO, IMF, WFP.						

- 3.34 However, the overall net impact of the "Dutch disease" depends on the associated supply response. If aid flows (and, in the Afghan case, opium export receipts) lead to productive investments, the resulting increased capacity of the economy will ease bottlenecks and moderate inflationary pressures, and associated rising productivity will offset loss of price competitiveness. Over the longer run, aid flows would be expected to decline, and it is planned to eliminate opium production over time. This requires Afghanistan to develop a dynamic export sector to provide increasing amounts of foreign exchange. Careful exchange rate management also is called for.
- 3.35 Fourth, a reduction in opium production would have very significant macroeconomic implications, and a reduction of poppy prices to their pre-2000 level would represent something like a US\$1 billion shock for the economy. Based on recent information, farm-gate prices have sharply declined since late 2003 (see Chapter 7), undoubtedly with an adverse effect on rural incomes. In addition, a fall in opium exports will (i) adversely affect the Government's revenues through a reduction in imports currently funded by poppy income; (ii) reduce foreign exchange inflows; and (iii) dry up credit provided by the opium economy, further depressing economic activity through the equivalent of a credit crunch. This will lead to a real depreciation (with a nominal depreciation, due to lower demand for goods). While the depreciation will have a positive impact on price competitiveness, somewhat offsetting the depressing impact of the "poppy shock" on income, the overall impact on growth will largely depend on the response from external assistance to finance public expenditures and offset the decrease in foreign exchange inflows.
- 3.36 Fifth, Afghanistan's heavy reliance on **external assistance** is potentially an additional risk. Reliance on donor funding for services could risk building in higher costs of service delivery and entrench parallel delivery mechanisms, which would be unsustainable in the long term (Chapter 8). And volatility of external assistance would constitute a significant risk for the growth and poverty reduction strategy. The Government intends to develop an adequate multi-year fiscal framework to manage this risk. Donors are encouraged to use Government systems and policies to implement their programs. The critical risk mitigation strategy is in this regard is to further strengthen domestic resource mobilization.
- 3.37 As the above discussion illustrates, the challenge for the Afghan Government, with support from the international community, is to plan for and manage these risks with sound macroeconomic policies, building fiscal and balance of payments sustainability over time, and relying on international assistance when necessary to respond effectively to shocks. In this way, and based on the structural reforms and other measures outlined earlier in this chapter, Afghanistan will able to sustain its recent good growth performance and reduce poverty.

4. BUILDING AN EFFECTIVE, ACCOUNTABLE AFGHAN STATE

The state-building agenda is at the heart of Afghanistan's economic, political, and social 4.01 reconstruction - with strong linkages to economic growth and private sector development (Chapters 3, 5, and 6), poverty reduction (Chapters 2 and 9), phasing out dependence on the drug economy (Chapter 7), and delivering public services to the Afghan people (Chapter 8), as well as to the all-important dimensions of security (discussed in this chapter) and political normalization. The centrality of state-building has been emphasized by the Government in its National Development Framework (NDF), in Securing Afghanistan's Future (SAF), and in other public pronouncements. Considerable progress has been made during the past two years, as elaborated below, but there is a long way to go in building an effective, accountable state that meets the needs of the Afghan people. This chapter, building on analysis by the World Bank and partners, 1 focuses on selected critical aspects of state-building. Section A lays out the state-building agenda and strategy and accomplishments to date. Section B reviews ongoing reforms - "work in progress" - focusing on interim public administration reforms and improvements in fiscal management. Section C discusses the two key tasks of addressing corruption and improving security. Section D outlines the way forward in state-building and public sector reform.

A. THE STATE-BUILDING AGENDA

THE STARTING POINT

- 4.02 More than 20 years of conflict in Afghanistan resulted in the collapse of the national state as a legitimate political entity with monopoly over the legitimate use of force. Thus the state-building agenda, including political normalization, improvements in security, administrative capacity-building, and other key components, is paramount for Afghanistan's reconstruction. State building is defined and discussed in more detail in Box 4.1.
- 4.03 In the face of political collapse the administrative structures of the state have somewhat surprisingly survived, providing a possible entry-point for state building, which would complement and facilitate the fundamental political and security agenda. Afghanistan's administrative arrangements are highly centralized yet provide a coherent management and accountability framework for government. The administrative practices are basically sound and understood even if not always adhered to. Nevertheless, the government administration is far from effective, and suffers from a number of systemic problems, including:
 - i. Fragmented administrative structures, with many overlapping and unnecessary functions.
 - ii. Lack of skilled professionals with management and administrative experience, and the Taliban's dismissal of women staff resulted in a very serious gender imbalance.²
 - iii. Pay and grading structures are unable to attract, retain, and motivate skilled civil servants.
 - iv. Merit-based recruitment procedures are absent, resulting in patronage appointments.
 - v. Mechanisms for performance management are inadequate.
 - vi. Administrative systems are slow and cumbersome, with virtually no delegation of authority to lower ranks or to provincial departments.

¹ This chapter draws heavily on research by the World Bank and AREU on public administration in Afghanistan, including A Guide to Government in Afghanistan and Subnational Administration in Afghanistan: Assessment and Recommendations for Action. It also draws on the Program Document for the Programmatic Support for Institution Building (PSIB I) project prepared by the World Bank.

² Limited data are available on women in the civil service. CSO and UNIFEM estimate that in 2002 approximately 27,742 women held karmand (regular) positions within government. A further 5,753 were employed as agirs (contract employees). Women civil servants appear to be significantly less educated than their male counterparts. UNICEF surveys indicate that 27% of teachers are female (more than 50% in Kabul).

Box 4.1: State-Building

The State is the basic unit of political control and legitimacy in the modern world. The international system is primarily composed of states that recognize each other's sovereignty – that is, ultimate legal authority – over a demarcated territory. According to international law and norms, the exercise of this sovereignty imposes obligations to respect the rights of citizens, other people, and other states, according to the law of nations. But no state can carry out these obligations unless it has certain capacities.

The basic capacity that defines a state and enables it to carry out the obligations of sovereignty is a monopoly, or near monopoly, of the legitimate use of force within the territory over which it is sovereign. To merit recognition, a state is expected to use force legitimately, in accordance with law. The monopoly of the use of force is a pre-requisite for carrying out other obligations of a state, such as protecting the rights of and providing services to its citizens and other inhabitants, as well as participating in international organizations and institutions to promote and protect international security according to international law.

During the past quarter-century in Afghanistan, several governments used the state to exercise violence lawlessly. In addition, the growth of numerous armed groups deprived any of them, including governments in Kabul (whether or not they received international recognition) of a monopoly of the use of force. All of these entities violated the rights of Afghans, and the ability of any of them to provide even a low level of services declined. Rather than participating in efforts to provide international security, Afghanistan became a source of international insecurity.

Building a state that can protect rights, provide services, and promote security requires a number of interdependent processes. At a minimum, these include:

- (i) Demobilizing and dissolving all armed forces not controlled by the state.
- (ii) Forming and training armed forces and police to protect international and domestic security in accordance with law.
- (iii) Forming and training all components of a legal system, from legislators to judges and prosecutors, to provide a legal framework for the functioning of the state and other social relations.
- (iv) Raising revenue in accordance with law to pay for the functioning of the state.
- (v) Creating and training an administration capable of raising revenue and providing services to citizens and other inhabitants.

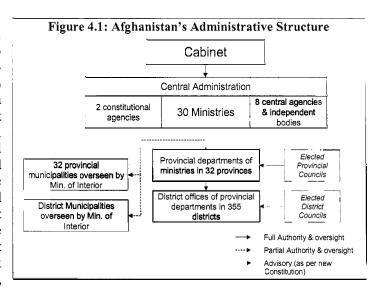
In a state long torn by conflict, all of these processes have to be started over, sometimes from a very low level.

It is useful to make a conceptual distinction between de jure and de facto states. De jure states exist by fiat of the international community, which recognizes them as sovereign entities whether or not they have a government that can effectively control or administer their territory. De facto states actually administer a territory. States that enjoy international recognition and exercise control through adequate institutions are both de jure and de facto.


States may provide better services and otherwise perform better when they are democratic, but building a state is not the same as building democracy. A functioning state is the foundation on which democracy must be built. Without a state apparatus capable of providing security and rule of law, the election of office holders does not enable people to govern themselves, for those elected have no tools to govern, and the people have no instrument to hold them accountable. Hence building a state is the primary task of building sustainable peace.

- 4.04 While progress has been made on a number of these fronts in the last two years, it will take time for meaningful capacity improvements to reach broadly across the civil service and down to the rank and file. Success will depend to a large degree on the ability of the central government to regain control over national policies and implementation across the entire country. This is made more difficult by the financial and military strength of the regional warlords (or "power-brokers") and local factional commanders, and by the massive amounts of donor aid that dwarf the Government's own budget, largely provided through off-budget mechanisms.
- 4.05 <u>De jure and de facto State structure</u>. Afghanistan is a unitary state with a highly centralized government structure (Figure 4.1). **Politically**, all formal authority is vested in the center. Leaders at sub-national level provincial Governors and municipal mayors, for instance are appointed by the center. Most government services are delivered at provincial and district levels, but powers and responsibilities of sub-national administration are determined by the center.

made through national programs carried out by provincial arms of central ministries. fiscal transfers as such go to subnational levels. With almost 40% of the civil service workforce in Kabul, funds are concentrated at the center. Budgets of provincial departments are set in Kabul, and approval from Kabul is required for even minor changes. On the revenue side, Afghan districts and provinces have no independent authority to impose taxes. The only expenditure autonomy is at municipal level. Although all tax and fee rates are set in Kabul,



government in Afghanistan is also highly centralized. Provincial and local governments have only a very modest formal role in decisions concerning their own structure, recruitment of senior size of establishment, staff, composition of workforce, etc. Such decisions are made by each ministry in Kabul, in conjunction with the Office of Administrative Affairs, and signed off by the head of the Independent Administrative Reform and Civil Service Commission (IARCSC). The ministry in Kabul or the President makes staff appointments at



middle to senior grades, while the provincial Governor appoints junior staff down to district level.

4.08 Despite this very high degree of *de* jure centralization, the *de facto* reality is that central control is very weak, given the strength of regional and local warlords who command substantial revenues and military power, and have captured the government administration in the localities they control. Certainly in the revenue-rich provinces, Governors make resource allocation decisions other than on basic salaries. Staff appointments from Kabul are often rejected in favor of those loyal to regional factions; and even Kabul-based appointments often reflect loyalties and ethnic ties rather than merit. In these areas, where the warlords (and in some cases Governors) have "captured" both strategic decision-making and overall fiscal resources, the public sector is essentially autonomous from the central government. As shown in Figure 3.2, the degree of centralization in practice varies across administrative, fiscal, and political spheres.

- 4.09 Factional loyalties are strengthened by a general lack of financial support from the center. Pay levels are very low, especially for the middle-level and senior staff, and payment of salaries is often delayed. Financial support in the form of non-salary budgets has been low to non-existent for provinces and districts (see Table 4.3), and physical infrastructure (offices, desks, etc.) is lacking. Civil servants report a sense of pride in their jobs "serving in the government is a mark of distinction, and something to be proud of" but without adequate motivation, resources to do the job, or the "trappings" of their official posts, they lack respect and influence.
- International aid and the "second civil service". In fiscal year 2003/04 (1382), total Government expenditures, including ordinary and development budgets, reached US\$2.0 billion. The international community funded all but about U\$208 million of this, or approximately 89%, and most external assistance is not channeled through the Government's Treasury (see Box 4.2). Among other implications, this has resulted in a "second civil service" consisting of NGOs, consultants, advisors, and employees of UN and other international agencies, including expatriate consultants and Afghans attracted by relatively high salaries. Not only has this second civil service taken some of the best talent from the Government, but with the relatively small share of resources at the Government's disposal, it is a constant challenge for the Government to stay "in charge" of the development agenda. There is a tendency for the various agendas of the international aid community to shape broader public policy and influence planning processes intentionally or not. As public administration reforms move ahead, it will be crucial for longerterm sustainability for donors to work within the existing Government administration and budget, so that they reinforce efforts to strengthen the civil service rather than inadvertently undermine it. Furthermore, as the costs of running this second civil service are significantly higher than current civil service pay levels, the sustainability of such an approach, particularly in the areas of health and education (where NGOs provide a large percentage of those employed), needs to be carefully assessed.

THE STRATEGY

- 4.11 Government in Afghanistan faces a twin challenge. On the one hand, it must be fully in charge of running the state which means that Government must be capable of both making policy and implementing it throughout the country. On the other hand, it must not overstate its ability and should limit its policy ambitions to its still limited though growing capacity.
- 4.12 Afghanistan's policy ambitions are laid out in the NDF, which articulates a clear vision of the role of government as limited to creating an enabling environment and providing only the most essential services. The NDF also recognizes that achieving even this focused vision will require an effective national government that re-establishes the unity of the country on the basis of strong institutions and rule of law, through the budget. In the more recent SAF document, specific goals on the role of government are laid out, including:
 - i. A well functioning and well structured security sector, based on institutions that facilitate a return to normalcy in the political, economic, and social spheres (see Box 4.2).
- ii. A public administration that is small and focused on core functions; more diverse and decentralized; better skilled, equipped, and managed; more accountable; and more representative in terms of gender and ethnicity.
- iii. A budget that is affordable and sustainable on a multi-year basis, is used as the central policy instrument of the Government, and enables delegation of authority based on strong accountability mechanisms.

4.13 National programs have been formulated, within the framework of the national budget, that support the overall state building strategy. The Afghanistan Stabilization Program (ASP), for example, offers an integrated strategy for addressing security, governance, and reconstruction challenges at the provincial and district levels. The ASP recognizes the integrated nature of the political, security, fiscal, and administrative and other reconstruction-related problems facing Afghanistan. It responds to the clear demand from the majority of Afghans for an alternative to the power of regional and local power-holders and for the establishment of a strong central government. While these wishes are often expressed in terms of a desire for a centralized state, this does not necessarily imply a centralization of operations, with all activities based in Kabul. In fact, the strategy requires some modest delegation, although not broad-based decentralization.

Box 4.2: The Berlin Security and Rule of Law Declaration

At the March 2004 International Conference on Afghanistan, security was one of the key themes for international deliberation. The Government committed to finalizing a National Security Reform Strategy prior to the forthcoming elections. The plans presented were ambitious and included:

- Demobilization of 40% of Afghan military forces (using stated troop strength as the base by June 2004 (the
 previous scheduled date for presidential elections now October 2004), including the decommissioning of
 military units.
- Agreement that NATO and the Coalition deploy international military forces in support of the national police and Afghan National Army (ANA) – including to other regional cities.
- Extending full cooperation to the Independent Afghan Human Rights Commission (IAHRC).
- Strengthening Afghanistan's institutional capacity to meet its reporting obligations under the international instruments to which Afghanistan is a party.
- Developing human rights monitoring, documenting, and reporting mechanisms with the international community.
- Establishing a Supreme Court according to the Constitution with the necessary capacity to fulfill its mandate.
- Strengthening the administrative and financial management capacity of justice institutions.
- Accelerating the legislative reform process through adoption of key laws that would be compatible with the Constitution, including laws and procedures on the organization of judicial offices, criminal, civil codes and a penitentiary law.
- Establishing a national legal training center.

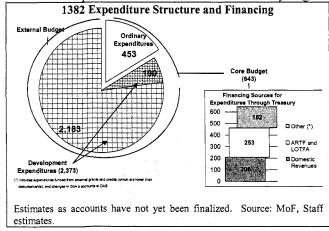
KEY ACCOMPLISHMENTS

- 4.14 A number of important steps have already been taken toward the achievement of these strategic goals, in particular in the areas of constitutional, budget, economic management and security sector reforms. These core reforms underpin the state building agenda.
- 4.15 The new Constitution. The process to establish democratic political institutions was laid out in the 2001 Bonn Agreement. Two Loya Jirgas have been held, the first to elect a President by secret ballot, the second to ratify a new Constitution. The Constitution establishes a unitary state with a strong central government, providing for a democratically elected President and for separation of powers among the judiciary, executive, and legislative branches. The Government is allowed to delegate certain authorities to local administrative units (provinces) in the areas of economic, social, and cultural affairs, and to increase the participation of the people in development. To this end, it establishes a role for elected provincial, district, and village level councils to work with the sub-national administration. Municipalities are to administer city affairs under the oversight of elected mayors and municipal councils. Presidential elections are scheduled for October 2004, while elections to the National Assembly are being delayed by about six months. A Joint Electoral Management Board has been established to run the elections, including the Afghan Interim Electoral Commission and a UN support unit. The process of registration has been remarkably successful, with some 9.4 million voters registered, approximately 40% of them women. However, growing security concerns are making preparations for elections increasingly difficult and dangerous.

- 4.16 A stronger security sector. To date, progress in security sector reform (SSR) has been limited, and greater efforts are required to extend the rule of law beyond Kabul into major regional cities and the provinces. There have however been some modest achievements, as follows: (i) DDR has been initiated and over 10,925 former soldiers disarmed and demobilized; (ii) the Counter Narcotics Directorate and Counter-Narcotics Police established and a National Drugs Control Strategy adopted; (iii) 7-8,000 police are fully trained with police academies established in Kabul, Gardez, Kandahar, Kunduz, and Mazar-e-Sharif; (iv) reforms made to the staffing and structure of the Ministry of Defense; (v) 9,500 soldiers recruited to the ANA; and (vi) some early judicial reforms initiated. Despite these actions, the security situation across much of the country has deteriorated, interfering with the Government's state-building agenda. And the demilitarization of Kabul, mandated by the Bonn Agreement, has not yet been fully implemented.
- 4.17 <u>Currency reform and monetary policy</u>. A major early achievement was the introduction of a new currency within the first six months of the Transitional Administration. Since then, monetary policy has been restrained, supported by adherence to strong fiscal discipline and a "no overdraft" rule that prohibits Central Bank financing of the deficit.
- 4.18 Revenue and Customs collection. Domestic revenues have increased significantly during the past two years, reaching US\$163 million in 2002/03, a level higher than expected in part because of exceptional revenues such as telecom licenses. As targeted, revenues reached US\$208 million in 2003/04, largely as a result of the Government's political will to start effectively controlling revenues collected in the provinces.
- 4.19 The Budget as a policy instrument and aid coordination tool. Since it came to power, the Government stated its intention to use the budget as a policy instrument and an aid coordination tool. After a first, rudimentary budget in 2002/03 and a much improved budget process in 2003/04, the most recent budget, for 2004/05, has been underpinned by a better analytical base and a more participatory process in the Cabinet. The 2004/05 budget signals, or confirms, that a number of key policy decisions have been taken (see Box 4.3). These include a significant effort to increase revenues, continuing the "no overdraft" commitment (i.e. to refrain from domestic deficit financing) as well as substantial budget increase in education to recruit teachers. Furthermore, a new policy to deliver health services by contracting their provision to NGOs (basic package of health services, funded through the development budget) has been put in place. The ongoing commitment to pay and administrative reforms (with a US\$34 million provision for PRR departments, discussed below) has been confirmed, and the PRR process is now fully operational. On the security side, the Government has sought to increase the size of security forces (police and army) and finance their cost directly through the budget.
- 4.20 Using the national budget to coordinate aid is sensible but complex. Unified planning, management, and control of expenditures whether funded from domestic resources or external assistance makes sense. Yet the budget thereby includes projects over which the Government has little control with its announced policies. Also, earmarking donor funds for specific projects undermines the scope and possibility for Government prioritizing between programs and projects.
- 4.21 <u>Priority Reform and Restructuring Decree</u>. On July 10, 2003, the Government passed the Priority Reform and Restructuring (PRR) Decree, creating the primary vehicle for reforming and modernizing the most critical functions of government. The PRR process permits ministries and agencies or functions within them to place key staff on an elevated pay scale for a fixed term, and provides funds to obtain technical assistance for restructuring and re-engineering.

Box 4.3: Improvements in the Budget

The national budget has two components (see the figure below). The core budget includes all funds flowing through the Treasury, while donors directly execute the external budget. For the first time in 2004/05, The definition of a core budget unifies the budget flowing through the Treasury, with total expenditures fully funded by domestic revenues and external assistance (fast disbursing loans, project loans and grants, and reimbursements from ARTF and LOTFA). Within the core budget, operating expenditures include the wage bill, most non-salary recurrent costs, and some capital expenditures. Development expenditures include all technical assistance, most capital expenditures, and some recurrent costs (e.g. health services contracted out). Operating expenditures are structured around ministries, while development expenditures are composed of projects structured around development programs (from the National Development Framework and the National Priority Programs).



All projects in the core budget have an identified source of financing, while some projects in the external are partially funded. The Government expects that it will mobilize more resources than budgeted expenditures: the expected additional funding is set aside for the National Priority Programs and for co-financing existing projects and will be allocated during the fiscal year.

Further progress toward an integrated budget involves securing funding for projects earlier in the year so that more projects are included in the original core budget (which requires projects to be at an advanced stage of design), and channeling a higher share of external assistance through the Treasury so

that monitoring and reporting processes are standardized. Further integration of the budget also requires the ordinary expenditures to match some of the development expenditures' features, including its multi-year horizon and its program basis.

B. WORK IN PROGRESS

KEY RESPONSIBILITIES

- 4.22 Overall responsibility for public administration reform (PAR) rests with IARCSC, established in June 2003 with responsibility for appointments and appeals, civil service management, and administrative reform. It is now staffed at one third of its projected complement. The IARCSC is pivotal to achieving significant improvements throughout the civil service, especially in human resources management, and specifically in embedding the principle and practice of merit-based recruitment and promotion. Therefore, getting the IARCSC fully staffed and effective is an urgent priority.
- 4.23 The Ministerial Advisory Committee (MAC) on Public Administration Reform supports the Chair of the IARCSC. Its role is to provide advice on reform proposals for example approval of PRR applications and on dealing with problems and issues that may hamper progress. Members of the MAC include all the core central Ministries and, on a rotating basis, line ministries at the forefront of reform. The Committee therefore provides an important degree of political legitimacy for the difficult choices that must inevitably be made.
- 4.24 The Ministry of Finance (MoF) is central for fiscal and economic management reform. It has adopted the PRR framework on a department-by-department basis, focusing first on the departments responsible for key reforms. Almost all key functions in Kabul have now obtained PRR status. As the next step, the Ministry plans to extend PRR to the provincial Mustoufiats (finance departments). The aim is to bring the whole of the Ministry within the PRR framework by the end of 2004. This will achieve the following objectives: (i) improved administration and

management of all key departments; (ii) significant downsizing with surplus staff redeployed; (iii) strengthened middle and senior management capacity across the departments; and (iv) confirmation of actual employment and resolution of problems with ghost workers, and multiple payments of salaries.

ONGOING REFORMS

A number of reform initiatives are well underway, largely under the framework of the PAR program, covering seven major components: civil service legal framework; personnel management, institutional and functional streamlining and development; financial management and machinery of government; administrative efficiency; and improvement of government physical infrastructure. Some of the more significant reforms are discussed below.

PRR program. This is the Government's central vehicle for reforming key functions. As

of April 2004, 42 functions in nine ministries, one department in Kabul municipality, Da Afghanistan Bank, and the IARCSC had received stage two approval. A further 22 functions in ten ministries, three departments in the Central Statistics Office, and the Office of Audit and Control had received stage one approval. A monitoring tool is being developed which will enable the IARCSC and the MAC to take stock at regular intervals of the impact of PRR. Looking forward, the rollout of the PRR process to the provinces is a critical next step, and some initial forays have begun, but this also presents a major challenge. particular, there is a risk of political capture of the PRR process by regional and local warlords given the current lack of presence of the IARCSC at the provincial level and the virtual impossibility of effective monitoring outside of Kabul. Nevertheless, the PRR process will continue to be an important Source: (Evans A., et al, 2004b).

Table 4.1: General Pay Levels (Afs/month)							
General ci	vil servants	PRR reformed depts.1					
Grade	Total pay before pay rise ²	Total pay after pay rise	PRR scale	PRR total pay			
'beyond'	2,019	3,279	a	13,417			
'above'	1,955	2,975	Ъ	11,893			
1	1,908	2,688	С	10,486			
2	1,888	2,548	d	9,056			
3	1,873	2,443	d	9,041			
4	1,856	2,324	е	7,614			
5	1,848	2,268	e	7,606			
6	1,840	2,212	f	6,188			
7	1,835	2,177	f	6,183			
8	1,829	2,135	f	6,177			
9	1,824	2,100	u	1,824			
10	1,818	2,058	u	1,818			

vehicle for building capacity within the Government.

A major issue in civil service reform is the very low public sector salaries, especially at middle and senior levels, exacerbated by competition for local staff from international aid agencies and NGOs. There have been strong arguments to increase salaries at all levels, as well as to decompress the salary scale, all within the context of very limited fiscal resources. During 1382 the Government made a series of decisions to increase pay levels for teachers, police, and other civil servants. The pay increase for general civil servants, shown in Table 4.1, provides for some decompression of the wage scale. In addition, a new "Interim Additional Allowance" has been established as part of the PRR program. By the end of 1382, 3,497 posts had received PRR approval for the new pay scale. Some 10,000 posts could realistically be approved by the end of 1383 with adequate technical assistance, perhaps as many as 15-20,000. The IARCSC is working on introduction of merit-based recruitment at the senior levels, and is launching a comprehensive pay and grading review, which will likely lead to a decompressed pay scale patterned on the additional pay awards provided under the PRR. A key challenge for the IARCSC will be to manage comprehensive pay reform within the context of the higher paid "second civil service".

^{1.} The distribution of PRR grades shown is illustrative. There is intentionally no simple mapping of PRR grades onto the existing pay scales as staff should be considered individually as new job descriptions are prepared.

^{2.} A general pay rise was approved in the 8th month of SY1382. Excludes teachers & police.

4.28 Accountability mechanisms comprise two principal components: enforcing individual compliance to fiduciary standards and ensuring transparency and public access to information. The Government has begun to put in place elements of a legal framework to ensure that civil servants are accountable for the execution of their duties. The proposed Public Finance and Expenditure Management Law provides specific penalties to be applied by a civil court to any civil servant who uses his or her position for material gain or otherwise abuses the position. The proposed Procurement Law is expected to have similar provisions. The draft Civil Service Law will include a code of conduct with conflict of interest rules and other provisions. Reforms to the Auditor General's Office and Attorney General's Office need greater support. Enforcement will depend on the establishment of effective mechanisms within IARCSC and Ministry of Finance.

Table	4.2: Examples of Accountability Me	echanisms in Proposed Laws
Laws	Individual accountability: Enforce penalties on individuals	Collective accountability: Transparency and public access to information
Civil Service Law	Code of conduct to deal with conflict of interest.	IARCSC reports on the quality of recruitment processes.
Public Finance and Expenditure Management Law	Penalties for civil servants who use their position for material gain.	Public release of reports on budget execution; mandatory use of Treasury Single Account; mandatory external audit.
Procurement Law	Penalties for civil servants who use their position for material gain. Exclusion of contractors from bidding process after misconduct is proved.	Open, competitive, transparent bidding process (with public notice ex ante and ex post).
Audit Law	Code of ethics for external auditor.	Independence of the external auditor; guaranteed access to information for external auditor; mandatory external audit released to public; mandatory response from the Government.

- 4.29 Accountability is not just an issue for civil servants; ultimately ministers are accountable for the actions of their departments, and for executing their responsibilities with honesty, integrity, and impartiality. A draft Ministerial Code of Conduct is soon to be adopted. Ensuring that reports of the independent auditor and the Cabinet's responses are available to the National Assembly is an important part of the accountability framework. The Constitution also calls for the wealth of the President, vice presidents, ministers, members of the Supreme Court, and the Attorney General to be registered and monitored. This is not a simple provision to implement, but a review of mechanisms that could be suitable for Afghanistan would be useful.
- The Afghanistan Stabilization Program (ASP). This is a major new initiative, intended to bring together both existing and new efforts to improve security and governance throughout the country, targeted first at the most sensitive locations. The ASP is the first major effort to build capacity at the provincial level, and is somewhat reflective of the selective approach adopted by the PRR. It is also a significant departure from more traditional donor-centered project delivery mechanisms. It will use coordinating mechanisms to bring together Government and donors, but implementation of most of the specific components will be done through ministries. While funding will be managed separately from the Government's ordinary budget, the intention is to pool donor funds and work through local administration, such as the Mustoufiats, as much as possible. In fact, an important aspect of the program will be to build financial and administrative capacity at the local level through hands-on involvement. In particular, the Provincial Reconstruction and Development Fund will be managed out of the provincial Governor's office, providing an opportunity to build capacity for managing small projects.

- 4.31 <u>Rationalization of ministries</u>. The Government is planning to reduce the number of ministries (currently 29) in order to focus on the core functions of government, eliminate the current overlap and duplication between ministries, and optimize the use of scarce skills and resources. Although no decision has been made at time of writing, the number of ministries could go down to 20, and possibly even to 15 in the longer run. Although the process of implementing a realignment of ministries is not a simple one, it offers an important opportunity to push the PRR process further, and use it to ensure that the new organizations are also more effective.
- 4.32 <u>Coordinating aid.</u> Managing aid flows is a daunting task in a post-conflict context, for at least three reasons. First, their magnitude is very high (about 37% of non-drug GDP disbursed in 2003/04, more than 150% of GDP pledged in the Berlin Conference for the next three years). Second, they are delivered through various channels (including at least direct bilateral assistance, grants to multilateral trust funds, and grants and concessional lending from development banks). Third, they rely on heterogeneous allocation mechanisms (different budget timing, diverse country priorities and interests). The Government has taken a phased approach to coordinating aid. It started by recording all proposed and on-going projects in its development budget. Then it linked the development budget to its development strategy (initially formulated in the NDF and refined in the SAF report). As an additional step, in 2004/05 the core budget has been defined to include only funds flowing through the Treasury: in the core budget, all development expenditures have adequate financing. Thus the development budget has moved from little more than an aggregation of what donors are planning to do ("project shopping list") to a demand-driven expenditure program ("prioritized project list").
- 4.33 <u>Improving budget implementation</u>. The budget can be a useful policy tool only if it is properly implemented. Significant progress has been made developing institutions and systems to raise fiduciary standards, including implementation of the Afghanistan Financial Management Information System in Treasury; creation of the Central Procurement Facility; and initial preparation of procurement, public finance and expenditure management, and audit laws. Moving forward, the proposed reforms to strengthen accountability mechanisms (see above) will develop institutions and systems that give civil servants the incentives and tools to use public resources effectively. These reforms will also reduce corruption, and give comfort to donors to channel their assistance through the Treasury and through budget support.
- 4.34 The quality of expenditures in provinces, in particular, is critical both to deliver public services and to give the State an effective and accountable face. Progress has been made in paying salaries with smaller delays, but much remains to be done to certify the legitimacy of all paid employees. While centralization of payroll processes after the fall of the Taliban was an important step to start payroll payments, the re-decentralization to provinces should address the issues of delays and legitimacy. Progress on non-salary payments has been uneven. In an effort to improve cash management, the Government replaced all provincial accounts with a single revenue and an expenditure account in 2003. Without the right to spend directly the revenues they collected, provinces were fully dependent on Kabul to make non-salary payments. Since then, a system of cash advance has been set up to expedite these payments. However, there are apparently still constraints, and provinces collecting large revenues have been able to spend more on non-salary items than others (Table 4.3). In 2004/05, the Government is committed to ease another constraint the low level of allotments for non-salary expenditures in provinces. The Afghanistan Stabilization Program will also facilitate expenditures outside Kabul.

		able 4.3: 1382 Budget Execution Revenues Allotment		Expenditures				
	Total	% total	Total	% non salary	Salary	Non salary	Total	% non salary
	US\$ million	%	US\$ million	%	US\$ million	US\$ million	US\$ million	%
Center	73	35	280	55	115	124	239	52
Provinces	135	65	185	28	118	72	189	38
Herat	84	40	15	25	12	33	45	74
4 other provinces with large revenues	41	20	55	31	36	19	54	34
Other provinces	10	5	115	28	71	20	90	22
Total	208	100	465	45	233	196	429	46

4.35 <u>Increasing domestic revenue mobilization</u>. If Afghanistan is to have a fiscally sustainable budget, it will need to greatly increase domestic revenue. The SAF target is for domestic revenues to cover the Government wage bill by 2008/09. In the short run, additional revenues

will reduce transaction costs from heavy aid dependence: even with better aid coordination and budget systems, external financing will remain fragmented, uncertain, and often inflexible. Domestic revenues have increased from US\$132 million in 2002/03 to almost US\$208 million in 2003/04 (Table 4.4), with a stretch target of US\$ 300 million for 2004/05. Much remains to be done to augment

Table 4.4: Domestic Revenues					
	2003/04 Revenue (est.)				
	(US\$ million)	(% total)			
Import duties	111	54			
Other Tax Revenues	20	9			
Tax Revenues	<i>131</i>	63			
Administrative fees	37	18			
Sales	31	15			
Other Non Tax Revenues	9	4			
Non Tax Revenues	77	<i>37</i>			
Total	208	100			
Source: MoF, Staff estimates.					

the revenue base and ensure that all revenues due are collected and remitted to the center. Special efforts are required in provinces collecting most of the revenues, which may have been "captured" by regional powerbrokers.

- 4.36 A key element in the effort to raise revenues is the Customs reforms adopted in 2003 (use of market exchange rates for import valuation and streamlined tariff structure moving from 25 tariff rates of 0-150% to six rates ranging between 2.5% and 16%). Combined with better compliance at border posts, this reform is expected to generate US\$26 million in additional revenue in 2004/05. New tax policy reforms enacted in 2004 (a final wage withholding tax on higher income employees, an improved income tax regime, a streamlined business establishment tax, a tax on a limited range of services consumed by high income earners, a rent tax, a land tax, and an airport departure tax) are expected to generate an additional US\$14 million.
- 4.37 The Ministry of Finance is creating a "Large Taxpayer Office" in Kabul to focus on revenue collection from the top 100 tax-paying entities. In addition, there are plans to create units in the provinces for medium-sized taxpayers, reporting directly to the Ministry in Kabul.
- 4.38 Turning to the longer term, based on Afghanistan's history and a comparison with other post-conflict countries, a target of 12.5% of GDP, as indicated in the SAF report, is plausible (Table 4.5). The critical question is the pace at which Afghanistan can mobilize additional resources. International evidence suggests that continual significant yearly increases in revenue to GDP ratios are difficult to achieve over a long period of time. In the case of Afghanistan, two factors will be critical.
- i. Security and administrative capacity. As discussed above, the first priority is for the Government to fully regain control of the existing revenue base. Assessing and collecting taxes throughout the country requires strong administrative capacity, including

- buildings, enforcement capacity, information systems, and skills. In particular, further growth in Customs revenues greater Government ability to control its borders. Focusing on large taxpayers and on the main provinces in terms of revenue collection should provide quick results, but significantly scaling up resource mobilization will require considerable administrative efforts.
- ii. Nature of economic growth. The structure of the economy also will be critical (see Chapter 1). The informal sector is difficult to tax; the existing presumptive taxes (e.g. on shops, mills, buses), while probably too complex, provide a means to tax informal businesses. Agriculture taxation can also be considered (e.g. taxing the largest landlords), but its administration costs tend to be very large. The nature of economic growth also matters since promising taxes could vanish (e.g. import duties if trade is reduced by trade policy decisions in neighboring countries) or materialize very slowly (e.g. mineral taxation) if a sector does not grow rapidly.

	Afghanista	ın	Post-conflict cour	ntries
	1975	2003	Y1-3 after conflict	Y3-5 after conflict
Taxes	' 7.1	2.4	11.2	12.6
Of which direct taxes	1.1	0.1	n/a	n/a
Of which import duties	5.5	2.9	n/a	n/a
Non tax revenues	3.3	1.7	3.8	5.8
Total revenues	10.4	4.6	14.9	18.4

C. SOME KEY TASKS AHEAD

4.39 Controlling corruption and enhancing security and the rule of law are among the key tasks ahead. The positive impact of these factors on growth is analyzed in Chapter 1, and they are critical as well for poverty reduction, state-building, and building popular loyalty toward the state.

ADDRESSING CORRUPTION

- 4.40 In the short run corruption defined as the abuse of public position for private gain undermines the nascent institutions of state, rule of law, and democracy and justice. Over the longer term corruption will also jeopardize the attainment of broad-based and sustainable economic development objectives. Corruption is one of the major constraints to private enterprise, particularly in South Asia where nearly two-thirds of firms report making "irregular payments" to get things done, and for smaller firms. Of notable concern in Afghanistan are the close links between corruption and the drug industry and other criminal activities.
- 4.41 A typology of corruption. Building on the classification of economic activities in Chapter 1, Table 4.6 provides an overview of the likely linkages between different types of economic activity and associated corruption. While Afghanistan is a *de jure* unitary state, the national government maintains only marginal control over many provinces. With the adoption of the 2004 Afghan Constitution, any provincial Governor or other power-holder using political or military force to sustain power, status, or wealth must officially be viewed as illegitimate. In the current transitional situation, such parallel (or autonomous) governance structures are perhaps best described as the "captured" public sector. There are differing views as to whether such autonomous structures are likely to be involved in high levels of administrative corruption, but anecdotal evidence suggests that this is likely.

4.42 <u>Toward a strategy</u>. Public sector corruption associated with private sector activities is the product of either unenforceable or weak regulations, so re-regulating activities or deregulation to match weak enforcement capacity is called for. For the public sector, actions required include enforcing penalties on individuals for corruption, improving transparency and public access to information, and simplifying processes to deter collusive relationships. In March 2004 President Hamid Karzai, aware that levels of corruption were damaging public perceptions of the Government, established an anti-corruption department with a staffing ceiling of 400.

		Table 4.6: Ec	onomic A	ctivities and Pr	obable Associ	ations with Corr	uption
Ac	tivities	Market Transaction	Output	Production / Distribution	Recognized by Law/ regulated/ taxable	Key actors (examples)	Associated corruption
	Formal	Yes	Legal	Legal	Yes	Small, medium and large private firms	Probably high: officials paid to avoid tax, for licensing and planning applications, etc.
Private sector	Extra-legal	Yes	Legal	Legal	No	Construction companies; hawalas	Probably low – nothing to bribe to obtain
Privat	Irregular	Yes	Legal	Illegal	No	Smugglers	Probably moderate – e.g. bribes paid to customs staff
	Illegal	Yes	Illegal	Illegal	No	Poppy, arms and human traffickers	Probably high – bribes paid to provincial officials and police.
Public sector	Constitu- tional	Some	Legal	Legal	Yes	"Official" Government bodies	Probably high in procurement, in ghost employment, and in patronage positions. Extensive theft of public resources in past.
Pub	"Captured"	Some	Legal	Legal	Partly	Autonomized provinces like Herat and Balkh	Variable, but could be high in some cases.

Based on (Thomas, 1992); Box 1.1.

- 4.43 Private sector regulation. The formal private sector is made up of small, medium, and large companies, which pay bribes to central, provincial, and municipal government officials (see Box 4.4 for some examples) to avoid payment of taxes and get around certain regulations many of which are archaic. Anecdotal evidence indicates that bribes are paid by larger companies to ministry and municipal staff to gain planning approval, to obtain investment licenses, and to smooth the importation of goods and their smuggling to other countries.
- 4.44 Irregular private sector activities involve illegal mechanisms of production or distribution and so provide great incentives for corruption, as officials must be persuaded to turn a blind eye. The most notable example is smuggling, including re-export of imported goods to Pakistan, import of petroleum products, and export of lumber to Pakistan and northern neighbors of Afghanistan. Bribes to smooth the way in making transactions are probably very common. The most prominent example of corruption associated with the illegal private sector relates to the opium economy, where systematic bribery, concealment, and money laundering are required

among producers, local officials, and drug traffickers (see Chapter 7). The Hawala system is a good example of extra-legal private sector economic activity. Associated public sector corruption is probably low as there are no licenses or permissions that a briber needs to obtain.

4.45 The challenge is to regulate private sector activities only to the extent that is strictly necessary for economic or security reasons, and only to the degree that the regulators are able to match with enforcement. Unenforceable regulations will simply redefine extra-legal activities as irregular – and thereby increase corruption.

Box 4.4: "Water is Muddy from the Source"

This Afghan saying refers to corruption, which is endemic, and seen as the usual form of business transaction. Bribery is widely considered to be common among the police force, within the judiciary, public utilities, and according to some observers, even with the national airline. Below are some examples:

- A resident of east Kabul said he had to pay US\$500 in bribes before he could begin reconstruction of his family's house, US\$260 to the local police and US\$240 to city planning officials.
- A Supreme Court deputy acknowledges that bribery exists among the judiciary. By way of justification, he said
 that judges in other countries are paid high salaries to discourage them from resorting to accepting bribes.
- A senior official of the anti-crime department at the Ministry of Interior all but concedes that corruption is rampant in Afghanistan. "We have information that bribery is common within government and that bribery takes place in all government institutions."
- A petrol station owner says he paid US\$4,000 dollars in bribes to city and police officials when he was setting up his business.

4.46 <u>Public sector activities</u>. Administrative corruption is doubtless found across the public sector, and any strategy needs to involve a twin-track approach of re-regulating and de-regulating private sector activities to reduce incentives and opportunities for corruption, while simultaneously increasing public sector staff accountability through enforcing penalties on individuals for corruption and improving transparency and public access to information (see Table 4.2 above). Theft of public resources – both cash and other assets – undoubtedly has been a significant problem. Improving accountability and simplifying and automating business processes will assist in removing opportunities for collusive relationships between officials and members of the public, and between officials responsible for releasing funds.³ In the "captured" public sector, pending political normalization under the Constitution a primary focus should be on building the legitimacy of municipalities as honest service providers, as a counterbalance to de facto provincial authorities and "captured" provincial administrations.

ENHANCING SECURITY AND THE RULE OF LAW⁴

4.47 Insecurity, in all its forms, is an extremely serious problem in Afghanistan. The almost total absence of well-trained and accountable police and judiciary services has led to a culture of security violations and impunity. The existence of tribal militias, security forces loyal to regional power brokers, drug mafias, and terrorist bands fosters insecurity and leads to tensions between these forces and the modest security forces loyal to the Government. Other aspects of insecurity include uncertainties about land tenure (see Box 6.3 in Chapter 6) and lack of a supportive legal system for enforcing property rights. Improving security is a critical element of the growth strategy (Chapter 1), and the recent mini investment climate survey heard from investors that, in places like Mazar-i-Sharif, security remains the major constraint to expansion of businesses (Chapter 5). In this context, achievements in security sector reform lag far behind what is

³ For example, business re-engineering within the Ministry of Finance reportedly has significantly reduced levels of corruption, particularly in the Treasury.

⁴ This section draws mainly from the Government's security sector reform paper presented at the Berlin Conference and SAF (2004), Chapter 6.

required to consolidate the early gains made in state building. Many provinces remain largely autonomous from the Government, and efforts to disarm militias, in sequence with the creation of a national army and police force, must be substantially stepped up if insecurity is to be substantially reduced. Outside Kabul, different powerbrokers and non-Constitutional authorities have varying degrees of power and loyalty to Kabul, and are in competition with each other. A broad assessment of the current writ of the national government across the provinces and border areas highlights the lack of formal state control and the continued co-existence of opposing military forces in the south (elements of the former Taliban) and increasingly in the north.

- 4.48 Enhancing security and the rule of law requires two main thrusts. First, and probably most essential, hearts and minds must be won to achieve a reasonable degree of consensus on the authority of the national government. This requires gaining political, civil servant, and citizen loyalty to Kabul. Second, enforcement capacity must be adequate with a workable judiciary and police force (with military back-up). The current co-existence of formal and informal justice arrangements across Afghanistan is a manifestation of the fragmentation of security, and the critical need for reforms to reclaim popular and national ownership of judiciary services, thereby reducing the prevalence of rough justice under the control of warlords and commanders. Reform efforts need to focus on building core capabilities of judiciary services through legal reforms, capacity building, and new recruitment.
- 4.49 <u>Winning loyalty</u>. Lack of loyalty to Kabul by some provincial Governors and regional powerbrokers, whose militia forces maintain only a semblance of security while being involved at least indirectly in permitting extortion, criminal activities, and drug smuggling, has a significant impact on all segments of society rich and poor. In the past year alone, thousands of security incidents have taken place across the country, claiming the lives of nearly 1,000 civilians, peace keepers, and aid workers. Human rights abuses, including rape and human trafficking (of women and children), have gone unpunished. Criminal acts do not reach the courts. Moreover, the existence of warlords and militia alongside the national government creates disunity, allows crimes to go unpunished, and encourages illegal activities.
- Some of the political interests resisting re-imposition of national authority have deep roots and need to be dealt with accordingly. But weaknesses in fiscal and administrative arrangements contribute to the problematic politics. Delays in payment of civil servants' salaries, under-provision of non-salary budgets, and a high-handed central administration provide provinces with an excuse to not remit revenues to the central Treasury. This contributes to inequalities between provinces, and allows the Governors or local powerholders in resource-rich provinces to claim credit for services with funds diverted from the Government Exchequer. Illequipped, poorly paid, and ineffective provincial and district administrations suffer from poor morale and undermine the image of the national government in the eyes of the people. They cannot do their jobs, or are forced to depend on local commanders or other local political elites who provide funds, thereby further entrenching the power of these interests. Getting funds out to the provinces and districts is therefore critical for the national government, not only to improve service delivery but also to shore up weak loyalties to Kabul. Poll research suggests that there is strong public attachment to the idea of central government – even though citizens are aware of its limited capacity. However, lack of evident Government functionality at provincial and local levels and slow visible progress in reconstruction are doubtless eroding this.
- 4.51 Weak government administration thus contributes to a vicious circle, further eroding loyalty to Kabul with adverse effects on the enforcement of rule of law and revenue collection. Not only are senior police officers usually appointed by local commanders, but police forces are being weakened by the accommodation of large numbers of former combatants in them. These

demobilized forces are usually untrained, often unqualified, and therefore lack the capacity to function as professional police. The lack of professional security forces loyal to the center increases the reliance of administrators on local commanders for security. Timely expansion of international forces into the major cities, as well as the further expansion of PRTs and the ASP, will also be very important. The post-Taliban government has been in power for more than two years, but the international peace dividend has yet to be seen in much of Afghanistan. Moreover, increasing opium production is fueling insecurity at national, regional, and international levels.

Building enforcement capacity. The SAF report suggests that building the capacity of the police has, to date, been limited by poor coordination between the main stakeholders in the police reform process. In addition, military support for the police, whether in the form of Provisional Reconstruction Teams (PRTs) or a detachment of the International Security Assistance Force (ISAF), has been inadequate to provide a secure environment for police reform and capacity-building (the expansion of ISAF out of Kabul to other major urban locations has been extremely limited so far). There are reported to be capacity problems in the Ministry of Interior, as well as difficulties in the chain of command and its perceived legitimacy given ethnic imbalances in staffing. Funding shortfalls, affecting both the major security programs and the Interior Ministry's recurrent budget, have also hindered the reform process. For the judiciary, key steps include basic infrastructure in the main provincial capitals and districts, with adequate security for magistrates. Revision of rules and procedures for appointment, promotion, disciplinary action, and transfer of magistrates to ensure their independence, basic databases of caseload and court decisions, and reconstruction and capacity building in correctional facilities are needed.

D. THE WAY FORWARD

CONTINUE AND DEEPEN ONGOING CORE REFORMS

- 4.53 <u>Public administration</u>. Considerable progress has been made in public administration reform, including the creation of the IARCSC and the PRR program. Beginning to address pay issues through PRR has had an important incentive effect. The introduction of merit-based recruitment through the IARCSC will be an important next step.
- 4.54 In order to develop a professional civil service, one of the key challenges for the IARCSC is to develop a top management group, working together to lead and manage the implementation of civil service reform. Developing such a top management cadre requires that employees with potential to rise to the top are identified early, and tested in a series of challenging positions during the course of their careers. Major, long-term investments are required to meet these needs, including the establishment of a permanent training institution. In the short run a sizeable injection will be required of competent staff on short-term contracts who can be placed in key positions where they are able to play a pivotal and authoritative role.
- 4.55 It will take time for reforms to have a significant impact at the sub-national level, where services are actually being delivered. In addition, civil service reforms need to go beyond basic capacity building, so that the roles, responsibilities, and accountability structures among central units and local administration better reflect the Government's service delivery model (see Chapter 8). While recognizing that the pace of change has to be realistic, delegation of more administrative decision-making closer to where services are being delivered is needed. The ASP offers a vehicle for this, in a way that responds to needs and readiness. The rationalization of the Cabinet's structure also provides an opportunity to clarify roles and accountabilities.

- 4.56 <u>National security</u>. Post-conflict experience suggests that security sector reform including international security provision is the key investment in the early post-conflict years (see World Bank, 2003). Progress will need to occur within the following broad framework:
 - i. A Unified Security Framework: Greater international support is needed for a unifying security framework, where national and international stakeholders adopt a clear reform plan, based on national consensus and national institutions. Currently, security objectives are not fully shared between domestic stakeholders (internecine conflict) and international partners (fight against terrorism). Efforts to bring all security spending within the national budget framework are also needed to create a more accountable force.
- ii. **Ownership in Building Center Periphery Relations**: Enhanced national ownership of the reform process is needed, including a focus on strengthening center-periphery relations.
- iii. **DDR**: DDR objectives need to be realigned as there is neither a standing army to disarm, nor an army in existence to fill the security vacuum created; there needs to be a focus on demobilization of commanders, not just their troops otherwise DDR may not prove sustainable.
- iv. **Priority Reforms and Restructuring**: Administrative reform within the Ministries of Interior, Defense and Justice is of the highest priority, and the PRR program should be stepped up in these institutions.
- v. **Justice**: Reforms in the area of Justice are critical for sustained economic growth, private sector development, combating drugs, and resolving land disputes. Progress with strengthening and reform of the justice sector has lagged so far, however. Given the multiplicity of justice arrangements, it is necessary to install new capacities at central and sub-national levels, and more generally to establish a sound formal justice system. The traditional informal justice system, although widely used and having some advantages, becomes highly inequitable and vulnerable to corruption where it is controlled by warlords and factional commanders.
- vi. **Army and Police**: Training of the new national army and police needs to proceed on a fast track, but in line with building such capacities, provincial and district government capacities will need to be strengthened around the provincial Governor's office, including through the ASP.
- 4.57 <u>Fiscal management</u>. Over the medium-term, cautious budget management is required to prepare for the eventual decline in external aid. It is necessary to properly cost proposed policies, integrate the ordinary and development budgets, and develop a multi-year fiscal framework:
 - i. **Health and education**. In education the multi-year implications of recruiting large numbers of teachers should be costed, taking into account the impact on the wage bill and needs for training and equipment. For health, integrating the ordinary and development budgets in a multi-year framework is required to assess the medium-term affordability of health services (currently mainly financed by donors through the development budget).
 - ii. **Security costs**. The affordability of large security forces, currently financed by external assistance, should be assessed against the Government's multi-year framework.
 - iii. **Operation and maintenance costs.** A critical goal of the integration of the ordinary and development budgets is to plan for operating and maintenance costs of the reconstruction program and to give adequate consideration to cost recovery (see Chapter 5).
 - iv. **Salary and pensions**. As pressures to increase salaries and pensions continue, reforms in pay should be costed and remain in line the Government's multi-year fiscal framework.
 - v. State-Owned Enterprises (SOEs). Decisions on SOEs (currently mainly defunct) should be based on a detailed analysis of the fiscal implications of their activities.

vi. **Debt management**. Uncertainties about the level of debt (related to debates about claims on previous regimes) should be clarified so that the Government builds its multi-year budget framework on a sustainable debt scenario.

DEVELOP MOMENTUM IN PRIORITY AREAS

4.58 Reduce vulnerability to corruption. The fight against corruption is best mainstreamed as part of the broader public administration reform program. Anti-corruption bodies established in other countries have often been largely ineffective in curbing corruption. A number of priority corrective measures have been identified (see Table 4.7).

	Table 4.7: Priorities for Reducing Administrative Corruption						
A	ctivities	Specific Priorities	Overall Strategy				
Private sector	Formal	Adopt the draft private investment law, draft and approve new laws regulating the establishment and functioning of foreign and domestic companies. Developing the enabling legislative, institutional, and regulatory framework for implementing investment policy (Chapter 5). Strengthen the MoF office of taxation and revenue departments, the Judiciary and Attorney Generals Office. Conduct an extensive evaluation of national NGOs, their activities and accounts, to identify those that are profit seeking. Refine the current NGO code of conduct to include a minimum requirement for independent audit and the annual publication of accounts, including identifying the names of Board Members.	Re-regulating activities where appropriate or deregulating activities to match weak enforcement capacities.				
P	Irregular	Reform the customs service (as under the Customs Modernization Program). Provide tighter border controls through better trained and motivated border guards.					
	Illegal	Strengthen Counter Narcotics Directorate and law enforcement capacity (e.g counter narcotics police) while ensuring that broader economic and poverty aspects are fully taken into account in drugs strategy (see Chapter 7)					
	Extra-legal	Regulate hawalas cautiously.					
Public sector	Constitutional	Adopt and implement the draft Procurement, Public Finance and Expenditure Management, Civil Service, and Investment laws. Adopt the draft Ministerial Code of Conduct and introduce asset declarations. Support reforms to the Auditor General's Office and Attorney General's Office. Introduce awareness of anti-corruption into core civil service training modules for existing and new recruits.	Enforcing penalties on individuals for corruption. Improving transparency and public access to information.				
Pul	"Captured"	Support for Municipal governments, with a focus on service delivery not on rent extraction. Prioritize municipal reform programs.	Simplifying business processes to deter collusive relationships.				

Reduce reliance on the second civil service. The "second civil service" in Afghanistan will continue to exist for some time, along with significant donor assistance and while Government capacity remains weak. The incentives for donors to pay high rates to consultants and staff to maximize the prospects for effective project implementation are well-known, and although these can be moderated by strong expressions of concern by the Government, the problem will remain. As outlined above, the Government is moving in key areas to strengthen the capacity of its civil service, in particular through the PRR program, as well as more comprehensive pay reform. To maximize the benefits of these reforms, donors and aid agencies will need to make every effort to control their use of salary top-ups and not recruit people at pay levels far above what can be reasonably offered by Government, or at a minimum coordinate their pay policies with the Government. Government also needs to maintain tight discipline on compensation levels that it pays to individual consultants and that it approves in firm contracts.

There is now a comprehensive menu of options for enhancing capacity within the Government (see Table 4.8), which should assist the Government in setting rates for consultants that it contracts, and should also provide a baseline for donor agencies' compensation policies.

	Table 4.8	Options for E	nhancing Capacitie	s within Government	
:	Interim Additional Allowances under PRR	PRR Super-scale	ARTF Expatriate Window	TAFSU	Lateral Entry Program
Parameters	Key officials in PRR agency	Restricted to key officials in PRR agencies	In exceptional circumstances where the case is clearly made and exceptional candidate available	Short term consultants where the need is clearly justified and a terms of reference submitted to TAFSU	Key positions in each ministry through basic capacity assessment
Salary range	Upto \$300 per month	Up to \$2000 per month	\$3000 - \$5000 per month	\$200 - \$700 per day and DSA at UN rates	\$1000-\$2000 per month and in exceptional circumstances higher

4.60 <u>Further integrate external assistance within the national budget</u>. External assistance needs to further strengthen rather than undermine the budget processes. The Government's efforts to integrate the development program and the ordinary budget (see Box 4.3) need to be supported. Donors should support only projects that are in the budget (i.e. that have gone through the decision-making process that leads to the budget) and should progressively channel more of their assistance through the Government Treasury. Over time external assistance should move toward programmatic support. This requires further building the Government's capacity, raising fiduciary standards (see accountability mechanisms above), and developing sector-wide strategies and programs. The ARTF is already largely programmatic (through its support to the ordinary budget), and its support is conditioned on fiduciary standards monitored by an international firm. Donors should have increasing comfort to move more assistance through Treasury channels as the Government is establishing a track record through compliance with benchmarks in the IMF's staff monitored program and a proposed Bank budget-support operation.

5. ENCOURAGING AND SUPPORTING PRIVATE SECTOR DEVELOPMENT

- 5.01 A dynamic private sector will be essential for Afghanistan to achieve the robust, sustained economic growth that is necessary for national poverty reduction, state-building, and other reconstruction objectives. Tremendous entrepreneurial talents exist in Afghanistan, but in order to be the "engine of growth" the private sector must be able and encouraged to move beyond the bounds of the informal economy (see Chapter 3). While Afghanistan will continue to have a great many small, household and family-based businesses in agriculture, handicrafts, trade, and other services, some enterprises need to grow into medium or even large firms, thereby becoming a source of competitiveness for Afghanistan. The challenge for the Government in encouraging and supporting private sector development is (i) to support through macroeconomic policies a strong demand environment for the private sector, i.e. by maintaining robust economic growth (Chapter 1); (ii) to create a structural and regulatory enabling environment in which private enterprises can compete and grow; (iii) to ensure that key infrastructure services (power, roads, water, telecommunication, etc.) are efficiently provided to the private sector; and (iv) to help the private sector build capacity (including through financial services and business support services) so that it will be able to respond effectively to opportunities.
- 5.02 The SAF report outlines a number of key characteristics of the Afghan investment environment that will need to be taken into account in the private sector support strategy:
- i. Afghanistan is a land-locked country, with porous borders and surrounded by neighbors with different trade and investment policies, in many cases quite restrictive.
- ii. The Afghan economy is largely informal and undocumented, with the informal economy including most importantly the illegal drug industry (see Chapters 1 and 7).
- iii. Insecurity severely constrains the most productive private sector development and channels it into shorter-term activities.
- iv. Infrastructure constraints, nationally and in the region, undermine the cost efficiency of trade and transit and thereby adversely affect private sector production and profitability.
- v. Afghanistan's rich underground resources are under-exploited, and large-scale industry is still in its infancy.
- vi. Afghanistan's labor market is already highly integrated into the regional economy, as a result of the large numbers of refugees and economic migrants.
- 5.03 Section A of this chapter pieces together a picture of Afghanistan's non-agricultural private sector (agriculture is covered in Chapter 6), based on available information. Section B discusses the constraints affecting private sector activities. Section C summarizes the Government's strategy for private sector development and outlines priorities for moving forward.

A. THE AFGHAN PRIVATE SECTOR, ITS POTENTIAL, AND CONSTRAINTS

THE ENTERPRISE SPECTRUM

- 5.04 At the core of private sector development are business enterprises. Different types of enterprises have different roles in stimulating economic activity, growth, and poverty reduction. They also differ in the constraints they face. While some policies will have effects across the board, others may affect different enterprises differently. Table 5.1 summarizes the enterprise spectrum consisting of formal enterprises plus those that have potential to become formal.
- 5.05 At one end of the spectrum are **large enterprises** (generally defined as those with over 250 employees), which are extremely few in Afghanistan at present although a number of larger

companies are beginning operations. Examples include the two telecommunications providers (AWCC and Roshan – see below), Coca Cola, and the new Hyatt Regency hotel. Many large firms are funded by foreign investments, but as they are likely to be small in number this group will not make a major direct contribution to employment. Their main contributions are likely to be as (i) efficient providers of critical services, such as mobile telecommunication or distribution networks, or products, such as cement and fuel, with downstream effects on other enterprises; (ii) as major vehicles of foreign investment, whose success will have an important signaling effect; (iii) as catalysts for introduction of modern technology, methods of management, and enterprise operation that may have a demonstration effect on other firms; (iv) as incubators of newer, smaller, enterprises; and (v) as providers of much needed Government revenue.

Table 5.1: The Enterprise Spectrum							
Enterprise size	Examples	Direct impact on growth	Direct impact on employment	Catalytic impact on other firms and on overall efficiency in economy			
Large	AWCC, Roshan,	Moderate	Low	High			
-	Hyatt Regency Hotel	Low	Moderate	Low			
Medium	Karizma Construction	High	High	Moderate			
Small (dynamic)	Import / Exports Firms	Moderate to high	High	Low to moderate			
Other small and micro	Carpet Makers	Low	High	Low			

- 5.06 **Medium-sized enterprises** typically have 50-250 employees. They are likely to be found in construction and scattered in other services, but would also be expected to emerge in manufacturing. The bulk of their investment is domestic but with support provided by expatriate Afghans. This group of enterprises would be expected to be a major source of employment and the main base of industrial development and private sector development in Afghanistan.
- 5.07 **Small and micro enterprises** will be an important source of employment and incomes for the poor, and hence a driver of poverty reduction. Their importance in aggregate means that they will also contribute to overall economic growth. However, relatively few small enterprises will be dynamic and a significant source of efficiency gains in the economy. Such enterprises may graduate into medium scale and some might become large enterprises over time. The extent to which this happens will depend on the degree to which the business environment in Afghanistan encourages successful entrepreneurs to shift into the formal sector.
- 5.08 A number of private businesses (especially construction contractors) are registered as NGOs, reflecting the peculiarities of the situation in Afghanistan (see Box 5.2). While inappropriately registered and benefiting from their non-profit, tax-exempt status, these enterprises constitute an important reservoir of technical and management capacity, and could be moved formally into the private sector and thereby become a source of dynamism.

CURRENT PRIVATE SECTOR ACTIVITIES

5.09 Afghanistan possesses a rudimentary manufacturing base with most factories in Kabul and a few major cities such as Herat and Mazar-i-Sharif. A significant component of current manufacturing is in traditional activities, such as carpet weaving, dried fruit production and processing, and other small-scale activities. Transportation services and construction are two major traditional private sector service activities. Private entrepreneurship has recently ventured

into a number of areas that are non-traditional in the sense that these either did not exist before in Afghanistan (e.g. mobile phones) or were reserved for the public sector (e.g. airlines and banks).

Examples of Traditional Activities: Carpets and Raisins. The bulk of Afghanistan's carpets are produced in villages, by women weavers. These find their way to export markets through a network of domestic markets and traders. During the conflict many carpet weavers and traders migrated to Pakistan, mostly to Peshawar. As a result, a large proportion of carpet exports in Pakistan's trade statistics are attributable to the Afghan carpet industry – in Afghanistan, or displaced in Pakistan. Raisins, once the most successful Afghan export, have been hampered by damage to orchards and processing plants, although the recent preferential trade agreement with India has seen Afghan dried fruit exports back in fourth position in that market in 2003 – a major recovery. If traditional activities, such as carpets or dried fruits, are to contribute significantly to

broad-based growth, it will be important not only to revive production but also to ensure that the smaller players, especially producers, benefit more from these activities. Recent studies of carpet and raisin markets indicate that producers get only a small share of the price paid by the final consumers, for example, 8-15% of the final price in the case of carpet weavers. Revival will not necessarily mean going back to old methods of production, processing, and marketing; for some activities, particularly agro-processing, there is much greater premium on quality assurance than 20 years ago.

5.11 <u>Construction</u> is booming in Afghanistan and is expected to continue to be an important driver of private sector activity. Most construction of roads and new schools and clinics is being implemented by private firms (many registered as NGOs – see Box 5.2), in the case of roads largely by international contractors. Afghan companies

Box 5.1: A Raisin Factory in Kabul

There were eight raisin processing factories in Kabul in the 1980s. Currently only one of them is operational, which on the day visited was processing raisins for export to Russia. The equipment is old, bought in 1964 from California, and has worked continuously since then, all the way through the war. Raisins are shoveled onto the conveyor manually. They are washed and winnowed, and then paraffin is sprayed on them. After that, women and boys manually sort the raisins and remove the remaining cap stems, before they are loaded into 12 kg cardboard boxes. Approximately 1/2 of the process requires manual labor. The line can process 4-5 metric tons per hour.

The factory manager claimed to have 250 employees. However, there were only around 30 people working at the time of visit, about 2/3 women and children and 1/3 men. At busy times of the year the factory operates double shifts. The factory operates all year around except for 15-20 days when it is shut for plant maintenance. The factory processes raisins for 15 to 20 exporters during a year. Usually the exporting company pays for everything including labor wages, and the factory owner charges Afs 500 per metric ton of raisins processed. A representative from the Raisin Export Promotion Institute visits to ensure the quality of raisins for export. The factory also has its own small laboratory. (AREU, 2004)

generally do not have sufficient experience, skilled personnel or equipment to handle larger contracts, although many larger Afghan contractors based in Peshawar and Quetta could be encouraged to return. However, many Afghan companies have successfully completed contracts for primary roads and, as sub-contractors to international companies, are increasingly becoming eligible for contracts for secondary road contracts too. The Afghan-owned construction industry is growing rapidly. It is estimated that there are approximately 20-30 medium sized companies with a turnover of US\$1 million or more and another 30-40 companies with turnover of between US\$200,000 and US\$1 million. Some donors are trying to ensure greater participation by Afghan companies through policies such as local content requirements.

52

¹ Studies of the carpet and raisin markets suggest that traditional informal markets are characterized by some non-competitive features. A relatively small group of businessmen may dominate major trading activities, excluding new entrants in various ways including price manipulation, possession of capital (when credit is unavailable to others), political influence, and high levels of vertical integration at the top of the chain. (see AREU, 2004).

Box 5.2: Non-Governmental Organizations (NGOs)

In the absence of an effective state, NGOs have fulfilled a major role in the delivery of both relief and development services in Afghanistan. The centrality of their role was heightened by donors' desire to bypass direct support for the Taliban regime by channeling resources via the UN system, or through international and national NGOs. As a result, there are now more than 2,000 NGOs registered in Afghanistan, and a number of international NGOs have over 10,000 employees, working largely in the areas of health and education and provision of humanitarian services. In many ways, NGOs took on *de facto* the state's role in service delivery.

Currently NGOs are operating across Afghanistan in activities as varied as education, health, humanitarian relief services, water supply, refugee return, etc. Initial estimates indicate that in both 1382 and 1383, on the order of US\$300-500 million per year was being channeled through NGOs.

The legal environment, legal texts, codes, legislation, and decrees do not adequately address the expansion of civil society in Afghanistan. The lack of regulation has also led to a plethora of for-profit organization masquerading as non-for-profit organizations – undermining the legitimacy of the formal economy and displacing the private sector. The Government's development strategy requires greater differentiation between economic and civil society actors.

In 2003 the Ministry of Planning, responsible for registration of NGOs, drafted new legislation that would oversee the work of both national and international NGOs. While not yet promulgated, the law foresees the establishment of a Commission to evaluate NGO capability, quality, and accountability. In principle, existing legislation is currently being enforced by the Ministry of Planning, but in practice capacities are too weak for it to be effective.

The Ministry of Planning believes that a large number of NGOs would probably have their status changed because they do not conform with the new definition. The 2004 mini investment climate survey conducted by the World Bank in Kabul, Mazar-i-Sharif, Kunduz, and Jalalabad found that a number of private companies were registered as not-for-profit organizations.

While the new law needs to protect the rights of legitimate not-for-profit organizations so as to enhance their effectiveness and more generally facilitate a flourishing civil society, it must clearly differentiate between NGOs and contractors — many of which are involved in the construction industry. The law needs to increase the accountability of NGOs through clear management structures, the publishing of annual reports, public access to accounts, and external audit. Profit-seeking organizations should formally register as such, with the Ministry of Commerce and the Afghan Investment Support Agency (AISA). Taking the poor regulatory capacity of the Government into consideration, an NGO Code of Conduct to allow for self-regulation and increased transparency would seem a workable option. In the longer term the economy will benefit significantly if the large number of de facto private concerns currently registered as NGOs are formally incorporated into the private sector.

5.12 Construction materials. The construction boom has led to high demand for construction

materials, such as cement and cement blocks, wood, steel and steel products, bricks, aggregate and sand, plumbing products, and sanitary fixtures; and glass (see Box 5.3). Most demand is met through imports (mainly from Pakistan, Iran, Russia, and to a lesser extent UAE and China), since there is very little manufacturing capacity in Afghanistan. There are three basic trade patterns: (i) large contractors import materials for their own use; (ii) import/export companies buy from manufacturers and sell to wholesalers, who in turn sell to retailers and large consumers; and (iii) manufacturers export directly and sell to Afghan wholesalers (relatively rare). Some barriers to entry exist at the lower end of the commodity chain. Lack of credit, and vertical integration of the top end of the business, make it difficult for small and medium-sized businesses to expand. Corruption appears to be endemic, and bribes to municipalities, police and, judicial services act as a disincentive to market engagement. The

Box 5.3: Construction Materials in Mazar-i-Sharif

Mazar-i-Sharif is the economic hub of Balkh province. The province borders Uzbekistan, which connects Afghanistan with the main import routes from Russia and other former Soviet Union countries. The city of Mazar is located 90 km south of Hairatan port on the Afghan-Uzbek border. It is the main commercial center in the north and both a primary market and distribution point for construction materials imported from Russia. The regional customs office is located in Mazar. Dozens of trucks with imported wood and steel are always parked in the compound of the customs office waiting for paperwork to be completed and duties to be paid before they move on. Drivers usually spend 1-2 days there.

The "bazaars" in construction materials are booming. There are four big markets in the city as well as numerous small shops in the central part of the city. There is some price difference between goods in Mazar and those in other cities. Usually materials imported from Russia are cheaper here than in Kabul or any other city in Afghanistan. Smuggled goods from Pakistan, such as plywood, also reach the markets of Mazar, which is also home to many large importing companies. Barakat Construction is among the largest. It has been trading for 45 years and mostly imports steel and wood from Russia and exports raisins to Moscow (AREU, 2004).

industry currently lacks quality regulations to protect against low-quality materials which often come into the market, and sub-standard construction is common.

- 5.13 <u>Transport</u>. This was an important activity during the conflict, and private transport companies have expanded rapidly since the end of the war. There are a number of flourishing freight and passenger transport companies (the government truck fleet has stopped working). Estimates of the total size of the private truck fleet in Afghanistan range from 47,500 to 80,000. There are 165 registered bus companies with approximately 14,000 buses (the majority of these are minibuses and vans), and the number of registered taxis rose from 17,000 in 2000 to 33,500 in 2002. The Government-owned Millie bus company operates 963 vehicles, mainly in Kabul, and the balance are privately owned and operated. The costs of entry into the market are not high.
- 5.14 Infrastructure. The largest private investment in infrastructure has been in telecommunications. While very modest fixed-line telecom services are provided by the public sector, there are two private mobile operators. The first, AWCC, offers pre-paid GSM services in four major cities. It is a joint venture 20% owned by the Ministry of Telecommunications and 80% by Telephone Systems International, which is controlled by an Afghan investor providing management. An international competitive tender process in 2002 resulted in the award of a second mobile license in January 2003, to Roshan, owned by a consortium led by the Aga Khan Fund for Economic Development (51%), Monaco Telecom International (35%), MCT Corporation (9%), and Alcatel (5%). Total investment in the two mobile networks is reported at over US\$180 million, representing most direct foreign investment in the country. The number of connections has increased from 57,000 in 2000 to at least 200,000 by December 2003 (including both mobile subscribers and fixed lines). Total tele-density has increased from 2 per 1000 to at least 8 per 1000, mostly due to Roshan and AWCC. Competition between the two privately owned mobile networks has resulted in prices consistent with international norms.
- 5.15 Currently there is very little involvement of the private sector in the main electricity generation, transmission, and distribution system. However, there are thousands of generators in operation which are privately supplied and maintained. These range from household usage of very small generators to workshops and small businesses using diesel-powered generators of a significant size. Since the end of major conflict in Afghanistan, a private water and sanitation industry has emerged. International agencies typically use either private contractors or a combination of private contractors and their own implementation operations to construct wells, manufacture hand-pumps, and install systems. There are a number of Afghan hand-pump

suppliers operating (see Box 5.4 for an example), which provide an illustration of how public sector demand, in is case from international aid agencies, can stimulate Afghan private enterprise.

5.16 The growing importance of the construction industry as an area of investment and its potential for the future are reflected in the composition of new investment projects. Box 5.5 discusses recent investment projects benefiting from services provided by AISA.

Box 5.4: Zam Zam Industries: A Small Water-pump Manufacturer

Zam Zam Industries is a hand-pump manufacturing and metal fabrication business. It was set up in Pakistan four years ago by four former employees of an international NGO and relocated to Kabul in the fall of 2003. It now has 25 employees, including 4 engineers and 10 skilled craftsmen. The factory is currently producing approximately 300-400 pumps per month which sell for between Afs 7,000 and Afs 12,000 (US\$140-240). The company has two sales channels. Approximately 60% of the company's output is made to order for NGOs and international organizations. The remainder of its output is sold to private buyers through a network of eight shops around the country. Zam Zam's competition comes from both Afghan and foreign companies. Zam Zam is diversifying into new products. It is currently working on an order for an international construction company and is also negotiating an order for doors and windows for an international aid agency.

Construction accounts for 25% of projects and more than half of expected investment volume.

Box 5.5: Characteristics of Recent Investments

According to information submitted to AISA on 84 recent investment proposals, these enterprises together expected an initial investment of about US \$120 million and total employment of about 4,000. About a quarter (22) of these projects are in construction, accounting for more than half the total expected investment (\$69.3 million, or 58%), and half of the total expected employment in the 84 projects (2,000 jobs). Next in importance are 26 manufacturing projects, covering a wide range of activities, with an expected investment of US\$21 million and employment of about 1,150. Three banks and two hotels account for another US\$20 million in initial investment but only 140 jobs. The remaining investment proposals comprise is a number of service-oriented enterprises and other miscellaneous activities. Only five projects show an initial investment of US\$5 million or above; these include two construction projects, two banks, and one beverage manufacturing project. Another 17 show an initial expected investment of between \$1 million to \$5 million. About 50 projects have an investment of \$100,000 or less. Only 12 projects are expected to employ more than 100 people; another 11 are expected to employ between 50 and 100 people. A little more than half (58%) of the projects, accounting for 24% of the investment value, are sponsored by Afghan investors. Sources of foreign investments include Germany (6), Pakistan (4), UK (4), Iran (3), and the USA (2).

5.17 The primary group of potential foreign investors for Afghanistan currently consists of returning Afghan nationals who left the country as many as 25 years ago for Europe, Australia, North America, and countries in the region. There are also interested investors from countries that have traditionally had trade ties with Afghanistan, such as India, Iran, Pakistan, Turkey, and Uzbekistan, as well from U.S. and European companies. Some foreign investors view Afghanistan as a central business "hub" and vital trade route, where the Middle East meets Southern, Central, and Southeast Asia. In addition, some businesses are striving for "first mover advantage" in establishing a presence in Afghanistan. There has been some interest expressed by potential investors in power, telecommunications and internet services, banking, business hotels, housing and related infrastructure, agro-business, textiles and steel, and the oil and gas industry. The potential for sizable foreign investments to materialize if conditions are right is illustrated by nine investments newly registered by AISA, which have a total expected investment value of US\$388 million and an estimated employment once operational of 9,215 people. However, both domestic and foreign investment are severely hampered by a number of serious constraints.

B. CONSTRAINTS TO PRIVATE SECTOR DEVELOPMENT

- 5.18 A rigorous investment climate survey has not been done for Afghanistan. However, a simple survey carried out recently by the World Bank helps identify the major constraints faced by private enterprises. The survey covered about 150 business firms in Kabul, Mazar-i-Sharif, Jalalabad, and Kunduz. Enterprises were provided a list of possible constraints (derived from the World Bank's core investment climate survey questionnaire) and asked to identify if these were severe, moderate, minor, or not constraints on their business operations. The results are summarized in Figure 5.1, indicating the top five investment constraints as: (i) access to land; (ii) lack of water; (iii) lack of electricity; (iv) poor communication facilities; and (v) transportation. Investors were also asked to identify on their own the three most important constraints they faced. Poor security and access to finance were cited as among the three most important problems in all four cities, but security is the number one problem in Mazar and only the number three problem in the other three cities. Transportation and access to roads is among the top five problems in Kabul, Kunduz, and Jalalabad but not in Mazar. Difficulties in getting visas is among the five most serious problems in Mazar and Kunduz but not in Kabul and Jalalabad.
- 5.19 Results also differed by sector (not captured in Figure 5.1). Traders most frequently complained about lack of finance, transportation, non-existent banking services, and visa facilities. Construction companies referred to lack of security and supply of inputs as the key constraints. Corruption was not seen as a major constraint as investors appear to have classified

this as a normal and necessary business transaction. A number of specific constraints faced by the private sector are discussed more specifically below.

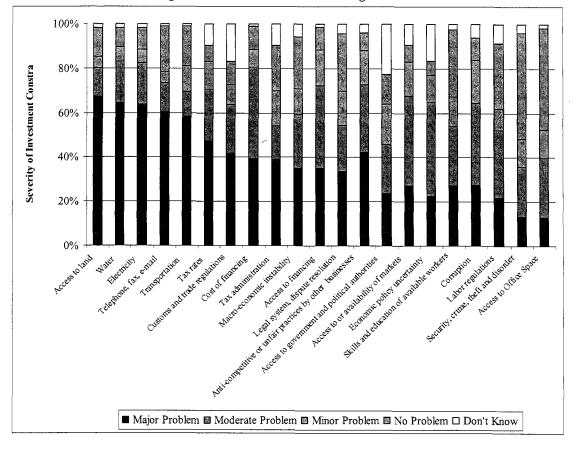


Figure 5.1: Results of Problem Taking Exercise

- 5.20 <u>Land</u>. The scarcity of serviced land, as well as unclear ownership of land, is a major constraint to investment in Afghanistan. Land titling is difficult, and often multiple documents exist for the same piece of land. The return of refugees is compounding the problem, with disputes being common. The scope for resolving disputes through the court system is limited given inadequate court and judicial capacities, lack of necessary legal expertise, and insufficient guidance provided by law (there is no formal company law). Property rights are thus unclear and insecure. Land cannot be collateralized easily and hence cannot be used to generate financial resources or to set up small businesses. To overcome land and other constraints, the Ministry of Commerce (MoC) is establishing an industrial park outside of Kabul.
- 5.21 <u>Electric Power</u>. As in many developing countries, inadequate and unreliable power supply (discussed at length later in this chapter) is a major constraint on private sector activity in Afghanistan particularly in the industrial sector. Due to a combination of the direct effects of war, lack of maintenance, and theft of spare parts and equipment, power supply is erratic and unreliable. In addition to generation problems, Afghanistan has no national grid and suffers from severe transmission and distribution limitations. Lack of adequate power supply increases costs for private firms who are forced to make alternative arrangements.

- Access to finance. Banking services in Afghanistan remain severely limited. The passage of the Central Banking Law and the Commercial Banking Laws in September 2003 and the entry of several commercial banks marks significant progress. But there is much to be done before financial services are restored to the level required for meaningful trade and investment activities. State financial institutions are largely non-functional. The new private banks have not yet started lending to industry, and it appears that at least some of them will not be inclined to do so in the near future. Local enterprises suffer from a shortage of capital, and trading activity and industrial development have been adversely affected. The absence of a functional formal banking system also prevents the development of a bonding or monetary guarantee system for vehicles or cargo in transit.
- 5.23 Security. This remains a major problem for private enterprises in Afghanistan, although the severity of insecurity may differ between locations. Poor security increases the risks of investment, increases transactions costs, and thereby deters investors, particularly foreign investors who have other places to invest. Poor security also raises the costs for existing businesses, e.g. through the need to hire security guards (on the Kandahar/Kabul highway Louis Berger employed over 1,000 security guards just to protect the workforce and equipment). It also raises transport costs in general by imposing limitations on operating hours, restricting the flexibility of truck operations, and sometimes requiring the use of convoy systems.
- 8.24 <u>Risk mitigation</u>. Insecurity as well as other factors increase the perceived political risk of doing business in Afghanistan. The Government strongly encourages foreign direct investment, but without political risk insurance many investors may take a "wait-and-see" approach.² Domestically as well, Afghanistan is acutely underinsured. The Afghan National Insurance Company (ANIC), the sole insurance company operating in the country and holding a monopoly on insurance functions, lacks trained staff and has a poor track record in paying out on legitimate claims. Lack of insurance has a significant effect on private sector activity. Most international shipping lines do not allow their containers into the country. Within Afghanistan, cargo moves under either owners' risk or carriers' liability (at much higher freight rates), discouraging trade.
- 5.25 Transport and trade logistics. Transit-related trade costs are high in Afghanistan due to inefficiencies in the present transit system, including: (i) non-existent or poor state of trade and transit infrastructure;³ (ii) very poor condition of the road network; (iii) short internal hauls on transit routes; (iv) insecurity; and (v) numerous checkpoints along the routes. With the limited exception of some direct road transport from Karachi to Kabul, all of Afghanistan's foreign trade is transshipped, which raises costs directly (e.g. handling charges) and indirectly (loss and damage). Because international shipping lines do not allow their containers into the country most cargo, subjected to multiple handling, is thus break bulk cargo, vulnerable to handling loss and damage. Coordination between transporters in Afghanistan and transit countries, and between shippers and customs officials, is poor because of the lack of professional transit agents and poor communications. A local freight-forwarding industry was very active prior to 1975 but is non-existent today. There are no norms of accreditation for freight-forwarders.

² Afghanistan is now a member of the Multilateral Investment Guarantee Agency (MIGA), although the total volume of political risk insurance so far provided to foreign investors has been small.

³ Border facilities are mostly run-down, congested, or in many cases only partially functional. Almost all border facilities have no external communication links or IT setups, and have mostly unreliable power supply. Inadequate physical infrastructure also constrains operations at nearly all Inland Clearance Depots (ICDs).

5.26 Quality and standards. Afghanistan has no metrology, standards, testing, and quality (MSTQ) infrastructure; as a result the country is often a dumping ground for sub-standard goods. Export development also is inhibited given the high quality standards demanded by international markets, especially for agro-based products. Without a proper MSTQ system, enterprises are

unable to access information on standards, calibration, and product testing facilities. Existing limited arrangements for quality control are generally ineffective (see Box 5.6).

5.27 Regulatory burden. Although there have been improvements in the regulatory regime, including streamlining business registration, customs procedures, and trade licensing systems, there are still numerous excessive regulatory burdens. For example, the transaction costs of transporting goods within Afghanistan are raised directly by multiple fees and taxes, and indirectly by delays and

Box 5.6: Quality Certification for Raisins There are no gazetted grades or standards, cleanliness rules, or public health inspections. The Afghan Raisin Export and Other Dry Fruit Export Promotion Institute, a non-profit body under MoC, has offices in Kabul, which are equipped with a small lab recently fitted out by the Japanese government, as well as offices in Kandahar, Mazar, and Jalalabad. Its role is to provide services to producers and regulate the quality of exports. It issues a certificate of "quality control" after carrying out laboratory tests, a procedure for which they charge Afs 50 per metric ton. Provincial departments of the Ministry of Agriculture and Animal Husbandry (MAAH) also provide a certification service to exporters of raisins. But such certification is rarely based on laboratory testing.

uncertainties due to multiple checkpoints along the routes. Provincial agencies interfere by imposing informal procedural requirements. Dealing with municipalities remains a big hassle. (See Box 5.7 on the regulatory problems faced by Roshan, the private mobile operator, which pre-date recent improvements.) While business registration and overall trade licensing have been streamlined, obtaining specific licenses, e.g. for operating in certain sector such as pharmaceuticals, may still take considerable time.

- 5.28 <u>Corruption</u> by public sector employees is considered a major constraint to business (see Chapter 4). Private sector operators state that bribery to police, judicial services, municipal and other sector Ministry staff is almost a daily affair and often US\$3-4,000 is paid in bribes to municipal staff just to gain access to land. Anecdotal evidence suggests that municipal Construction Commissions are involved in corruption and bribery.
- 5.29 <u>Labor</u>. Because of low literacy levels and the lack of training facilities, qualified management and service staff are scarcely available, and most labor training takes place on the job. The lack of qualified employees is exacerbated by the barriers against women being employed in certain jobs, as well as a dysfunctional education system in terms of preparing students to exploit future labor market opportunities. Since formal employment opportunities are very limited, further skill enhancement does not occur to any significant extent.
- 5.30 <u>Legal framework for private sector development</u>. Afghanistan has inherited many laws, regulations, and procedures that inhibit trade and investment instead of encouraging it. A legal framework that allows businesses to start up easily, to function efficiently while they are in operation, and to exit the market in a timely and efficient manner is needed. An active program of legal reforms is currently underway in Afghanistan with donor support, although the proposed investment law has faced considerable delays in gaining approval. The adaptation of foreign laws to the Afghan context and translations of English drafts are important challenges to legislative reform in Afghanistan.⁴

⁴ Several important pieces of legislation relevant for private sector development are at an advanced stage of preparation: the Foreign Investment Law (currently under discussion by the Cabinet); the Decree on the Transfer of Government Property (awaiting submission to the Cabinet); the draft Decree on Corporatization of Telecommunications; the draft Company Law (under review by MoC and MoF; and sectoral laws such as those on telecommunications and petroleum (under review by the relevant working groups) and mining.

Box 5.7: Constraints Faced by a Private Mobile Telephone Operator

Despite its success Roshan, one of the two private mobile telephone operators in Afghanistan, encountered many obstacles along the way, ranging from poor physical infrastructure to insecurity and excessive Government bureaucracy. While not unexpected, these constraints added to the time and cost of doing business for the company. *Infrastructure*. Establishing a mobile telecommunications operation throughout Afghanistan requires significant amounts of personnel and equipment to be transported around the country. The poor state and lack of security on the roads and unreliable local air service meant that Roshan found it necessary to lease a plane to transport its staff and equipment within the country.

The lack of reliable electricity supply in Afghanistan has been a source of difficulties for Roshan. The company had to install power generators at all of its sites. Every base-station has two 16kW generators, and there are pairs of larger 250kW and 350kW generators at its major switch and control center sites. To date, Roshan has spent \$3m on generators as a result of the unreliable electricity supply. By the end of 2004, the company expects to have 220 sites operational in Afghanistan, by which time the annual maintenance costs of Roshan's electricity generation capacity will exceed US \$1m. In order to reduce the cost of generation, Roshan is considering solar power solutions for its base sites

Bureaucracy. Dealing with the Government bureaucracy has been a challenge in some respects. For example, three licenses were required from the Government before Roshan could begin operations – an investment license, a trading license, and a telecommunications license. The investment license required 19 signatures of Government Ministers and officials, and it took 18 months to obtain a trading license. A similarly laborious process was involved in registering the "Roshan" name, which also required 19 signatures. The company has also had to deal extensively with municipal authorities for everything from general permission to operate in a town to specific authorization to carry out even very simple civil works such as repairing drainage channels. In Jalalabad, for example, Roshan found that permission was required from the municipal authority to operate in the city.

Roshan's experience provides clear evidence of improvements over time, however. Customs clearance delays have been reduced considerably, for example. More generally, Roshan's interactions with various Government agencies appear to have led to improvements in policies and processes, improving the business climate and demonstrating the value of private sector feedback.

5.31 <u>Assets locked up in state-owned enterprises (SOEs)</u>. Afghanistan has about 70 SOEs, many of which are defunct and none are operating at full capacity. Most SOEs lack resources to carry out major restructuring. Moreover, many are overstaffed and lack management capability to increase capacity utilization. Many SOEs have considerable surplus land attached to them that is not required for their operations.

C. GOVERNMENT STRATEGY AND IMPLEMENTATION PRIORITIES

5.32 The Government has placed the private sector at the center of its development strategy. Two of the three Pillars of the NDF relate to the private sector — one directly as private sector development itself and the other indirectly in terms of infrastructure for private sector development. Beyond general pronouncements and strategy documents, the Government has been actively pursuing pro-private sector policies and has generally avoided actions which would adversely affect the private sector, such as resurrecting state-owned enterprises or restoring public sector procurement and trade in certain commodities. On the structural reform front, good progress has been made in trade reform and in liberalizing the financial sector. Nevertheless there is a long way to go in improving the investment environment and in providing more adequate infrastructure for the private sector, two key prerequisites for strong private sector development, and in shifting incentives in favor of the formal economy in the interest of greater competitiveness, efficiency, and growth.

IMPROVING THE INVESTMENT CLIMATE

5.33 The Government recognizes that a sound investment climate is essential if private enterprise is to be the driving force for broad-based and sustainable growth in Afghanistan. Key elements include: (i) security and law and order (see Chapter 4); (ii) macroeconomic stability (see

- Chapter 3); (iii) the policy, legal, and institutional framework; and (iv) availability of critical production inputs (e.g. land, labor, and infrastructure discussed in the following section). Private sector development requires an enabling policy framework that is clear and predictable. The Government has made a strong commitment to such policies and has taken a number of steps in this regard. A conducive legal framework and a fair and effective judicial system to settle disputes, enforce contracts, and protect property rights and investments is required, and a program of legal reforms is currently underway with donor support. Non-viable state-owned enterprises need to privatized or liquidated. The Government is involved in preparation of a privatization program, which needs to be based on an appropriate legal framework and handled in a transparent manner with due consideration to the social implications of privatization.
- 5.34 The Government is looking to the High Commission for Investment to provide improved coordination across the different Ministries and agencies. The Government also established the Afghanistan Investment Support Agency (AISA) with a mandate to promote foreign investment and facilitate business. Operational since August 2003, AISA helps investors secure necessary permits, licenses, and clearances; provides general information on investment opportunities, regulations, and standards; and provides support in the acquisition/leasing of land. A draft Presidential decree on the transfer of government property gives the High Commission the authority to allocate government land earmarked for industrial use to private investors. The High Commission will need strengthening in order to fulfill the roles assigned to it.
- 5.35 An institutionalized mechanism for obtaining regular feedback from the private sector about the constraints that it faces would be very desirable, conducted through an effective, regular dialogue with private sector associations. The Afghan Chamber of Commerce, which has existed for many years, is essentially a government agency with several regulatory functions. A number of independent private sector collective bodies have emerged and are active, including the Afghan-American Chamber of Commerce (AACC) and the Afghanistan Traders and Industrialists Center (ATIC). There are plans to consolidate these and a number of other private sector associations into the Afghanistan International Chamber of Commerce (AICC). The future role of the Afghanistan Chamber of Commerce will need to be delineated, given that many of its functions as a quasi-government entity no longer exist or should be abolished. The Government is considering streamlining its functions and converting it into a truly private sector chamber.
- 5.36 Greater export orientation is a very important aspect of the Government's private sector development vision. This will require a successful export promotion effort with collaboration between the public and private sectors. It will also require development of an effective quality and standards system. The Export Promotion Department in MoC has an explicit mandate to promote and facilitate exports. However, it suffers from weak capacity, including lack of many basic skills, and has lost contacts in developed countries after the shift in trade flows away from these countries since the mid-1970s. The Government is seriously considering revamping its export promotion efforts and is starting to establish a quality and standards system. The Government's export promotion efforts should focus on activities of a public good nature. This will require adoption of an appropriate policy and regulatory framework and institutional structure, with adequate capacity. While the Government may take the lead in setting up this system, important parts of it, such as laboratories, would be private sector activities.
- 5.37 The Government is planning to set up Industrial Parks to provide access to serviced land and other critical basic services. There are currently plans to set up three small industrial parks in Kandahar, Mazar-e-Sharif and Bagram. Another 19 potential sites have been identified. The Government is developing an institutional framework to oversee the development of industrial parks. Options being considered include an independent agency or a department within AISA.

Private participation in the development and management of industrial parks is envisaged. Industrial parks, with an appropriate policy, legal, and regulatory framework, can be a powerful instrument to encourage entrepreneurs to shift into the formal sector. They are only a partial solution to the land access problem, however. Over the medium term, appropriate actions will need to be taken to clarify and strengthen property rights, especially in land.

EXPANDING INFRASTRUCTURE ON A SUSTAINABLE BASIS

5.38 Infrastructure is a critical input for the private sector, and Afghanistan's basic infrastructure, such as existed prior to the war, was badly damaged by the conflict itself and severely run down due to lack of maintenance. As emphasized in Chapter 3 of the SAF report, indicators of infrastructure availability in Afghanistan are in most respects the worst in the world, well below the corresponding figures for Sub-Saharan Africa (Table 5.2).

. 7	Гable 5.2:	Infrastruct	ure in Afg	hanistan and	l Selected O	ther Count	ries	
	GNP Per/Cap 2000	Total Kms Road Per sq km Area 2000	road	Motor Vehicles Per (1,000 people 2000	Electricity Consumption per capita kwh		Access to Water 2000	Access to Sanitation 2000
Armenia	520	0.531	96	5	957	152		
Azerbaijan	600	0.287	92	49	1750	104		
Bangladesh	370	1.441	9	1	89	4	97	53
Congo Republic	570	0.037	10	18	48	7	51	
Guinea	450	0.124	17	4		8	48	58
India	450	1.010	46	8	379	32	88	31
Indonesia	570	0.180	47	25	345	31	76	66
Nepal	240	0.090	31		47	12	81	27
Pakistan	440	0.320	43	8	321	22	88	61
Sri Lanka	850	1.465	95	34	255	41	83	83
Tajikistan	180	0.194	83		2163	36		
Turkmenistán	750	0.049	81		944	82	58	100
Uzbekistán	360	0.183	87		1650	67	85	100
Zimbabwe	460	0.047	48		894	18	85	68
Afghanistan (2003) 186	0.032	16	14	12.16	1.6	13	12
Source: World Bank	k, World De	evelopment In	dicators 200)2.				

- 5.39 The Government, fully recognizing the centrality of infrastructure for growth, has developed a major investment program most notably in roads, but also in electric power and urban water supply. Just as important as the investments and the mechanics of infrastructure provision will be the institutional and policy framework, which will be essential for appropriate incentives and accountability for performance, and for financial sustainability (see the model of accountability for public services presented in Chapter 8, based on the 2004 World Development Report). Key directions for reform, starting from the highly centralized model of government service delivery that Afghanistan has inherited, include (i) separation of the service provider (i.e. public utility) from the government and its operation on an autonomous, commercial basis with accountability for performance; (ii) business-like relationship between service provider and service recipient, with a service orientation on the part of the former; and (iii) financially sound and sustainable operations, based on cost recovery.
- 5.40 Particular attention should be given to cost recovery from service recipients, which is not necessary only for financial sustainability and demand containment (the reasons usually cited).

Paying for services changes the incentives of both clients (increased stake and vigilance and making better choices) and service providers (better provider behavior, increased and sustained supplies). Thus cost recovery, with appropriate lifeline tariffs or other mechanisms to ensure access for the poor, can be an effective instrument for accountability and sustainability objectives. Given the public good dimension and targeting issues relating to the poor, cost recovery is not possible or desirable in all cases. Figure 5.2 presents guidance on this issue based on the inherent characteristics of a service, its usage by the poor, and ability to target the poor. These guidelines need to be tempered by consideration of the costs and distortions arising from government funding of a service (e.g. through taxation), if cost recovery is not resorted to.

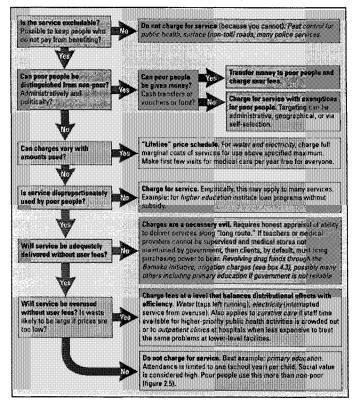


Figure 5.2: When and How to Levy User Fees

Note: Numbers for Boxes and Figures refer to those in the World Development Report 2004. Source: World Bank, World Development Report 2004, Box 4.4, p. 71.

5.41 Institutional and service delivery issues for two key infrastructure sectors – electric power and highways – are discussed below. Detailed investment requirements for these and other infrastructure sectors were presented in the SAF report, Chapter 3.

ELECTRIC POWER

5.42 <u>Sector situation</u>. Very limited quantity (only 6% of the population has access to power from the grid) and poor quality (low voltage, intermittent supply, black-outs) of electric power supplies are severely constraining Afghanistan's economic development. This dire situation reflects lack of investment, insufficient maintenance, and loss/damage of infrastructure due to conflict, looting, etc. In addition to grossly insufficient generation capacity (which is being augmented by imports of power from neighboring countries), the system is plagued by inadequate transmission, poor distribution, and lack of back-up equipment, which results in losses. Most of

the equipment in the power sector is old, dilapidated, and failing. Although the population demonstrates willingness to pay for power supplies when the costs are transparent (e.g. imported power or diesel generation), in Kabul and some other large cities like Kandahar electricity is priced at levels far too low to recover the costs of O&M – overall the average cost recovery rate (ratio of power tariff to cost of supply) is estimated at just over 50%.

- 5.43 Organizational structure. The Ministry of Water and Power is in charge of the power sector in Afghanistan, which it operates through a number of departments and public enterprises the latter function as parts of the ministry however. The state power utility, Da Afghanistan Breshna Moassesa (DABM), is in charge of generation, transmission, and distribution of electricity and has nearly 7,000 employees, most of whom are in some 14 regional electricity departments responsible for running electricity facilities in different parts of the country. DABM has neither an appropriate governance structure nor financial resources to improve electricity services. Until recently its staff were paid from the ministry's budget, and funds for maintenance, fuel, spare parts, etc. are lacking.
- Government strategy. The Government's key objective is to expand coverage of electric power supply while improving quality, through rehabilitation of existing facilities and expansion (including in the short run power imports where appropriate). The goal is to increase coverage of the electricity grid in urban areas to 90% by 2015, which translates into an overall national electricity access ratio of 33%, compared with an estimated 6% at present. The capacity of the Ministry of Water and Power will be enhanced, and a program management approach will be taken with establishment of a Project Implementation Support Unit within the ministry. DABM is to be corporatized as a first step toward transforming it into an autonomous, commercially-oriented business entity with special focus on power distribution. Emphasis will be given to improving billing and collections, and a process of tariff enhancement has begun in Kabul.
- 5.45 <u>Improving service delivery</u>. While major investments will be required to achieve power sector objectives, institutional and policy changes that improve incentives and enhance accountability of service providers also will be essential.
- i. An early focus on improving billing and collection is necessary.
- ii. A relatively ambitious power tariff reform could be embarked upon as the quality of power supply is improved and the network is expanded. While this is essential for covering O&M costs and thereby ensuring the financial sustainability of the system, it will also yield dividends in terms of the power utility's incentives to provide good service and consumers' incentives to restrain their own power usage and demand good service.
- iii. As power tariffs are rationalized, consumer protection mechanisms and feedback channels need to be developed to help ensure that there are adequate levels of service.
- iv. Corporatization of DABM is an essential first step, but it will need to be accompanied by appointing a new Board of Directors and commercially-oriented managers, building capacity, instilling a more business-like corporate culture, and better commercial cash management and pricing practices, among others.

HIGHWAY NETWORK

5.46 Sector situation. Afghanistan's pre-war paved highway network, although of limited length (some 2,000 km) was excellent in terms of quality in relation to the relatively low traffic levels, reflecting large investments in main roads funded by aid from the USSR and USA. Protracted conflict and lack of maintenance left this network largely dilapidated – road trips that took hours 30 years ago took days by the end of the war. Secondary, tertiary, and farm-to-market roads were neglected in the pre-war period with for the most part no improvements subsequently.

Rehabilitating the road network has been a top priority for the Government during the past 2 ½ years, and despite delays work is well underway, with concomitant improvements in travel times already beginning to materialize. Widespread efforts also have been made to repair and improve smaller roads, primarily through public works employment programs (most notably NEEP). Nevertheless there is still a long way to go in rehabilitating the highway system and completing its segments including the remaining "ring" connection in Northwest Afghanistan.

- Organizational structure. The Ministry of Public Works is responsible for the national highway system, with a centralized administrative structure. Although the ministry traditionally was supposed to handle construction and maintenance, capacity and equipment for the former are lacking, and maintenance has suffered greatly from grossly inadequate financial resources. Technical and managerial capacity are very weak, making it difficult to oversee and coordinate the major donor-funded road investment program underway, and to prepare and evaluate bankable major road projects for future investments.
- 5.48 <u>Key sector issues</u>. In addition to the deteriorated road network and centralized organizational structure described above, the highway sector faces a number of serious problems:
- i. Security is an important constraint adversely affecting the pace and cost of road construction and rehabilitation.
- ii. The financing of recurrent costs of the road sector is far from adequate, and funding mechanisms for cost recovery are undeveloped. Toll collection is irregular, unsupervised, and un-audited, and much of the revenue does not go to the Government.
- iii. There is little effective regulation of road use, and freight loads exceeding appropriate weight limits damage roads and shorten their usable life.
- iv. Road maintenance appears to be to a large extent reactive to significant deterioration, with insufficient attention to routine maintenance which is more cost-effective.
- v. The Afghan private sector is growing but still lacks capacity to handle sizable road construction projects, although it handles smaller roads and often is subcontractor in major road projects. Thus capacity building in the private sector is extremely important.
- Government strategy. The Government has developed a large investment program for major highways, including rehabilitation of the existing network, completion of the network, and, over time, construction of new roads. The Government plans to establish a Program Management Unit in the Ministry of Public Works to support implementation of this program. The role of the ministry will shift away from direct responsibility for constructing and maintaining roads to setting policies, network planning, setting and enforcing standards and regulations, and overseeing the major highways (for which construction and rehabilitation works would be contracted out). Over the longer term, the Government envisions that: (i) major roads will be overseen by an autonomous road agency; (ii) the preservation and further development of the highway network will be financed by road user charges, through some form of "road fund"; (iii) road construction and maintenance will be undertaken primarily by private contractors contracted on a competitive basis; and (v) donor assistance would be directed mainly at rural roads.
- 5.50 Improving service delivery. Key priorities from the accountability standpoint include:
- i. Phasing out the ministry's direct involvement in road construction and maintenance will focus its role on sector policies and oversight, competitive contracting to the private sector, sector planning, etc. This change will avoid conflict of interest between these roles and the ministry's existing (not well-fulfilled) role in construction and maintenance.

- ii. Developing appropriate financing mechanisms whereby road users directly (via registration fees, tolls, etc.) and indirectly (through a fuel charge or similar levy) pay for their usage of roads will be critical for the sustainability of road investments. Good governance arrangements will be crucial for the success of a road fund.
- iii. In addition, participation by user groups (truckers' associations, vehicle owners, etc.) in oversight and monitoring of road management can enhance accountability for services.

CONCLUSIONS

- 5.51 The Government views private sector-led development as the key to Afghanistan's longer-term economic development and poverty reduction. Concerted efforts will be needed to create a suitable enabling environment for the private sector and to push forward with public sector reforms redefining the State as the regulator of the private sector not its competitor. The goal is a dynamic and well-regulated economy with a substantial formal component.
- 5.52 It is clear that trade, both within the region and more globally, will need to be a driving force in Afghanistan's economy over the medium to longer term (see Chapter 3). Afghanistan has joined the World Customs Organization. Development of the financial sector will be critical; on September 15, 2003 the Government approved new laws for central banking and the regulation of all other banks. The Government is further developing the legal framework, with new laws on investment, trade in goods and services, and economic governance (including bankruptcy, competition, and land use).
- 5.53 The Government, with support from the international community will need to focus on overcoming the many constraints faced by the private sector, among which the challenges of continued insecurity and lack of infrastructure remain key. A focus on institutional capacity building for both public and private sectors; improved public sector management; formulation of a sound enabling regulatory framework for businesses; development of banking and insurance services; introducing standards, metrology testing, and quality certification services; labor market training and skill enhancement; land titling; infrastructure development for trade and investment; trade, transit, and transport facilitation; and private sector capacity building are vital if high growth rates are to be sustained (Table 5.3).

	Table 5.3: P	riority Areas for Support to the Private Sector
	Description	Priority Action
work	Clear role of public and private institutions	 Clearly define the mandate, roles, and responsibilities of key Ministries, bringing them into line with the new economic policy of the Government. Establish an institutional framework to oversee the privatization and liquidation of non-viable state-owned enterprises. Establish a mechanism for regular and effective dialogue between Government and the private sector.
Policy Framework	Legal and Judicial Framework	 Pass the draft Investment Law. Review the legal framework for private sector development in order to identify areas where gaps, inconsistencies (between different laws), and contradictions (between the overall government approach and provisions of specific laws) exist. Develop a company law.
	NGO Registration	 Conduct a thorough review and re-registration of NGOs.
	Trade Governance	 Continue trade policy improvements, and support for trade facilitation, and provide export promotion services. Strengthen the High Commission for Investment.
		 Establish the National Economic Council to provide research and policy support.
	Regulation and Certification	 Continue the simplification of business registration processes and the streamlining of customs clearance procedures. Develop a metrology, standards, testing and quality (MSTQ) system.
Institutional Framework	Access to Factors of Production	 Continue reforms to the public commercial banking system. Develop collateral systems to increase the incentive for banks to provide loans. Conduct an assessment of the prospects of micro-finance institutions to scale up and serve small enterprises.
stitutional	Capacity Building of the Private Sector	 Develop a strategy for the effective provision of capacity building services to the private sector. Work toward market-oriented provision of capacity building services to ensure they reflect the needs of private firms.
ij	Export Promotion	 Strengthen and reform the Export Promotion Department of MoC and ensure it has high-quality staff – perhaps through the PRR process. Adopt an appropriate policy and regulatory framework and institutional structure for export promotion development.
	Taxation	 Continue registration of major companies for tax purposes and provide further support for revenue collection. Enhance the capabilities of the MoF Large Taxpayers Office.
	Security and Risk Mitigation	 Expansion of ISAF into regional cities. Focus on measures which can help mitigate perceived risks arising from both political and non-political sources. Further development of investment guarantee facilities (MIGA etc.) to provide political risk insurance to foreign investors.
Other	Utilities	 Continue the expansion of power and water utilities. Provide investment support for reform of Municipalities to develop their role as a service provider. Develop a clear and consistent policy framework for private sector
:	Land	participation in provision of utilities. Develop a policy, regulatory, and institutional framework for development of Industrial Parks with private sector participation.

6. AGRICULTURAL DEVELOPMENT PRIORITIES AND PROSPECTS

6.01 Contributing an estimated 53% to GDP (excluding drugs) and 67% to the labor force in 2003, agriculture (crops, livestock, forestry, and fishery) is central to the Afghan economy. Agricultural performance strongly influences overall economic growth, evident in the recent recovery after three years of drought. With most of the country's poor living in rural areas, many of whom depend either directly or indirectly on agriculture, improved agricultural performance could have major impacts on poverty reduction through direct effects on producer incomes, indirect effects on consumer welfare through changes in food prices, employment and wage effects, and growth-induced effects throughout the economy. Agriculture and related activities are a major vehicle for women's participation in the economy. Agricultural development is part of the Government's core program of promoting efficient and sustainable use of natural resources, promulgated in the NDF and reiterated in the SAF report. Section A of this chapter provides an overview of agricultural performance, structure, policy framework, and key issues. Reform priorities in four key areas – irrigation, research and extension, marketing, and credit – are then discussed in Section B. The chapter ends with a look agricultural prospects (Section C).

A. OVERVIEW AND POLICY FRAMEWORK

RECENT PERFORMANCE

6.02 Afghan agriculture has suffered badly for nearly 25 years. Main drivers of agricultural growth and rural poverty reduction – technology, roads, irrigation, education – have all suffered

extensive deterioration due to conflict, lack of maintenance, and most recently the severe drought. Trend growth in agricultural output, as measured by an index which includes all crop and livestock products (but

Table 6.1: Agricultural Growth Rates (% per annum)						
	1961-1978	1978-2001				
Agricultural Production Index	2.2	0.2				
Cereals production	1.3	-2.0				
Note: Growth rates are trend rates calculate Source: Estimated using data from FAOST						

not opium poppy), slowed dramatically from 2.2% per year in the pre-conflict period of 1961-78 to 0.2% during 1978-2001. Cereal output actually declined by 2.0% p.a. between 1978 and 2001, after growing at 1.3 % per year during 1961-1978 (Table 6.1). Since 2002 there has been a strong recovery with the return of normal precipitation and improved availability of seeds and fertilizers. Total cereal production (primarily wheat) increased by 82% in 2002 and by a further 50% in 2003, reaching 5.4 million tons – roughly the aggregate level Afghanistan needs to meet its food grain consumption needs. Production of fruits and vegetables and livestock products has also increased in the past two years but will take longer to reach pre-conflict levels given the sharp reduction in livestock herds and destruction of orchards in recent years.

6.03 Cereal production growth is expected to slow down from its accelerated pace of the last two years, since the area under cereals has probably reached its upper limit within the current capacity.² It is extremely important, however, that agriculture continue to grow at an average rate of at least 5% per year over the next decade to enable faster overall economic growth and to make a substantial dent in rural poverty. Developing a facilitating environment for this to be achieved with the right mix of public policies, institutions, and investments is a major challenge.

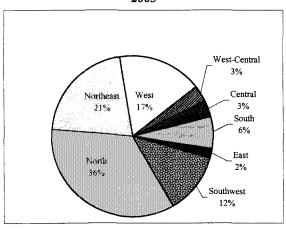
¹ This is not to downplay the contribution of the rural non-farm economy which will also be important in combating rural poverty and improving livelihoods. However, agriculture continues to be a primary occupation in rural areas.

² While area increase was responsible for only 9% of increased cereal production in 2002, it was responsible for 55% of increased production in 2003 – virtually all land left fallow during the drought was brought back into production.

MAIN STRUCTURAL FEATURES

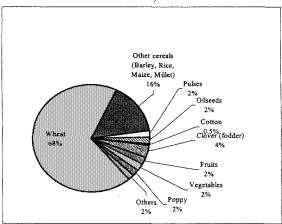
6.04 Although Afghanistan's economy is primarily agricultural, only 12% or 7.9 million hectares of the country's total land area is classified as arable (FAO/WFP, 2003). Geographically, nearly 75% of the arable area is concentrated in three of the eight agricultural planning regions of the country – north, northeast, and west (Figure 6.1). Of the total arable area, not more than half is actually cultivated annually, mainly because of water availability problems.

Figure 6.1: Regional Distribution of Arable Land, 2003



Source: Maletta and Favre (2003).

Figure 6.2: Cropwise Distribution of Area Cultivated, 2002



Source: Estimated using data from Maletta and Favre (2003); SAF (2004), UNODC (2003).

- 6.05 The agriculture sector is composed mainly of cereal crops which account for an estimated 75% of agricultural value added; non-cereal crops (15%); and livestock (10%). These numbers should be treated with caution as they are subject to revision.
- 6.06 <u>Cereals</u>. Wheat is the main cereal crop, covering about 2.4 million hectares or 68% of total cultivated area in 2002 (see Figure 6.2). It is grown by most farmers, largely for subsistence and animal fodder, on irrigated as well as rain-fed land. Most (75-80%) wheat production is from irrigated land, with rain-fed wheat area (and yield) varying with climatic conditions. Nearly 70% of wheat is produced in the three main arable regions (north, northeast, and west) of the country. Other cereals cultivated include rice, maize, and barley.
- Non-Cereals. The important non-cereals are pulses, oilseeds, fruits, vegetables, fodder, and opium poppy. Area under poppy has risen sharply since 2001, reaching an estimated 80,000 ha in 2003, about 2% of cultivated area or 1% of arable area (Chapter 7). Financial returns to cultivating poppy appear to have been marginally higher than for the most lucrative alternatives in the late 1990s (see Box 6.1), but rose dramatically following the Taliban ban in 2000-01. Among other non-cereal crops, fruits and vegetables are important because of their past significance and potential future prospects. The fruits sub-sector (grapes, almonds, apples, apricots, pomegranates, etc.), which in the 1970s was a significant part of the Afghan economy contributing over 40% of export earnings (with a large share of the world market), at present covers only about 2% of cultivated area. The decline in the area of fruit orchards in recent years was mainly due to drought and conflict. Most fruits are now for domestic consumption, with exports limited due to lack of market access arising mainly from weak post-harvest management practices, lack of quality control, and lack of finance. Vegetables, increasingly preferred because

of their short growing cycle in an uncertain environment, also cover about 2% of cultivated area; the main products are melons, watermelons, potatoes, onions, and tomatoes. Fruits and vegetables are major cash crops, with marketed proportions in the range of 50-70% of production. Cotton, significant in the 1970s, has declined to negligible levels with the collapse of the domestic cotton textile industry.

6.08 <u>Livestock</u> is a major source of food and income for Afghan farmers, traditionally being an integral part of most farming systems in the country. Range pasture land covering about 45%

of the total land area has traditionally supported a large livestock population, with animals being the only source of income for some groups like the Kuchi nomads. The livestock population declined in the 1980s but had recovered to pre-war levels by the mid-1990s. However, the drought years of 1999-2001 had a devastating impact. As per a 2003 census

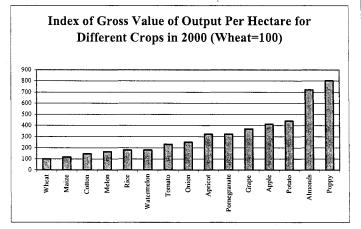
Table 6.2:	Table 6.2: Livestock Population Per Family						
	1995	1998	2003				
Cattle	3.7	2.5	1.2				
Sheep	21.9	14.2	2.9				
Goats	9.4	5.8	2.4				
Donkeys	1.1	0.7	0.5				
Camels	0.4	0.2	0.1				
Poultry	11.6	6.8	4.0				
Source: FAO, 1	National Livestoc	k Census, Interim	Report, 2003.				

the estimated livestock population is about 34 million (including 12 million of poultry), a major decline from the 1990s. The number of cattle and poultry per family had fallen to one-third of the 1995 figure, with numbers of sheep and goats per family suffering an even steeper decline.

Box 6.1: Comparative Returns From Crop Cultivation

Assessing relative profitability of different crops in Afghanistan is hampered by lack of reliable and representative data. Apart from some recent farm-level estimates of costs and returns to wheat cultivation, there is little information available on costs of production for the other main crops. Estimates from 2000 are available on the gross value of output per hectare for different crops (ICARDA, 2003, shown in Chart), but since the costs per hectare are not known, it is difficult to draw any conclusions about relative profitability

Nevertheless, available information suggests that, first, opium poppy has the



highest gross value of output per ha. In 2000 it was estimated at eight times that of wheat, but by 2003 with the steep increase in the farm-gate price of poppy it had risen to 28 times that of wheat. Even after adjusting for higher production costs, the difference in profits per ha is enormous. Second, most important fruits (almonds, apples, grapes, pomegranates) and vegetables (potatoes, onions, tomatoes) also offered better gross revenue per hectare in 2000 compared to wheat, but not poppy. Third, in 2003 the gross value of output per ha from wheat cultivation increased substantially as a result of improved yields, from around US\$ 450-500 per ha to US\$ 700 per ha.

6.09 <u>Input Use</u>. According to a farmer survey covering 30 provinces in 2002/03, use of improved seeds, fertilizers, and tractors in Afghanistan is significant. Nearly 54% of wheat area in 2003 was sown with improved seed released in the last 10 years (through FAO and other sources), while the rest was sown with local seeds or improved seeds introduced more than 10 years ago. There are regional variations, however, with less than 30% wheat area using improved seeds in the southwest and southern regions but over 75% in the east and northeast. Fertilizer use is also substantial, with a national average of about 180 kg/ha for irrigated wheat and regional variations ranging from an average of 345 kg/ha in the central region to 80 kg/ha in the

southwest. Fertilizer is also commonly used for fruits, vegetables, and other crops. Use of tractors is also significant, and in 2002/03 about 46% of land was cultivated using a tractor compared to 39% in 2001/02. This increased use may have been partly prompted by the decrease in number of oxen due to the prolonged drought, although significant income for many farmers from opium (e.g. in Helmand where more than 98% of land was cultivated using tractors) is also a factor contributing to increased use of tractors.

- 6.10 There is a large degree of unanimity on the main constraints facing agriculture in Afghanistan, based on recent studies and farmer surveys. These include:
- i. lack of assured and timely irrigation;
- ii. inadequate knowledge of improved production and post-production technologies;
- iii. access to markets;
- iv. access to credit; and
- v. weak institutional capacity both in the public and private sectors.

POLICY AND INSTITUTIONAL FRAMEWORK

- 6.11 Unlike in many other countries, Afghanistan's agricultural sector does not suffer from major price distortions arising from input subsidies or price support policies. The trade environment is relatively undistorted without high import tariffs, quantitative restrictions, or export subsidies. In sum, the incentive structure is largely market driven, and furthermore, the Government is committed to keeping it this way.
- 6.12 The main challenges to developing Afghan agriculture are institutional. Public and private institutions are ill-equipped in terms of physical infrastructure, regulatory framework, human skills, or concrete knowledge of what a modern and competitive agricultural sector looks like (Box 6.2). Three core ministries are involved in agriculture and natural resource management the Ministry of Agriculture and Animal Husbandry (MAAH), the Ministry of Irrigation, Water Resources, and Environment (MIWRE), and the Ministry of Rural Rehabilitation and Development (MRRD). Water-related issues are entrusted to MIWRE, agricultural research and extension to MAAH, and rural development/employment/poverty programs to MRRD. Within this broad division of labor, areas of overlap/gap are being identified and addressed.
- 6.13 At the farm level, water, technology, and livelihoods are inextricably linked, so effective coordination between the three ministries will be critical in efficiently delivering public investments and support services in rural areas. Apart from the coordination aspect, the structure of the ministries reflects a centralized form of administration inconsistent with current rural development thinking which calls for decentralized decision making and implementation. At present more than one-third of the roughly 13,500 staff employed in the three ministries are located at headquarters in Kabul. Also, the long period of conflict has weakened all government institutions buildings and equipment have been destroyed, existing staff are poorly paid, they lack appropriate technical and managerial skills, and ministries generally lack the capacity to effectively carry out their functions. An interim public administration reform program (the Priority Reform and Restructuring program, or PRR), which includes capacity building, higher pay, and staff retraining, has recently been initiated in some ministries.
- 6.14 Although there is as yet no formal national agricultural policy or strategy, a draft Policy and Strategic Framework (PSF) for the Agriculture and Natural Resources Sector has recently been prepared by MAAH in consultation with MIWRE, MRRD, and major development partners.

It identifies the main issues and problems to be addressed, outlines a broad sectoral vision with strategic objectives, lists major interventions needed, and prescribes following NDF principles for developing detailed sub-sectoral policies and programs to guide future sector development. The PSF represents an encouraging beginning, particularly in its adoption of the NDF division of roles and responsibilities between the public and private sectors. The next step is to prepare a set of detailed sub-sectoral policies and strategies. These should address, inter alia, roles of public and private sectors (including NGOs) in performing particular functions, appropriate regulation to foster development of a modern food and agricultural system, institutional reform and interministerial collaboration, and development of human resources.

Box 6.2: Typical Regulatory Requirements of a Modern Agricultural System

- Legal and business regulation (with low costs of compliance for doing business), transparency, adjudication of contract disputes, contract enforcement, market regulation.
- Food safety regulations and standards (especially in processing facilities), and testing for contamination (including microbial) and chemical residues.
- Natural/environmental and common property resource (waterways, forests, air, fauna) protection, and land and water use management including tenure administration.
- Intellectual property rights (IPR) regulations to provide incentives for innovation, enforcement of IPR laws and patents, balancing security of property rights with technology accessibility for smallholders.
- Verification and certification of seeds and plant propagation materials and registration and regulation of agrochemical use.
- Inspection services and issuance of phytosanitary certificates, and verification and certification of products for satisfying relevant grades and standards.
- Labeling requirements and their enforcement.

Source: World Bank, Agriculture Investment Sourcebook, 2004.

B. PRIORITY AREAS FOR REFORM

6.15 While there is a large degree of consensus on the main problems and constraints in agriculture, what is less clear is a road map to effectively address these constraints within underlying boundaries of fiscal sustainability, environmental sustainability, and political acceptance. The rest of this chapter discusses four priority areas where immediate Government action is necessary to accelerate agricultural growth: rehabilitation and management of water resources; effective generation and dissemination of agricultural technology; facilitation of modern post-harvest handling and marketing systems; and improved access to rural finance. One other constraint that has been identified as very serious is land tenure insecurity (Box 6.3). While recognized as important, this is part of a larger governance agenda, not only related to agriculture. Experiences elsewhere suggest that resolving land tenure issues can be complex and controversial, and for this reason it may be prudent to carry out more research in the area and for the Government to adopt an incremental and learning by doing approach that involves local communities, before scaling up. International experience suggests that building on the best traditional practices can be an effective way to move forward (see De Soto, 2000).

WATER RESOURCES

- 6.16 Water is central to Afghanistan's agriculture. Lack of assured and timely irrigation water supply at the farm level is perhaps the most important constraint to agricultural growth. Irrigation infrastructure, as well as many supporting community-based and government institutions, have seriously deteriorated or broken down due to years of conflict, lack of maintenance, and more recently drought. Addressing irrigation problems is high on the Government's agenda.
- 6.17 <u>Present status of irrigation systems</u>. Traditional surface systems, with intakes from rivers and streams, account for about 80% of the irrigated area. While these systems have generally

survived, their community-based mechanisms for water management and maintenance have been adversely affected by local commanders who frequently have not respected water rights or the authority of the farmer elected and employed *mirabs* (water masters). This has had a significant impact on water distribution, both within some of these systems, and across irrigation systems along the same river. Next in importance are larger modern irrigation systems, accounting for about 10% of irrigated area. Managed in the past by parastatal agencies, these have been gravely affected during the past twenty years as maintenance was neglected due to lack of staff, equipment, and finances. Consequently only the upstream parts of the roughly 325,000 hectares of their command areas now receive proper irrigation. Karezes (a traditional irrigation system using underground tunnels), accounting for roughly 5% of irrigated area, have also suffered due to the war; some were deliberately destroyed, sabotaged, or mined to make rehabilitation difficult. The recent drought, coupled with a gradual disintegration of community responsibility, has led to indiscriminate groundwater pumping by some farmers, leading to declines in groundwater levels in some areas and jeopardizing traditional springs and kareze fed supplies. Springs and wells constitute the remaining types of irrigation systems.

Box 6.3: Land Tenure Issues in Afghanistan

Information about how rural land is distributed and under what conditions is incomplete, but there are important regional differences. Disturbed settlement and tenure insecurity render information unreliable beyond the short-term. High rates of sharecropping by both landowners and landless and the ambivalent status of mortgaged plots make precise definition of owners difficult.

- Years of conflict have seriously disturbed land relations, de-securing farm and pasture rights in some areas, and jeopardizing the ability of administrators or courts to manage or uphold rights fairly.
- Landlessness and indebtedness in the farming sector have been longstanding features of Afghan agriculture.
 Population growth and land shortages, opium poppy production, ethnic tension, insecurity, and more recently the drought remain potent drivers to land grabbing, landlessness, and destitution.
- Pasture land is a principal source of conflict. Competition over this valuable resource engenders conflict among settled and nomadic land users and ethnic and territorial interests. Issues of common property rights also arise.
- A plural legal basis to land rights exists, in the form of customary, religious, and state law, and with a great deal of overlap, some inconsistency, and much uncertainty as to norms in each body of law. Landowners variously use custom, Shariat, or evidence from the land register to demonstrate their rights.
- A clear system for land tenure administration does not exist. Administration (such as the formalization of routine transfer of rights) falls, by default, to judges.
- There is currently no institutional focus for dealing with land tenure. The main discernible land policy of the Government is to restore land to those who owned the land in 1978. However, adoption of this strategy without addressing underlying grievances associated with how land was acquired will not provide a lasting resolution. A second main policy is to pursue registration and entitlement, mainly to encourage investment. This deserves more thought in light of the failure of registration approaches to deliver tenure security.

Source: Wily (2003).

6.18 Water availability and use. Recent estimates indicate that Afghanistan has about 70 billion cubic meters (BCM) of annual water resources, of which 55 BCM is surface water and 15 BCM is groundwater. Annual water use, of which over 95% is for irrigation, is estimated at about 20 BCM, which means that not more than 30% of water resources are being utilized. Actual irrigated area has been considerably lower in recent years than earlier. It is roughly estimated that 1.3 million ha were intensively irrigated in

Table 6.3: Regional Composition of Surface Water Resources and Irrigated Area						
Percent Distribution of						
Region	Surface Water	Irrigated Area				
	Resources	(FAO Satellite maps)				
North	6	21				
North East	25	12				
West	10	15				
South West	11	25				
West Central	6	3				
Central	20	15				
South	4	5				
East	18	5				
Total	100	100				
ource: Sheladia As	sociates (2004).					

2003, with a slightly larger area under "intermittent irrigation". There is also considerable

regional variation in water availability and use, with the north, northeast, west, and southwest regions accounting for about half of estimated surface water resources and three-fourths of irrigated area (Table 6.3).

Government strategy. There is substantial scope for improving the quality (timely delivery) and expanding the quantity (area under assured irrigation) of irrigation, thereby reducing vulnerability to droughts and increasing yields in Afghanistan. Recognizing the centrality of water, the Government plans to invest about US\$ 2.35 billion between 2004 and 2015 in four sub-programs related to water resources and irrigated agriculture (see Table 6.4). On the investment side, it is estimated that a total of 3.54 million ha of irrigation potential could be developed through rehabilitation and development of new infrastructure such as storage. Projects currently funded by external assistance focus on the first three categories and provide funds to rehabilitate infrastructure serving about 0.43 to 0.55 million ha. Another 0.5 million ha, mainly in the third and fourth categories, is planned to be developed by 2015 under the National Long Term Irrigation and Power Program.

Table 6.4: Estimated Irrigation Potential in Afghanistan					
	Hectares ('000)				
Area irrigated before the war to be brought back to permanent irrigation through rehabilitation works	240				
Area under irrigation that require potentially improvement/rehabilitation works to allow more intensive cultivation	1,310				
Area under intermittent irrigation that can be brought to intensive irrigation mainly through development of storage infrastructure	953				
Area never irrigated that could be brought to intensive irrigation through development of new irrigation schemes	1,035				
Total	3,538				

Source: Securing Afghanistan's Future.

- 6.20 On the policy and institutional front, the proposed strategy contains three main elements. First is the adoption of a river basin approach to manage water resources. Two pilot river basin management organizations will be established by end-2004, and three more by 2006. These will be autonomous bodies that will administer all water resources related matters within their boundaries, including water allocation to different sub-sectors (drinking water, irrigation, industry, etc.). Second, as part of the Provisional Restructuring and Reform (PRR) program underway in most ministries, MIWRE is to be restructured, with retraining of all staff by 2008, reduction (about 40% planned by 2006) and redeployment (from Kabul to the provinces) of staff, and privatization/liquidation of Helmand Construction Company, the Deep Wells Drilling Department, and Metal Works by 2006. Third is the adoption of a participatory approach involving water user groups in rehabilitation and O&M of all irrigation schemes in the future.
- 6.21 Recommendations for consideration. Overall, the irrigation strategy appears to be on the right track, although there are significant implementation issues. Given conditions prevailing in Afghanistan, the initial focus on rehabilitation of irrigation infrastructure is appropriate. There is a risk, however, that MIWRE's efforts may become so focused on rehabilitation/development that other critical aspects with potentially large multiplier effects in terms of delivering sustainable growth outcomes may be neglected. Selected recommendations include:
 - i. Attention to operation and maintenance (O&M) and cost recovery. International experience demonstrates that while creating assets can be relatively easy, ensuring timely and adequate O&M is much tougher. Although the MIWRE plan is that water user groups (WUGs) will be involved in O&M of irrigation systems, a number of actions are needed to ensure that this happens. First is appropriate legislation that formalizes the roles and responsibilities of WUGs, MIWRE, and other stakeholders. While the

traditional mirab system worked well without written rules and agreements, there are increasing reports of challenges to it from local commanders and the system breaking down as a result, so providing legal protection to resolve disputes is essential. Second, WUGs need to be involved as early as possible in rehabilitation/development work, ideally from the design stage, which creates ownership and facilitates smooth handover of O&M. Third, cost estimates of annual O&M requirements should be prepared early and discussed with WUGs prior to any significant capital investment. While detailed project-wise estimates of rehabilitation costs are available with MIWRE, there is relatively little information available on likely O&M costs.

- ii. Dissemination of improved agricultural techniques and management practices. Productivity and income effects of irrigation can be fully realized only by adopting improved agricultural technologies. Since agricultural technology is primarily an MAAH responsibility, efforts need to focus on: (i) revitalizing MAAH's capacity for technology generation and transfer; (ii) incentives for effective field-level coordination between MIWRE, MAAH, and other government/NGO staff; and (iii) using WUGs and other forms of farmer groups as a cost-effective instrument of technology transfer.
- iii. Environmental considerations. While MIWRE is currently focusing on surface water irrigation, groundwater resources need to be looked at closely and their indiscriminate exploitation curbed. Groundwater tables need to be regularly monitored, especially in vulnerable areas, and appropriate actions taken if necessary, through pricing and other instruments. While enacting regulations on groundwater extraction is an option, implementing such regulations would be difficult, especially in the prevailing situation of insecurity. International experience suggests that community participation and peer pressure can often be more effective in managing groundwater resources than policing by government staff. Attention also needs to be paid to integrating watershed development with irrigation improvement (little work has been done on integrated watershed development in Afghanistan).

RESEARCH AND EXTENSION

- 6.22 Productivity growth in agriculture is based largely on application of science, technology, and information. Studies consistently show high returns to investments in agricultural research in developing countries, averaging over 40% (Table 6.5). A recent paper on comparative returns to public investments in R&D, irrigation, roads, education, and electricity in China and India showed that public investment in R&D contributed the most to promoting agricultural growth in both countries (Fan, Zhang and Zhang, 2002). While complementary investments in infrastructure are necessary, investment in agricultural research and extension is a key element in enhancing a country's competitive advantage by reducing production costs, improving product quality, and generally increasing efficiency along the commodity chain.
- 6.23 Present status. Prior to the conflict Afghanistan had a substantial agricultural research system which, at its peak, carried out its functions through 24 research stations and over 1,000 staff, of whom 25% were technical research staff. This system is now largely dysfunctional as a result of widespread infrastructure destruction and loss of skilled staff. The agricultural extension system, which used to operate through about 400 extension units spread across the nation, is in a similar state of disrepair. Although there are still large numbers of staff on the MAAH payroll (about 10,000), most have little exposure to modern agricultural management practices. Capacity building efforts need to focus on updating technical skills but also on developing new skills related to management, monitoring and evaluation, participatory approaches, and marketing.

- 6.24 Government strategy. Part of the problem with revitalizing the agricultural research and extension system is that there appears to be little consensus on the way forward. Opting for an army of centrally controlled staff who also double as input supply agents is neither a desirable nor a sustainable option. Increasingly global trends are toward public-private partnerships and decentralized systems that can identify and respond nimbly to changing farmer demands.
- The Government's strategy for revamping agricultural research and extension is less developed than in the case of irrigation. The initial step in strategy development is a review planned for 2004 of the policies and institutional structure needed to establish and operate an efficient agricultural research and technology transfer system that will respond to farmers' identified priorities and to future farming needs. This exercise could be the basis for a national research strategy and a national extension strategy, which is a recommended second step. In this context it should be noted that policy planning and analysis in MAAH needs to be strengthened.
- Recommendations for consideration. Establishing an effective and sustainable research 6.26 and extension system is a high priority. Key directions on the research side include:
- Focus on adaptive research, not basic research. There are many new technologies available internationally from which Afghan agriculture could benefit - including not just new varieties but also improved practices in nutrient management, pest management, water management, conservation farming, and integrated crop-livestock production. Efforts should be made to form partnerships with regional research institutions/systems to access these technologies, validate them in local conditions with the help of the domestic

system, research adapt as necessary, and then spread them to farmers through the extension

ii. Strengthen demand for research products. Past investments in research have mostly focused on supply of research products rather than farmer demand. Research systems need to be responsive and accountable to client demands. This can be fostered by encouraging farmer participation in priority setting, execution, and evaluation of research programs through rapid

Table 6.5: Estimated Rates of Return to Investment in Agricultural Research

Region	Number of Estimates	Median Rate of Return (%)	
Africa	188	34	
Asia	222	50	
Latin America	262	43	
Middle East/North	11	36	
Africa			
All Developing	683	43	
Countries			
All Developed Countries	990	46	
All	1772	44	
Source: Alston et al, 1998	cited in World	Bank, Agricultur	

Investment Sourcebook, 2004

appraisals and participatory on-farm research, farmer representation on research governing bodies and advisory panels, decentralizing/deconcentrating research, and linking research to demand-driven extension.

- iii. Align research priorities to needs. While research priorities will emerge from development strategies and client demand, likely priority areas include: (i) post-harvest research, product quality, and food safety - horticultural exports, for instance, have good potential but will require substantial adaptive research to meet international quality standards; (ii) environmental conservation; and (iii) social science and policy research.
- 6.27 On the extension side the following considerations are important:
- Define public and private sector roles. Since there is frequently a mix of public and private elements in an extension system, it is important to delineate the roles of the public and private sectors in provision of specific services. For instance, generic farm advisory

- services, market price information through mass media, advice on environmental conservation practices, and control of major contagious diseases are legitimate public sector responsibilities. Establishing and enforcing quality parameters for agricultural inputs also is a public sector responsibility, that needs to be handled through appropriate regulation. However, supply of inputs such as seeds or fertilizers or farm equipment, apart from demonstrations, should be left to the private sector.
- ii. Contract out extension services where possible. There is growing recognition internationally that even in situations where public financing of extension is justified, private service delivery is often the more efficient way to serve clients (Box 6.4). Good-practice examples of contracting out extension include Chile (introduced in 1978), Bangladesh, and India. Contracting out extension programs works best when community or producer organizations are closely involved in selecting extension agents, evaluating services, determining program content, and deciding how services are allocated.
- Adopt participatory approaches. Extension strategy needs to emphasize development of iii. capacity for farmers to express their demand for services and increase their influence over programs, strengthening accountability for service delivery (see Chapter 8 for a conceptual framework in this regard). International experience confirms that working with client groups makes extension services more accessible to small farmers by exploiting economies of scale in service delivery and by providing a mechanism for producers to express their demand for services. Two concrete lessons emerging from these approaches are: (i) working with existing groups is often more successful than starting new ones - in Afghanistan the elected village Community Development Councils (CDCs) being established under the National Solidarity Program (NSP) could provide an appropriate entry point, eventually paving the way for specific farmer interest groups to emerge and farmer-to-farmer extension to take root; and (ii) promoting farmer groups requires specialized skills which are often lacking in traditionally trained public extension workers - calling for appropriate training, but also extensive use of private community facilitators (including NGOs) to fill the gap.
- Decentralize/de-concentrate agricultural extension services. User participation and iv. response to local needs can be facilitated by decentralizing governance, administration, and management of extension programs. Extension systems in industrialized countries have long been decentralized, with responsibility devolved to local governments, often in conjunction with local producer organizations. This approach is now spreading to many developing countries. But decentralization raises complex political and administrative issues, and would be premature in Afghanistan given the governance environment in many parts of the country. Nevertheless, in preparing for the future, there are a few salient lessons. First, decentralizing extension will work best when it is part of an overall public sector reform program transferring responsibilities from national to local governments. Second, de-concentration is nearly always the first and necessary step, which puts staff from centralized administrations in closer contact with local people and problems, although it does not change the central line of authority and control. There should be adequate central support, especially for capacity development, monitoring and evaluation, establishing quality control systems, training, subject matter specialists, and production of extension materials.
- v. Reach out to women. Women play an extremely important role in all dimensions of agricultural production (see Box 6.5), yet they have not figured prominently enough in agricultural policies and past extension initiatives. As part of a demand-driven and community-based approach, women should be explicitly targeted which will reap major benefits in terms of agricultural production and incomes.
- vi. Expand the scope of extension services beyond production. While re-establishing an effective extension system, care should be taken that it is not restricted to production as

has traditionally been the case. Advice to farmers would be particularly important, especially for horticultural crops. This could include guidance on market acceptability, post-harvest handling techniques, marketing methods, and calculation of marketing costs.

vii. Develop sustainable financing mechanisms. The planned MAAH review of the agricultural research and technology transfer system should look closely at staff and skill requirements and at levels of salary and non-salary expenditures that can be supported over the long term, and take appropriate decisions on staff levels.

Box 6.4: Outsourcing Extension Services

Advantages:

- Reduces permanent staff requirements and allows deployment of resources to high-priority areas.
- Allows for accessing providers with special skills to provide specific services.
- Promotes partnerships and working relationships with other providers.
- Enhances flexibility in responding to special needs of diverse clientele.
- Tests innovative and higher risk "new" systems.
- Increases provider accountability and forces more attention to financial management.

Disadvantages:

- Institutional memory may be lost; some private providers may not pass on new skills and lessons learned.
- Increases the need for skills of contract negotiation, supervision, and monitoring performance.
- High initial costs (if not offset by staff reductions).

Source: Rivera, Zijp, and Alex (2000).

AGRICULTURAL MARKETING

- 6.28 Well-functioning agricultural markets improve competitiveness and increase incomes to farmers, laborers, and entrepreneurs. In Afghanistan, prospects for a sustained horticultural revival, in particular, depend to a large extent on improving market efficiency and an environment that encourages greater private sector investment.
- 6.29 Present status. Agricultural markets and support services are not well developed in the Afghanistan. The most serious constraint has been the absence of a well-maintained road network, although fears about security, poor market facilities, and telecommunications also are important issues. Wholesale market infrastructure, even in major urban centers, is sub-standard, lacking in many cases basic services such as water, electricity, and sewage. There is no organized management of these markets, most of which are on land nominally owned by municipalities, as a result of which trading is done in unhygienic conditions and no money is spent on maintenance. Facilities for sorting, cooling, packaging, and storage are poor or non-existent (and cold storages will require reliable supplies of electricity. Support services like market information systems do not exist. Food safety regulations, grades and standards, quality control, and testing and certification services are lacking or weak.
- 6.30 Government strategy. While investments in roads and other market-related infrastructure will help address the "hardware" side of market development, capacity in MAAH and the Ministry of Commerce to support the equally if not more important "software" side is lacking. Not enough attention is being paid to strengthening this aspect, despite a general consensus that addressing marketing constraints is essential for accelerated and sustainable agricultural growth. This could have adverse consequences for development of an export-led horticulture sector.
- 6.31 <u>Recommendations for consideration</u>. Strategically, and to keep the task manageable, it would be appropriate to focus in the short term on improving market prospects for horticultural products. Afghanistan has a long tradition in horticulture, so most Afghan farmers and traders are already familiar with many horticulture crops and are likely to be receptive to measures that improve product quality and marketability. Second, some of the high-value horticultural

commodities, if properly marketed, could generate large farm-level profits and employment. These could include spices (small amounts of saffron and cumin are already being exported), medicinal herbs, flowers, fragrances (like rose oil), and the more traditional dried fruits and nuts. Third, fuelled by rising consumer incomes, international demand for income-elastic horticultural products is growing rapidly, notably in Russia, Eastern Europe, India, and East Asia.

Box 6.5: Agriculture and the Gender Division of Labor

Recent research highlights the extent to which land tenure arrangements, ownership, and the social dimensions of production in Afghanistan need to inform the agricultural development strategy (see Wily, 2003, Maletta, 2003). As the recent NRVA results highlight (see Chapter 9), female-headed households are among the poorest members of society. Security of tenure and security of other social and economic assets for women are most often less than those for other groups. It is therefore vital to understand the extent to which gender aspects impact on ownership, cultivation patterns, division of labor, post-harvest processing, livestock raising, and dairy production. Future extension work should acknowledge women's input at various stages of cultivation (with regional variations), and their significant responsibilities in post-harvest processing of crops. Moreover, livestock extension must focus on women as far as veterinary services are concerned.

While there are no exhaustive surveys of the division of labor within rural households nor of women's contribution to the agricultural economy, evidence from a number of scattered local surveys highlights that women's and girls' contribution is very significant but remains largely unrecorded and un-monetized. A significant portion of households

in all surveys are female-headed. Women and girls undertake a wide range of farm-based activities ranging from seed bed preparation, weeding. horticulture, and fruit cultivation to a wide range of post-harvest crop processing activities such as cleaning and drying vegetables, fruits, and nuts for domestic use and for marketing. The chart at right, showing three villages with different conditions, demonstrates the centrality of women's involvement in all stages of the production of crops and livestock. Better applied research, a more focused policy that acknowledges women's central contribution to agriculture, and associated

	Village A (r Pashtun)	nainly	Village B (Pashtun)		Village C (Pashaie)		
Women's Production Activities	Household activities - cheese, embroidery, sewing		Household activities, farming, farm labor, migration (piecework/farm labor)		Household activities, woo collection, farming, farm labor		
	Women	Men	Women	Men	Women	Men	
Crop planting	x	x	X	XX	x	x	
Crop Main-tenance (main-ly weeding)	х	x	Xx	xx	x	xx	
Irrigation		xx	X	x		XX	
Crop Harvest	x	xx	Xx	xx	xx	XX	
Crop Process	x	х	X				
Wild Plant Collection	x	x	X	x	xxx	x	
Fodder Management	xxx	x	Xx	х	xxx		
Livestock Management	xxx	x					
Shepherd		x			x	x	
Farm Labor		x	X	x		x	
Non-Farm Labor		x		x		x	
Transport					x	x	
Other	XXX		Xx	x		XX	

investment instruments geared toward women are therefore needed.

- 6.32 International markets for horticultural products are very competitive and demanding in terms of quality. The challenge for Afghanistan is to stimulate private sector-led initiatives, backed by public investment in critical infrastructure and an appropriate regulatory environment (e.g. for sanitary and phyto-sanitary measures). Actions to stimulate private investment economy-wide are discussed in Chapter 5. Establishing an appropriate regulatory environment and support services for modernizing horticultural markets would include:
- i. Public investments in roads, including those linking farms to markets, and availability of other basic infrastructure like electric power to run cold storages and other marketing facilities.
- ii. Establishing minimum standards for different wholesale agricultural markets to provide basic amenities and marketing facilities, and developing a system for management and operation of these markets by elected representatives of the main market players (farmers, traders, processors, etc.) that is financially sustainable through collection of marketing fees, with Government oversight limited to ensuring fair trading practices.
- iii. Developing and enforcing a grades and standards system that reflects market requirements. Private stakeholders need to take a lead role in the development of these

- standards, with Government facilitation and enforcement of an agreed system. Information on sanitary and phyto-sanitary standards in different countries is needed.
- iv. Supporting strategic market research to assist the Government in deciding which crops should be supported in terms of research, extension and other facilities.
- v. Emphasizing marketing issues in agricultural extension to: (i) help farmers and others better understand markets and become more commercially numerate; and (ii) link farmers to agribusiness. Adoption of a farmer group approach to agricultural extension will also facilitate group marketing, which can significantly enhance the negotiating power of farmers and the price they receive for their produce.
- vi. Piloting a publicly funded market information system to test its usefulness and cost effectiveness; if successful the model can be scaled up with private funding/partnership.

RURAL CREDIT

- 6.33 A functional rural financial system is necessary to enable farmers to better manage their activities, improve technologies, and increase productivity. Based on the lessons of international experience with directed lending to agriculture through publicly-owned institutions, and in line with current development thinking, the Government has decided to dissolve the state-owned Agricultural Development Bank. Currently, traditional sources (moneylenders, traders, family, friends, etc.) are the main source of agricultural credit, together with various NGO-led microfinance initiatives. The Micro-Finance Support Facility of Afghanistan (MISFA) is seen as the primary apex facility for micro-finance, with a target of reaching 80,000 people in its 18-month pilot phase. The program has started well and by March 2004 had an estimated 25,000 clients. At this early stage the main issue is related to cost-effectiveness administrative costs in the first year of operation have been high, reportedly as much as 1:1 for each dollar lent as substantial expenditures went into establishing new facilities. The lower population density in Afghanistan's rural area as compared with the cities and with many other countries also affects costs. Administrative costs have to be controlled for financial sustainability of the program.
- 6.34 Establishing a viable rural financial system in Afghanistan should be seen as a medium-term objective rather than a short-term goal. Creative solutions for filling the gap between microfinance at the low end and nascent larger-scale commercial lending need to be explored, in order to respond effectively to farmers' credit requirements. This will be especially important in the case of marketed horticultural products and exports. Rural credit also needs to be seen as part of a wider financial systems approach within which financing for agriculture is viewed as part of the broader rural finance market. Key priorities put forward in a recent World Bank report on this subject include the following:
- i. In the short term, establish an effective system of NGO and micro-finance registration and monitoring, and facilitate entry and expand outreach.
- ii. Adopt new NGO legislation that encompasses micro-finance activities and other savings and credit associations; encourage larger, well managed institutions to expand their range of products, including deposit taking among members.
- iii. Eventually consider transformation of some of the larger micro finance entities into banks or non-bank financial institutions.

C. PROSPECTS FOR AFGHAN AGRICULTURE

6.35 Future agricultural prospects in Afghanistan depend to a large extent on how speedily and effectively public and private institutions can respond to challenges and provide an appropriate environment that can stimulate market-driven agricultural growth. The last two years have seen a strong recovery from the drought of 1999-2001. Sustaining and further building on this recovery

in the medium term will depend on weather and security conditions but also on investments and institutional strengthening in the key areas discussed above.

- 6.36 Expanding the scope and effectiveness of irrigation is the best option to raise yields and reduce the vulnerability of the agricultural economy to drought. However, benefits from irrigation investments could be modest if agricultural technology and market-related services are not strengthened concurrently. These are critical gaps in the current strategy.
- 6.37 On purely economic grounds, opium poppy is the most profitable crop and is likely to remain so (see Box 6.1). Poppy cultivation in Afghanistan in many respects represents a model of contract farming inputs, extension advice, and credit are provided to farmers under a firm buyback arrangement at an attractive price. Finding alternative crops to match these arrangements will be difficult if not impossible. Thus a combination of agricultural and rural development with effective law enforcement will be necessary (Chapter 7).
- 6.38 Wheat will continue to be the most widely grown crop in Afghanistan for some time, partly for subsistence reasons and partly because diversification will take time to materialize to a substantial degree. Prior to 2003 wheat yields in Afghanistan were much lower than in neighboring countries. In 2003 irrigated wheat yields in Afghanistan increased significantly to an average of 2.8 tons/ha, close to levels in neighboring countries, based on good precipitation and improved availability of seeds. Rainfed wheat yields rose to an average 1.1 tons/ha, also comparable to yields in neighboring countries. However, there is no structural reason for wheat yields (and incomes) to be trapped at these levels. In the medium term, national average irrigated wheat yields of 3.0 to 3.5 tons/ha and rainfed yields of around 1.5 tons/ha would be feasible with improved on-farm management and appropriate inputs. Already in 2003, average irrigated yields of more than 3.5 tons/hectare were recorded in four wheat producing provinces.
- 6.39 Among horticultural crops raisins, apricots, pistachios, almonds, melons, and pomegranates appear to have relatively greater economic potential. Less is known about some of the spices, medicinal herbs, fragrances, and flowers, although some of them (e.g. saffron, roses) may have very good potential. Key challenges relate to improving product quality and access to export markets. In addition to investments in roads and other infrastructure, steps to modernize research, extension, and marketing will be critical in addressing issues related to varietal improvement, improved post-harvest practices, and export market access.
- 6.40 In the livestock sector, restoring the size of animal populations, severely affected by the drought, is the priority. This requires investments and institutional strengthening in animal health services and in meeting animal nutrition demands. Even so, recovery in the livestock sector is likely to be gradual.³ In the longer run, breed improvement is likely to become a focal area for which national level data on different breeds, currently unavailable, will be a prerequisite.
- 6.41 Given its nature and scale and the many challenges faced, the process of rebuilding the agricultural sector in Afghanistan will take time. Success will also require coordination between Government ministries, a large and varied donor community, the private sector, and the farming community. With the right leadership, commitment, and sustained prioritization of agriculture, there is no reason why the challenges cannot be successfully met.

³ According to one estimate, based on a return to normal weather patterns and technical assumptions about fertility/mortality levels, it could take five years for small ruminants to return to pre-drought levels and up to 10 years for cattle numbers to recover.

7. Understanding And Responding To The Drug Economy¹

7.01 Heroin, made from opium, is an extremely dangerous drug, with some 15 million addicts worldwide and strong links to HIV/AIDS and crime. Global output of opium shot up from 1,000 tons in 1979 to some 4,500 tons in 2002 (equivalent to about 450 tons of heroin). Afghanistan currently produces three-quarters of the world's illicit opium. The impact of the drug industry on Afghanistan's economy, polity, and society is profound, including some short-run economic benefits for the rural population and macro-economy but major adverse effects on security, political normalization, and state-building. Hence responding effectively to the drug economy will be essential. This chapter first describes and analyzes Afghanistan's opium economy and its key economic and other implications. Lessons from international and Afghan experience with efforts to curb the drug industry are discussed, and the Government's National Drug Control Strategy is then summarized. The main options and instruments for strategy implementation are outlined and their respective advantages and drawbacks assessed. Given the magnitude, complexity, and profound implications of the drug industry in Afghanistan, the emphasis is not on hard-and-fast solutions but rather on gaining a better understanding of the issues and trade-offs.

A. THE OPIUM ECONOMY IN AFGHANISTAN

GROWTH AND SPREAD OF PRODUCTION

7.02 In conditions of lawlessness and impoverishment, and starting from a tiny base in the late 1970s, opium has become Afghanistan's leading economic activity, having spread to 28 of Afghanistan's 32 provinces. Opium production (measured at farm-gate prices) is estimated to have generated around one-sixth of total national income in 2003, and the subsequent trade and processing of opium into opiates (heroin and morphine) generated a somewhat greater amount of income within Afghanistan. The proportion of opium refined in-country is continuing to rise, and reportedly most recent drug seizures at Afghanistan's borders have been of opiates. As can be seen from Figure 7.1, growth of opium cultivation and production was substantial in the 1990s and was interrupted for only a single year by the effective ban imposed by the Taliban.

7.03 Although the proportion of Afghanistan's land and labor resources used for opium production is small – only about 3% of irrigated land area (Table 7.1), as many as 1.5-2 million people may be involved in opium production, earning higher incomes than in other activities. In 2003 the average gross income per hectare from opium cultivation exceeded that of wheat, the main alternative crop, by as much as 27 times. In some parts of the country where poppy cultivation is concentrated, wage rates of as much as US\$11-12 per day for opium harvesting work have been reported, five times the market wage rate for rural unskilled labor.

7.04 The rapid growth of the opium economy in the past two decades demonstrates that it is very attractive to farmers – a durable commodity commanding a high price, having a guaranteed market, with credit and other inputs available from traffickers, easy to transport, and non-perishable. The phenomenal rise of the opium economy can be in addition attributed to:

- i. <u>Exit of other suppliers</u>. Three opium producers (Iran, Pakistan, Turkey) stopped opium cultivation, opening up a supply gap in the world market that Afghanistan could fill.
- ii. <u>Collapse of governance and law enforcement</u>. During the conflict Afghan governments effectively lost control of the countryside, and there was no credible law enforcement.

¹This chapter, which consolidates recent analysis by the World Bank, draws on the excellent work of UNODC (in particular UNODC, 2003), and on micro-level fieldwork by the UK and others. However, it should be emphasized that quantitative data on the drug economy are by their nature rough estimates and hence should be used with caution.

- iii. <u>Drugs and arms</u>. Drugs provided a ready source of cash to pay for arms, and an opium for arms trade arose which various actors involved in successive conflicts encouraged.
- iv. <u>Rural pauperization</u>. The conflict led to extreme rural impoverishment more than half of Afghanistan's villages were bombed, livestock numbers dwindled, irrigation networks were destroyed or run down, and over a third of land went out of production. A modest agricultural recovery in the mid-1990s was wiped out by the severe drought of 1999-2001. Under these dire circumstances, and despite religious and cultural aversion, opium production came to be widely accepted as a coping mechanism and livelihood strategy.
- v. <u>Comparative advantage</u>. Based on its natural conditions, weak security environment, and experience with large-scale production, Afghanistan now has a strong comparative advantage in opium production.
- vi. <u>Market development</u>. Market organization is excellent, well adapted to the characteristics of the product and to the nature and intensity of risks. Markets extend from the farm gate to the frontier and beyond, and there is working capital financing available at all stages, as well as credit and other inputs for producers.

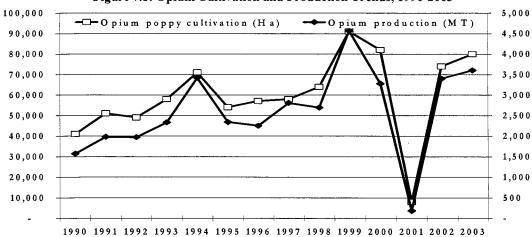


Figure 7.1: Opium Cultivation and Production Trends, 1990-2003

Note: Data for the earlier years up to 1994 are considered less reliable than data for more recent years.

Source: "Food Aid, wheat prices and poppy cultivation in Afghanistan" (MRRD/WFP), 2003. Data source: UNODC.

Table 7.1: Estimated Opium Cultivation, Production, and Incomes 1995-2003							
	1995	2000	001	2002	2003		
Production (tons)	2,335	3,276	185	3,400	3,600		
World Market share (%)	~52	70	11	74	n/a		
Number of provinces producing opium	N/a	23	11	24	28		
Area under poppy prod (Ha)	54,000	82,000	8,000	74,000	80,000		
Area under poppy/ Area under cereals (%)	2.0	3.2	N/a	3.2	n/a		
Gross income per ha (US\$)	1,000	1,100	7,400	16,200	12,700		
Value of opiate exports (million US\$)	n/a	850	N/a	2,500	2,300		
Gross farm income from opium (million US\$)	50	90	60	1,200	1,000		
Gross downstream domestic income (million USS)	N/a	760	N/a	1,300	1,300		

Source: Drawn from Securing Afghanistan's Future, Table 1.2; data source: UNODC.

7.05 Given the small share of Afghanistan's land and labor resources now devoted to opium, modest requirements for other inputs, and the level of know-how and market organization, there is ample potential for further increases in production. Price declines (resulting from market saturation), wage increases for skilled labor used in opium harvesting, disease resulting from overextension of production, and changing expectations with respect to law enforcement could moderate further growth of the opium economy. However, the most recent UNODC survey indicated that farmers plan to further increase the area under poppy cultivation for the 2004 crop.

PRICES AND INCOMES

Farm-gate prices of opium were low in the 1990s, but a nearly 10-fold rise occurred when the Taliban banned opium production in 2000 (Figure 7.2). High prices of US\$300/kg or above were maintained in 2002-03 despite the recovery of opium output, but prices declined in late 2003 and have fallen more sharply in 2004, to an average of around US\$90/kg by late summer. It is clear that margins between farm-gate prices and border prices of opiates are very large.

> 400 Farm gate price 350 300 Price (US\$ per kg) 250 200 150 100 50 2003 1994 1995 1996 1997 1998 1999 2000 2001

Figure 7.2: Opium Farm-gate Prices 1994-2003

Source: "Food Aid, Wheat Prices and Poppy Cultivation in Afghanistan" (MRRD/WFP), draft November 2003; data source: UNODC.

7.07 The lion's share of opium income in the 1990s went to traffickers rather than farmers, and several other crops were financially competitive with opium. This pattern changed dramatically after the Taliban ban, and close to half of annual gross income from the opium economy appears to have gone to the farm level in recent years, although this share will decline as farm-gate prices fall. The share of opium output that is refined within Afghanistan has been rising, leading to higher domestic value added accruing to traders and processors. The following groups benefit from the opium economy:

- i. Better-off farmers (characterized by significant landholdings and capital resources), cultivating poppy on their own land (typically as part of a diversified cropping patter including other food crops and cash crops) and in many cases letting out part of their land to sharecroppers and getting part of the poppy crop in return. These farmers have been major beneficiaries of the opium boom and many of them have become rich.
- ii. Poor farmers (probably most of the quarter of a million farm households estimated to be involved in poppy cultivation), typically with little or no land and often burdened with debt, cultivating opium poppy on tiny amounts of their own land or as sharecroppers (with opium cultivation normally required by the landlord). For these farmers, the

- benefits of high opium prices in recent years may have been to a large extent dissipated by servicing high-interest debts and by unfavorable sharecropping arrangements.
- iii. Rural wage laborers, as many as half a million, the bulk of them poor, who harvest the poppy crop which is a highly labor-intensive activity. Large numbers of itinerant laborers move seasonally following the poppy harvest in different areas. Wage laborers have benefited from the opium boom, although many of them also may be mired in debt.
- iv. <u>Small opium traders</u>, very roughly estimated at around 15,000, who buy and sell raw opium at the farm gate and at "opium bazaars", and typically handle small volumes (as little as 100 kg per year or less) and in many cases are often involved in the trade on a part-time basis.
- v. <u>Wholesalers and refiners</u>, much smaller in number, who trade in large quantities, organize processing, move product across the border, etc.
- vi. <u>Local warlords and commanders</u>, who receive "protection payments" and in turn employ substantial numbers of militia fighters, and may "sponsor" processing facilities.
- vii. <u>Government officials</u>, at various levels, who receive bribes from the drug industry in return for favors in law enforcement or other aspects.

7.08 The gender dimension of the opium boom also is noteworthy. Women play a very important role in poppy cultivation in northern and eastern Afghanistan, being involved in planting and weeding; thinning; lancing the capsules; collecting the opium; clearing the fields; breaking the capsules and removing the seeds; cleaning the seeds; and processing by-products like oil and soap. In the southern, generally more conservative region, women do not participate directly in opium poppy cultivation but rather indirectly by preparing meals for hired laborers. Although women's labor in poppy cultivation traditionally has been unpaid, local labor shortages in some areas have led to women in Badakhshan and Takhar provinces, often for the first time, being paid wages. This is in addition to women's traditional right in many areas to make a final pass at already harvested opium fields and glean what is left. Tragically, daughters are often used to settle opium-denominated debts.

DRUG INDUSTRY STRUCTURE AND MARKET ORGANIZATION

7.09 What we know about the opium business in Afghanistan suggests that it more closely resembles a competitive market than a criminal cartel. Entry and exit seem to be relatively easy for both production and trafficking, and the number of participants is high. Opium is openly bought and sold on various markets. Parts of the drug industry are more concentrated, with relatively few and more powerful actors involved in opium refining and cross-border trading. There is, however, evidence of new entrants joining even at these stages of the business, and the existence of a number of trading routes going out of Afghanistan to the North, West, South, and East facilitates competition nationally if not necessarily locally. Increasing refining of opium into heroin within Afghanistan, to the extent that it is occurring, may be accompanied by drug industry consolidation and possibly increased penetration of international organized crime. Opium production has been responsive to prices and has shifted locations in response to eradication campaigns, demonstrating that it is "footloose". Prices appear to have been flexible at the micro level.²

²The maintenance of opiate exports apparently at near normal levels during the year of the Taliban ban, and then the persistence of high farm-gate prices for two years after large-scale opium production was restored, may be explained by the existence of large inventories in the late 1990s, which were sold off to maintain supply during the year of very low production and then were rebuilt when production resumed. The recent sharp decline in farm-gate prices reflects the impact of oversupply in the face of already high inventories by the end of 2003. But more work is needed to better understand opium price trends.

7.10 Some implications of a competitive drug industry are explored in Box 7.1. In addition the criminal nature of the drug business – and consequent ability and tendency to use armed force in the conduct of business – needs to be taken into account. In the Afghan context where government military power and law enforcement have been weak, and where local conflict is conducted mainly with small arms, entry into the military sphere by small actors with limited resources would be easy. Moreover, it would be difficult for one or a few actors to dominate militarily on a sustained basis. Under such circumstances a fragmented, competitive drug industry could emerge, leading to fragmented capture of the state apparatus at the local level by drug interests, which would be inimical to the emergence of an effective, unified state.

ECONOMIC AND POVERTY IMPLICATIONS

7.11 The sheer size of the opium economy means that it has very important economic implications and linkages (see Box 7.2). It is a key part of the "informal equilibrium" of the economy as a whole, discussed in Chapter 1. From a macroeconomic perspective, the opium economy stimulates aggregate demand and has a positive effect on Afghanistan's balance of payments but does not contribute to government taxes except indirectly, e.g. through Customs duties on imports financed by drug proceeds. The very large size and potential volatility of the opium economy constitute a significant risk for the Afghan economy as a whole (Chapter 1).

Box 7.1: The Competitive Model of the Drug Industry

If the number of actors in the drug industry is great enough that there is no opportunity for strategic behavior, or if anti-competitive behavior is deterred (at least over time) by new entry or its threat, a competitive model of the drug industry may be applicable to Afghanistan. This would have the following implications:

- Opium prices would adjust to the point where marginal cost is equated with demand (as opposed to marginal revenue in the case of a monopoly producer). Thus prices would be lower than in a monopoly situation, and production in a static sense would be higher, unless demand is completely price inelastic.
- ii. Over time the supply curve would adjust through expansion, new entry, etc. to the point where "excess profits" in the drug industry are eliminated. This does not mean no profits, just a normal level of profits competitive with what can be earned in other sectors (factoring in a risk premium and the cost of avoiding law enforcement).
- iii. Production could increase quite sharply (at least from season to season) in response to foreign demand.
- iv. Once there is full adjustment to the perfectly competitive equilibrium, further growth of total opium production would tend to track world demand rather closely.
- v. Thus the nightmare scenario under the competitive model is one of an efficient, competitive drug industry increasingly embedded in Afghan society and with low opium prices stimulating world demand. Heroin demand is growing slowly in Western European markets but very rapidly in Asia and the former USSR.

The perfectly competitive model suggests that resources for political influence and destabilization would be under fragmented control. Hence there would likely be a pattern of fragmented capture of the state apparatus at the local level and exercise of power by illegitimate drug-financed local and regional authorities.

- 7.12 The impact of Afghanistan's drug economy on household incomes is of central importance from a poverty perspective. In recent years Afghan farmers have received in the range of half a billion dollars annually from opium production, with another several hundred million dollars probably going to wage laborers (see Ward, 2004, Table 1). This constitutes an enormous injection of income into Afghanistan's battered rural economy. Income from opium appears to be unevenly distributed. For the better-off it has been a source of wealth creation, for the poor it has been a coping mechanism for survival and in many cases for gaining access to credit and land, albeit on unfavorable terms. In sum, the opium boom in recent years appears to have been a potent force in generating incomes in rural areas.
- 7.13 An understanding as to why farmers grow poppy is essential for design of effective strategies to respond to the drug economy. Available information suggests the following:

- i. Poppy cultivation is an important element in poppy farmers' strategies for crop mix and risk management, with some farmers specializing in opium (particularly highly indebted small farmers) but many cultivating poppy as one among several crops
- ii. For most poor rural households wage income is more important than farm income. Thus they benefit from high demand for labor for poppy cultivation and harvesting.
- iii. The majority of households have to buy most of their food from the market. Opium production or associated wage labor provides assured cash with which to purchase food.
- iv. High levels of risk associated with opium production encourage landowners to sharecrop out some of their land for poppy cultivation, which spreads risk and at the same time provides access to land and water (and often credit) for the poor through sharecropping.
- v. Many poorer farmers report that they are obliged to cultivate poppy, even if they have misgivings about doing so, due to high debts or sharecropping requirements.
- vi. There is variation among regions, and even among communities in a local area, in the mix of rich and poor opium farmers, the relative importance of farming and wage labor, land tenure arrangements, and access to opium markets.

Box 7.2: Key Economic Linkages

<u>Income</u>: The income accruing to the Afghan population from both production and trade in opium is quite high in relation to the GDP of a very poor country. This income is allocated to a very large number of participants in the farm and trading sector, and also through protection payments to others.

<u>Consumption</u>: Even allowing for leakages from expatriation of opium revenues, it is clear that a large share of drug receipts is spent in Afghanistan, mostly on consumption expenditures for goods and services.

<u>Domestic production</u>: A substantial percentage of consumption expenditures from drug receipts would appear to be on domestically-produced goods and services. This is especially true of farm and wage incomes.

<u>Investment</u>: A significant part of drug receipts goes into re-investment, since the drug business itself absorbs working capital and fixed investment in processing and transport facilities. Surplus funds may be invested mainly in building construction (helping finance building booms in Kabul and other cities), transport, and trade.

Balance of payments: It is likely that a considerable share of gross drug proceeds (roughly estimated at \$2.3 billion in 2003) stays in Afghanistan. Although estimates are highly uncertain, taking into account the propensity to import from drug industry proceeds (e.g. for durable goods like vehicles and televisions), the net positive effect on Afghanistan's balance of payments could be in the range of \$1 billion annually.

<u>Fiscal linkages</u>: Opium revenues largely escape the official tax net. It is reported that opium farmers pay the *ushr* tithe, which in some regions may be paid to the local mullah, in others to the local administration or commander. More important, a large share of opium farm gate receipts and downstream income goes into levies of various kinds by local interests, outside the budget. (For example, the most recent UNODC Farmer Intentions Survey reported that farmers pay local commanders between 10% and 40% of the opium harvest, and that in some areas opium traders pay local commanders for the right to enter producing villages and purchase opium there.) An indirect fiscal linkage is that Customs duties are levied on many imported goods paid for with drug receipts.

Asset prices: The real estate market in Kabul and in other large cities is booming, and rural land prices also appear to be on the rise. This may reflect to some extent an influx of drug money.

Wage rates: The drug economy also appears to be driving up rural wage rates. Wage rates have gone up to peaks of \$11-12 a day for a skilled worker during the harvest period. Rural unskilled wages in the winter of 2003/04 were in the range \$2.50-3.00 per day, compared to \$1.50-1.75 in the previous winter. There are signs of insufficient labor coming forward for government public works programs at the offered wage of \$2 per day. However, wages may moderate with the recent decline in the farm-gate price of opium.

<u>Finance and credit</u>: The opium economy provides considerable amounts of credit to the rural economy, which is attractive to farmers who often have no other sources of credit. However, implicit interest rates are very high, and advances tend to be denominated in opium, exacerbating the long-term dependency of farmers on opium.

7.14 These stylized facts provide an indication of the complexity of farmer and household motivations and of the rural livelihood impacts of opium. Poppy has enabled some people, not necessarily poor in the first place, to grow rich, but for many more people the opium economy has become an important source of income enabling them to cope better with the poverty and vulnerability that they remain mired in. Abrupt shrinkage of the opium economy or falling opium prices without new means of livelihood would significantly worsen rural poverty. Finally,

although the rate of addiction to opiates in Afghanistan is relatively low it appears to be rising, facilitated by the increasing trend of refining opium into heroin in-country.

SECURITY AND POLITICAL IMPLICATIONS

- 7.15 The opium economy has profound adverse implications for security, politics, and state-building in Afghanistan. It contributes to a vicious circle whereby the drug industry financially supports warlords and their militias, who in turn undermine the Government which is also corrupted and captured at different levels by bribes from the drug industry. As a result the state remains ineffective and security weak, thereby perpetuating an environment in which the drug industry can continue to thrive. The linkages between drugs, warlords, and insecurity add up to a vicious circle of mutually-reinforcing problems, shown in Figure 7.3 (see also Chapters 1 and 4).
- 7.16 There is also evidence of linkages between drug money and terrorist networks. Warlords, drug interests, and terrorists work together to promote insecurity and weaken the state, even if their interests do not coincide in other respects. In fact many warlords and local commanders directly sponsor or are otherwise involved in the drug industry, and the same may be true of some terrorist groups. All in all, the security and political implications of Afghanistan's opium economy present a grave danger to the country's entire state-building and reconstruction agenda.

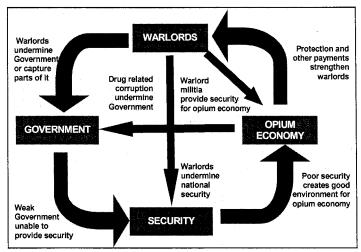


Figure 7.3: A Vicious Circle

B. LESSONS FROM EXPERIENCE IN FIGHTING DRUGS

INTERNATIONAL EXPERIENCE

- 7.17 Drug consuming nations have invested heavily in drug control, but success has been elusive. Law enforcement and interdiction of international drug shipments have raised the risks associated with drugs, increased prices, and interrupted supply. Demand-side interventions such as treatments can mitigate some of the adverse effects of drugs, including crime and HIV/AIDS. But there has been no large, sustained reduction in global consumption of illicit narcotics.
- 7.18 There is also rich international experience with supply-side interventions to reduce drug production, primarily eradication of poppy fields. A key lesson is that eradication alone will not work and is likely to be counterproductive, resulting in perverse incentives for farmers to grow more drugs (e.g. in Colombia), displacement of production to more remote areas, and fueling of

violence and insecurity (Peru, Bolivia, Colombia), which in several cases forced the eradication policy to be reversed and led to adverse political outcomes. Neither does the approach of making eradication a condition for development assistance work – without alternative livelihoods already in place, premature eradication damages the environment for rural development.

- 7.19 The most successful case of speedy and sustained drug eradication was in Iran, where the Khomeini government quickly brought down opium poppy cultivation from 33,000 ha prior to 1979 to zero. However, there arose a major problem with transit of drugs produced in Afghanistan through Iran, and the country's strong interdiction efforts have been responded to with violence and terror since 1979 more than 3,000 Iranian law enforcement officers have been killed in confrontations with heavily armed drug traffickers. Moreover, Iran has been left with the highest opiate addiction rate in the world nearly 2% of the population are regular drug abusers. Mexico succeeded in eradicating poppy by spraying in the mid-1970s, but the drug industry responded by dispersing cultivation to smaller fields hidden in remote areas, and by the early 1980s Mexico was supplying as much heroin to the US market as before eradication.
- 7.20 Thailand and Pakistan succeeded in eliminating opium production on a sustainable basis. Their approach has been gradual, taking decades rather than months or years. In both cases, eradication was undertaken only following the implementation of comprehensive alternative development programs which actually raised incomes in the target areas through development of profitable cash crops. In both cases, poppy cultivation was localized and constituted a small percentage of total national economic activity. Moreover, opium production boomed in neighboring countries (Myanmar in the case of Thailand and Afghanistan in the case of Pakistan), suggesting that the drug industry moved its activities elsewhere rather than shutting down.

AFGHANISTAN'S EXPERIENCE

- 7.21 Afghanistan has had more than a decade of experience with efforts to reduce opium production. All of these initiatives failed to achieve their objectives (Box 7.3), except for the Taliban ban which succeeded in drastically reducing opium production for a year but with questionable sustainability, worsening poverty, and no apparent effect on the flow of opiates into consumer markets. Moreover, the Taliban ban resulted in a sharp rise in the farm-gate price of opium and stimulated a multi-fold increase in opium production in areas outside the Taliban's control. After the Taliban were removed total national output rebounded to near-record levels.
- Recently a new approach has been developed "alternative livelihoods" which takes a holistic rural development perspective in implementing projects intended to enable those whose livelihoods currently depend on poppy production to find other, sustainable livelihoods (through a combination of on-farm and off-farm activities). Some relatively small projects have already been initiated and are generating valuable experience with this concept. Except in that it may be associated with law enforcement measures, the alternative livelihoods concept resembles any good integrated rural development project and in that sense is not controversial. There are however some important issues. First, no matter how well designed and implemented, relatively small interventions cannot be expected to make much of a dent in the enormous opium economy. What is really needed is generalized economic growth and rural development "alternative livelihoods for Afghanistan as a whole" which can only be accomplished through reforms, policies, and substantial programs implemented nationwide. Thus the alternative livelihoods approach needs to be integrated into the national rural development and poverty reduction strategy. Second, the sequencing of alternative livelihoods initiatives with law enforcement actions is extremely important for the effectiveness of both and needs delicate management.

SOME GENERAL LESSONS

- 7.23 Perverse incentives associated with targeting. Providing development assistance in return for a locality's commitment to stop opium production, paying farmers compensation for destruction of poppy fields, and implementing alternative livelihoods projects or other development projects in poppy-growing localities all involve targeting of farmers or localities currently cultivating poppy and providing them with benefits for stopping. This can generate perverse incentives for others, not currently producing opium, to get into the business in order to be eligible for benefits. In order to minimize the risk of perverse incentives, assistance should not be targeted solely or primarily at farmers and localities currently cultivating poppy.
- 7.24 <u>Price effects</u>. Eradication and other actions to reduce the supply of opium (including successful alternative livelihood projects) will likely result in higher farm-gate prices, increasing incentives for farmers to cultivate poppy. The very large, lasting price rise after the Taliban ban on opium cultivation is a notable example. Such price effects need to be taken into account and may influence the mix and sequencing of actions. For example, interdiction against trafficking and refining, by disrupting downstream stages and at least temporarily reducing demand for opium at the farm gate, may have a lesser (or even negative) impact on farm-gate prices.

Box 7.3: Counter-Narcotics Experience in Afghanistan

Since the early 1990s, there has been a series of attempts to control opium production in Afghanistan, each of which has been in its own way unsuccessful.

Alternative development without security and political support: Starting in 1989 several projects were initiated following the model of "alternative development" used in Pakistan and the Andean region. These projects were in areas where opium production was entrenched and there was insecurity and lack of political support. Benefits were offered to communities (through their councils of elders or *shuras*) in return for a commitment to phase out opium cultivation, but there was no impact on production. An evaluation concluded that the *shuras* were unrepresentative, there was too little connection between project benefits and farmer motivations and constraints, the better-off captured the benefits, and offering benefits with "conditionality" created perverse incentives.

A simple ban vigorously applied: In 2000 the Taliban imposed a complete ban on opium cultivation, severely enforced, which resulted in production in Taliban-controlled areas falling to negligible levels. No restrictions were imposed on trade, however, and the flow of opium out of Afghanistan did not much diminish. Border and consumer prices remained high, while farm-gate prices shot up, suggesting that operators may have maintained turnover by running down large inventories. The eradication campaign pauperized many farmers, requiring them to incur debts which they are still repaying. The ban also promoted a shift in cultivation to northern areas outside the Taliban's control, and shifted trade to the northern trafficking route through Tajikistan.

Eradication with promised cash compensation: The post-Taliban government quickly banned the cultivation, production, abuse, and trafficking of drugs, and in the spring of 2002 an eradication campaign was carried out on about 17,500 ha. Compensation was offered but apparently only actually paid to one tenth of the farmers whose crops had been destroyed. In many areas eradication seems to have involved opportunistic local power plays, with factions trying to destroy the economic power base of other factions. Failure to honor promises of compensation impoverished smaller and highly-indebted farmers and harmed the credibility of the program. Only 12% of respondents to a UNODC survey said that the eradication campaign would deter them from planting.

<u>Eradication with promise of reconstruction support</u>: In 2003 more than 21,000 ha of opium was reportedly "eradicated", and opium production was "foregone" through persuasion on 5,000 ha more. Some was eradicated by local authorities who promised that rural development assistance would follow, but this has come slowly if at all. Although there were marked reductions in poppy area in Helmand and Kandahar provinces, elsewhere production grew and spread to new districts and provinces, and the total poppy area increased by 8% to 80,000 ha.

7.25 Short-term versus longer-term implications. Experience has shown that the short-term and longer-term effects of actions against drugs can be quite different, making sustainable success elusive. For example, eradication even if successful tends to result in shifting of opium production elsewhere, so the outcome over the medium term is that total production has not been much affected but is now dispersed in more remote areas where it is more difficult to root out.

- 7.26 <u>Prioritization and sequencing</u>. The impact of different actions against drugs can depend very much on how they are combined with other actions and how they are sequenced. For example, eradication in the absence of alternative livelihoods being available does not work, and eradication followed by assistance does not seem to work well, yet eradication (and its threat) can help reinforce alternative livelihoods development if the former follows the latter.
- 7.27 <u>Effects of poor security and governance</u>. Implementation of development programs and law enforcement in conditions of poor security and weak governance is extremely difficult, and distortions inevitably emerge. The credibility and effectiveness of recent eradication campaigns have been weakened by local responsibility for implementation and associated perceptions of factional bias, corruption, and favoritism in the selection of which fields to eradicate. Anecdotal evidence suggests that the poor have been disproportionately affected by eradication.
- 7.28 <u>Strategic interactions</u>. From a dynamic perspective the drug industry, which has very large interests at stake, can be expected to respond vigorously to efforts to curb opium production, refining, and trade. The more effective the Government's actions, the more vigorous the likely response from the drug industry. It has a formidable arsenal of instruments, including: (i) <u>pricing</u> given the huge margins beyond the farm gate there is scope for the drug industry to raise prices almost to any level necessary to provide adequate incentives to opium cultivators; (ii) <u>location</u> the drug industry is "footloose" in shifting the location of refining, trade routes, and cultivation; (iii) <u>inputs and extension services</u> these contribute to the attractiveness of opium cultivation; (iv) <u>corruption</u> the resources of the drug industry can be used for bribery on a massive scale to undermine efforts against drugs; and (v) <u>armed violence against the authorities</u>, and against others (e.g. coercion of farmers).
- 7.29 <u>Need for innovative approaches</u>. Limited success in past experience with fighting drugs does not give much ground for optimism, especially in view of the unique aspects of the opium economy in Afghanistan (most notably its sheer size). No single approach is likely to be effective and sustainable; a combination of different measures, well-designed and well-sequenced, will be essential to have any hope of success. There is also a need to think "outside the box" and explore innovative approaches. Some illustrative examples are listed in Box 7.4.

C. GOVERNMENT'S NATIONAL DRUG CONTROL STRATEGY

- Institutional framework. The Government established the Counter Narcotics Directorate (CND), which reports to the National Security Council, in October 2002. CND is responsible for counter-narcotics strategy development and coordination but not for implementation, which is the responsibility of line agencies. The main tasks of CND are to: (i) develop the national counter narcotics strategy; (ii) coordinate counter-narcotics activities in the Government including budgets and programs; (iii) liaise with internal and external partners; (iv) coordinate drug interdiction programs with neighboring countries; (v) act as a clearing house for projects related to drug control; and (vi) set benchmarks and timeframes and monitor progress. CND has about 50 staff in total. Present activities include policy and strategy development, demand reduction and public awareness activities, legal and judicial reform (including drafting the new Anti-Narcotics Law that was adopted in 2003), coordination of alternative livelihoods efforts (with the Ministry of Rural Development), and coordination on law enforcement with the Interior Ministry.
- 7.31 <u>National Drugs Control Strategy (NDCS)</u>. Promulgated in May 2003, the NDCS sets a cautious and gradualist tone: the approach "should be realistic" and "take account of the economic and social causes of illegal cultivation." "Attention is first needed to establish security and the rule of law, and to create a stable environment to accelerate reconstruction and build

institutions". There is also awareness of the political risks – "in carrying out law enforcement interactions it will be important to balance the political risk of instability caused by counternarcotics measures with the political desirability of projecting central authority over the entire country and of eliminating the cultivation and production of narcotic drugs." On the other hand, the NDCS sets ambitious goals: (i) a 70% reduction in opium poppy cultivation by 1386 (five years) with total elimination by 1391 (ten years); (ii) interdiction and prosecution of trafficking, processing, and distribution of narcotics and precursors; (iii) forfeiture of drug-generated assets and checking money laundering; and (iv) enhancing regional and international cooperation.

Box 7.4: Examples of Possible Innovative Approaches

A broader approach to alternative livelihoods. The alternative livelihoods approach as implemented so far runs the risk of being ineffective due to the small size of interventions and offsetting responses by the drug industry. Blanketing the entire country with alternative livelihoods projects in theory could deal with these problems but is not feasible and in any case underlines the need to get away from a project focus. What is really needed is sustained growth of the rural economy as a whole – both agriculture and off-farm activities – which will generate livelihoods that those displaced by the shrinking of the opium economy can take up.

<u>Using cost-benefit and/or cost-effectiveness criteria for prioritizing actions</u>. Although such assessments inevitably would be crude and subject to margins of error, they would nevertheless be useful in addressing questions like whether to devote limited law enforcement resources more toward interdiction or toward eradication.

A strong public communications campaign, enlisting support of religious leaders and others respected by rural communities, could be an important part of the national effort against drugs if backed up by other actions. This is called for in the National Drug Control Strategy but so far appears not to been fully exploited.

Going after abusive behavior by the drug industry, e.g. credit at extremely high effective interest rates (over 100%) and denominated in opium. Legal and practical approaches to cancellation of opium-related debts could be explored, although it should be recognized that the tradition of advances carrying very high implicit interest rates is well-entrenched in Afghanistan's rural areas, and other forms of rural credit would need to be available.

<u>Interdicting shipments of chemical precursors into Afghanistan</u>. It takes about four liters of acetic anhydride to yield a kilogram of heroin, so large amounts of precursor chemicals are currently being imported into the country.

Combining anti-money laundering efforts with "grandfathering" of assets from past drug revenues. This could help co-opt parts of the drug economy that are already shifting into other businesses and give them a stake in the legitimate economy. The obvious risk of perverse incentives would need to be taken into account.

<u>Preventing spread of opium cultivation to new areas</u>. Past eradication campaigns focused on the provinces with the highest levels of opium production, where the greatest reduction in production could be achieved in the short run. The dynamic effect, however, has been the growth and spread of opium cultivation in other provinces – making it more difficult to attack subsequently and spreading the adverse political and security impacts into additional parts of the country. A strategy of containing opium production in traditionally important areas and giving high priority to preventing its spreading into new areas could be explored.

<u>Tactical uncertainty and incomplete information</u>. Strategic considerations suggest that maintaining some degree of uncertainty vis-à-vis the major actors in the drug industry – about the Government's plans as well as about next moves and specific actions – may be useful.

- 7.32 The alternative livelihoods concept is central to the NDCS and is considered as an essential condition for eradication. It is seen as part of a broad-based economic and social development strategy, to proceed *pari passu* with "phased law enforcement." A poppy cultivation ban will be enforced where "rural reconstruction has already produced tangible results and alternative livelihoods are sufficiently available". The NDCS includes an implementation plan, which has been translated into five action plans for judicial reform, law enforcement, alternative livelihoods, drug demand reduction and treatment, and public awareness, approved at an international conference on counter-narcotics strategy in February 2004.
- 7.33 <u>Some questions</u>. The NDCS provides a good strategic framework for action. It acknowledges the difficulties and proposes many sound and necessary actions. It has provisions for action plans, coordination, monitoring etc. The proposals (e.g. on alternative livelihoods) link to existing activities and programs rather than proposing yet more initiatives for an already overloaded system. Moreover, the purpose of the NDCS is not to put forward a detailed blueprint

for all actions but rather to present a coordinated framework including key principles and strategic elements. Some questions that arise related to the strategy are posed below.

- i. Ownership and implementation: The Government is embarking on an important process of generating broad-based ownership through conferences, publications, etc. But questions remain about ownership and implementation capacity for the NDCS.
- ii. <u>Strategic targets</u>: The targets are ambitious, in contrast with the cautious language in much of the document. Are the targets realistic? Are the measures as ambitious as the targets? The strategy lists numerous steps that appear to add up to a broad and integrated attack on the drug problem, yet many of them are already ongoing and have not made an impact. Is much greater concentration of resources and effort needed? In the light of experience, are the measures proposed the right ones, or is a "paradigm shift" needed?
- iii. <u>Institutional architecture and capacity</u>: The role assigned to CND of coordinating and catalyzing other institutions rather than implementing programs itself seems appropriate. But does the architecture provide for adequate high-level decision taking? In Thailand, for example, the Cabinet meets once a year on drugs, deputy ministers meet quarterly, and the directors of all concerned departments and institutions meet monthly. A second, practical question relates to the capacity of the CND.
- iv. <u>Legal framework and law enforcement</u>: Law enforcement for both eradication and interdiction is problematic. Despite the recent law, the legal framework is unclear, institutional responsibilities are confused, and implementation capacity is in its infancy.
- v. <u>Judicial and penal process</u>: There are questions about the judicial and penal process for drug criminals. The strategy does not discuss the key steps of prosecution and punishment, or measures to get a working judiciary and penal system established.
- vi. <u>Focus on production or trafficking</u>: Actions against production, processing, and trafficking are included in the NDCS, but there is no discussion of prioritization. Should limited law enforcement capability be directed toward eradication or toward interdiction?
- vii. <u>International support</u>. Will direct international involvement in law enforcement be necessary, particularly in the short run while domestic capacities are being built?
- viii. <u>Alternative livelihoods concept</u>: The alternative livelihoods concept that is so prominent in the strategy is left vague and general and is not clearly defined.
- ix. <u>Priority areas for alternative livelihoods</u>: The NDCS states that priority will be given to poppy growing areas because the farmers are poor, and to source areas for poppy labor. However, as discussed earlier "favoring" poppy areas may generate perverse incentives.
- x. <u>Sequencing of alternative livelihoods programs and eradication</u>: There appears to be a lack of consensus about the appropriate pace and phasing of alternative livelihoods and eradication. The NDCS appears to endorse the "alternative livelihoods first" approach. Yet there is pressure on the Government to vigorously pursue eradication quickly.
- xi. <u>Controlling financial flows</u>: The question of controlling the monetary proceeds of the drug trade, which are transferred through the informal *hawala* financial system, is important. The subject is mentioned in the strategy but no specific actions are proposed.

D. OPTIONS AND TRADE-OFFS IN STRATEGY IMPLEMENTATION

BROADER STRATEGIC FRAMEWORK

7.34 Breaking the vicious circle of drugs, warlords, and insecurity, which is so inimical to Afghanistan's state-building and reconstruction agenda, requires a multi-pronged approach. Drug control measures alone will not be effective. Thus the response to the drug economy must occur within a broader strategic framework including state building and improving security as well as curbing warlords, similar to the strategy for breaking out of the "informal equilibrium (Chapter 3). As shown in Figure 7.2, in addition to drug measures this framework includes (1) curbing

warlords' power by stopping payments and other support to them, DDR to take away their militias, co-opting them into the Government where appropriate, etc.; (2) building state capacity and resources; and (3) security sector reform and capacity-building. All this needs to happen in an environment of rapid economic growth which allows the drug economy and other forms of illegal activity to be eventually replaced by legitimate economic activities. The rest of this chapter focuses on the right-most part of Figure 7.4 relating directly to the opium economy.

STRATEGIC OBJECTIVES, IMPLEMENTATION OPTIONS, AND TRADE-OFFS

- 7.35 The overall strategic objective of the NDCS is to progressively reduce the size of Afghanistan's opium economy and eventually eliminate it. This challenging and ambitious goal needs to be accomplished in a way that (1) is technically feasible and sustainable and builds required capacity; (2) does not increase rural poverty; (3) avoids pushing the Afghan economy into a recession and handles any macroeconomic fall-out for example a worsening of the balance of payments; (4) manages the political risks associated with fighting drugs; and (5) takes into account the dynamic longer-term implications and strategic responses by the drug industry.
- 7.36 Capacity and resource constraints mean that it is not possible to do everything, which brings issues of prioritization and sequencing to the fore. Different options need to be assessed on the basis of the above criteria and in light of the lessons of experience, and choices made. Four options involving the three main counter-narcotics instruments are reviewed below.

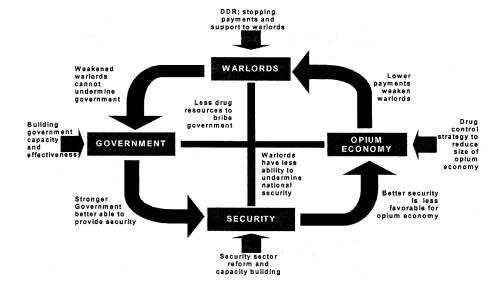


Figure 7.4: Strategic Framework for Breaking the Vicious Circle

7.37 Option 1: Interdiction. This would involve pursuing drug traffickers and seizing their product, enforcing closure of opium bazaars, and destroying processing facilities. It might also involve sanctions against officials who condone and benefit from the drug trade, seizure of drug-related assets, and legal action against drug money balances and flows. The technical rationale for interdiction is strong, as the trafficking and processing business is more concentrated, more evidently criminal, and has fewer participants than the production stage. Interdiction also does not result directly in rural impoverishment, at least not to the same degree as actions against resource-poor farmers. It is likely that some proportion of the drug trade will be suppressed; risk premia will increase sharply; and the drug business will become increasingly aggressive and well

organized in its response. The costs of trafficking and processing could be expected to increase. This will increase the border price of opiates, and it may lower farm-gate prices at least temporarily due to disruptions in the downstream supply chain. In sum interdiction, if vigorously pursued, has the likely *economic advantage* of reducing the trade and decreasing its profitability (after risk premia are taken into account) and disrupting the supply chain; it has the *moral advantage* of attacking what is more evidently criminality; it has the *technical* advantage of focusing on a much smaller number of actors than eradication; and it has the *political advantage* of directly addressing the nexus of drugs and illegitimate political and military power

- 7.38 Three issues arise with respect to implementation. *Enforcement* requires political will, adequate money, and institutional changes (reinforcement and reorganization of the interdiction forces, judicial reform). The *effectiveness* of this approach has its limits: neighboring Iran a well organized, affluent, and committed state with a well-functioning police force and judicial system has struggled for years in a bloody war on trafficking. Even with this caveat, vigorous interdiction would certainly make a difference. And *political risk* is significant, given that so many people at every level benefit from the drug trade. Thus if the Government opts for an interdiction-led strategy, political consensus would be required, and sustained external support would be essential. The likelihood that the drug industry will respond aggressively with violence and political manipulations has to be anticipated, and the risks and responses taken into account.
- 7.39 Option 2: Eradication. Eradication, involving destruction of opium growing in the fields and sanctions against poppy farmers, attacks the problem where it starts and destroys the most visible evidence of illegality. While eradication can reduce opium output locally, production can quickly shift to other producing areas and spread to new areas quickly (stimulated by the higher farm-gate prices caused by eradication), and cultivation can resume in eradicated areas in the following year if there is no follow up. Moreover, the governance and poverty impact of eradication can be problematic. The fairness and consistency of recent eradication campaigns in Afghanistan has been questioned, and poorer farmers appear to have been disproportionately affected (the better off may escape eradication by means of political connections and/or bribes). Total national production has not fallen as a result of eradication, and a UNODC survey indicates no difference in planting intentions between areas where eradication took place and those where it did not.
- Overall, an eradication-led strategy could face severe problems with implementation, poverty impacts, and political damage. *Implementation* is very difficult where the authority of the central government is fragile, and experience indicates that it will lead only to changes in the location of opium production. *Poverty impacts* will be negative, given the dependence of large numbers of poor people on opium for their livelihood as well as the distortions in implementation noted above. *Political risk* is daunting, but in a different way than for interdiction. The Government wants to win over the rural poor through inclusive development processes, not aggressive destruction of their livelihoods. Existing rural development and governance initiatives in the countryside, which comprise an important part of the state-building agenda, may be compromised. Finally, there is a moral, political and economic case for having alternative livelihoods programs in place before commencing eradication.
- 7.41 Option 3: Alternative livelihoods. Alternative livelihoods programs, which have a central place in the NDCS, include components of comprehensive rural development, farming, and off-farm income generation. Whatever their impact on drug production, they should contribute to development and poverty alleviation (through creation of assets, markets, and livelihoods) and are non-confrontational. But important issues remain to be resolved. Conducting alternative livelihoods programs only or mainly in areas currently growing poppy runs the risk that poppy

cultivation will move elsewhere, encouraged by perverse incentives. Implementing these programs first in areas currently not growing poppy would have an appropriate incentive effect (for both opium cultivating and non-opium cultivating farmers) but would require programs of a different order of magnitude given that poppy currently is not grown on 97% of Afghanistan's irrigated area. Or programs could be targeted toward areas "at risk" of getting involved in poppy cultivation, but how should such areas be defined? More generally, alternative livelihoods initiatives cannot be separated from the broad-based rural economic growth and income generation that will be critical in phasing out Afghanistan's dependence on the opium economy.

- 7.42 Alternative livelihoods approaches are attractive, but as the primary instrument of a drug reduction strategy they suffer from critical weaknesses in time scale, cost, and effectiveness. Completing such programs will take many years and large resources, without visible reduction of drug production in the interim. Moreover, opium would remain the crop of choice particularly for resource-rich farmers, and poorer farmers may continue to be bound to the opium economy by debt and their need to access land and credit. Thus sole reliance on persuasion through alternative livelihoods approaches would not succeed in reducing drug production.
- 7.43 Option 4: Alternative livelihoods programs coordinated with eradication. The weaknesses of stand-alone eradication and alternative livelihoods programs suggest that the two approaches need to be pursued together. This is consistent with the national strategy, where broad economic and social development is to take place in tandem with "phased law enforcement". The key issue with such a combined approach is the need for appropriate sequencing. Eradicating first runs the risk of alienating farmers and reducing their receptivity to rural development efforts in general (including alternative livelihoods programs). On the other hand, implementing alternative development programs first means a delay in eradication, which at the extreme could be quite long. Yet there is pressure on the Government for quick results.
- 7.44 <u>Strategic Trade-Offs</u>. The following discussion is intended to pose questions and suggest options rather than to make hard-and-fast recommendations.
- i. <u>Balancing economic measures and law enforcement</u>. Both are essential, and close coordination is needed between law enforcement and development instruments, taking into account incentives and sequencing issues.
- ii. <u>Interdiction, eradication, alternative livelihoods</u>. The Government may want to initially give priority to interdiction over eradication, as trying to do both equally would disperse scant political capital, energy, and capacity. Alternative livelihoods programs and more generally measures to promote broad-based economic growth and employment generation could be put in place, with the threat of law enforcement measures to follow in due course. Eradication measures could then be planned once implementation capability and political support are mobilized. It is the combination and phasing of the three elements that will be most effective.
- iii. <u>Prioritization</u>. Given capacity and budget constraints, prioritization is essential. The possibility of using a cost-benefit tool to analyze different options was discussed above. In the immediate future, giving priority to action against larger participants in the drug industry would seem to be the most cost-effective approach, and also would have potential for a strong positive public reaction. A focus on new areas with little or no history of poppy cultivation could make sense, as it is easier to roll back the practice where the technology and networks are not yet entrenched.
- iv. <u>Monitoring progress and impacts and adjusting plans</u>. The NDCS emphasizes the need for good monitoring, and there needs to be a thorough assessment of the economic and social situation of opium farmers and wage laborers.

- v. <u>Law enforcement capability</u>. Clarifying institutional responsibilities with respect to law enforcement is a priority. Exceptional measures are needed to strengthen capacity.
- vi. <u>Legal framework and judicial and penal process</u>. The justice system as it relates to drugs needs strengthening. The legal framework is under review. Consideration could be given to devising a fair but easily implementable legal, judicial, and penal process for drug offenders, perhaps including special mobile courts dedicated to narcotics cases.
- vii. Need for international support. The Government is seeking sustained international support and cooperation in its efforts against drugs, and in controlling the trade in both transit and consuming countries.

8. DELIVERING BASIC SOCIAL SERVICES WITH GENDER EQUITY

- 8.01 In 2001 levels of basic services and social indicators in Afghanistan were among the worst in the world, reflecting very limited coverage pre-war and the effects of protracted conflict. Considerable progress has been made in the past $2\frac{1}{2}$ years, but Afghanistan still lags far behind other poor countries in terms of basic social services (education, health, water supply), and quality is problematic. Delivering public services is critically important for Afghanistan because:
- i. **Services contribute to economic growth** by augmenting human capital, and to a lesser extent by directly contributing to total GDP (see Chapters 1 and 3).
- ii. **Public services improve human welfare,** especially that of the poor who cannot afford expensive alternatives.
- iii. **Delivery of public services helps reduce poverty**, through both of these channels.
- iv. **Effective service delivery enhances the Government's credibility and legitimacy** in the eyes of the public, thereby strengthening public support for the Government and facilitating political progress and necessary reforms (see Chapter 4).
- 8.02 This chapter analyzes issues and constraints faced by Afghanistan in expanding the coverage and improving the quality of basic social services, and puts forward some approaches and strategies in line with the Government's development vision and policy framework. The chapter focuses on accountability relationships, incentives, and the institutional framework without which financial and human resources and technical solutions alone will not deliver the desired results on a sustainable basis. The pre-war situation, the impact of the conflict, and recent progress are first briefly reviewed in Section A. Section B presents a conceptual framework for analyzing public service delivery, highlighting key issues and general recommendations for Afghanistan. Section C focuses on specific sectors including Education, Health, and Water Supply and Sanitation.

A. BACKGROUND

PRE-WAR SITUATION AND IMPACT OF CONFLICT

8.03 In the late 1970s, Afghanistan had a highly centralized system of social service delivery by government organizations, primarily for a small elite group of the urban population. Most Afghans, who lived in rural areas, were not beneficiaries of any public services. The bulk of people did not have telephones, electricity, or piped water, and most were not reached by modern education and health facilities. Afghanistan's pre-war social indicators not surprisingly were very low, reflecting the extremely limited coverage of public services. Table 8.1 presents rough estimates of service availability and social indicators for Afghanistan in the late 1970s, 1999-2000, 2003, and targets for 2015.

8.04 Afghanistan's social services were gravely damaged by the long conflict and associated flight of human capital, lack of funding, and neglect of maintenance. While the government structure remained in place along with many public servants, actual service delivery to a large extent ceased, and where activities continued quality deteriorated. Rural social service provision was largely wiped out (rural schools destroyed, teachers killed or driven away); urban social services bore the brunt of Taliban retrogressive social policies in the late 1990s, with many facilities closed, girls forbidden to go to school, and female professionals dismissed except to

¹ As noted in the *National Development Framework* (NDF), this does not mean government can or should deliver all services itself, but the government does bear ultimate responsibility for service delivery outcomes and in that sense must be "in charge", whether or not it is directly involved in financing or provision.

some extent in Health. Salaries of public sector service providers became so eroded by inflation as to be nearly meaningless.

Table 8.1: Public S	Service and	Social I	ndicators		
			1999 or		Target
	Pre-war	Year	2000 a/	2003	2015
Primary education (gross enrollment %)	30	1974	15	54	100
Primary for girls (gross enrollment %)	9	1974	0 b/	40	100
Primary for boys (gross enrollment %)	51	1974	29	68	100
Access to basic health services (%					
population)	24.1 c/	1974	n/a	40	95
Immunization, DPT (% of children under					
12 months)	4	1980	35	30	n/a
Immunization, measles (% of children					
under 12 months)	11	1980	40	n/a	n/a
Maternal mortality ratio (modeled estimate,				l	
per 100,000 live births)	N/a		n/a	1600	205
Infant mortality rate (per 1,000 live births)	190.5	1975	165	115	55
Under-5 mortality rate (per 1,000 live					
births)	300	1975	267	172	130
Life expectancy at birth, total (years)	39	1975	43	43	n/a
Improved water source (% of population					
with access)	5 d/	1977	13	13 e/	80 f/
Improved water source, rural (% of rural					
population with access)	n/a		11	n/a	n/a
Improved water source, urban (% of urban					
population with access)	n/a	<u></u>	19	n/a	n/a

a/ Data quality during the conflict is weaker.

Source: World Development Indicators; UNICEF and CSO (2003); SAF report, staff estimates.

8.05 There were some positive developments however. Millions of Afghans became refugees or were displaced to cities in Afghanistan (and thereby exposed to urban environments), helping kindle demand for social services, education in particular. NGOs stepped in with limited humanitarian funding, helping some failing public facilities to stay in operation with salary supplements (especially in the Health sector) and non-salary support. Thus while government capacity sharply deteriorated, some capacity was maintained in the NGO sector, which had been virtually non-existent before the war. In a few cases like rural drinking water supply in many areas and girls' primary education in rural Pashtun areas, the coverage of services most probably was greater than before the war. These modest achievements under very difficult conditions had a limited impact quantitatively and could not offset the deterioration in government service delivery. All in all, in terms of service delivery outcomes Afghanistan was essentially left out of a quarter-century of development (Table 8.1).

RECENT PROGRESS

8.06 Inheriting a dire situation with public services largely non-functional, the Government emphasized in its NDF in April 2002 the critical importance of ensuring adequate basic social services for the population. Remarkable progress has been made in a number of areas during the past 2 ½ years. For example, through extraordinary efforts supported by international partners, more than three million children were enrolled in school in 2002 and more than four million in 2003, one third of them girls. This far exceeds past peak levels and rates of school enrollment.

b/ Some girls were enrolled in schools in areas not controlled by the Taliban and in rural areas.

c/% of population with access to Basic Health Centers.

d/% of population with potential access to public water supply systems.

e/ No updated data available.

f/ For Kabul.

Another notable example is immunization, which had been pursued with limited resources and great difficulty during the conflict but which achieved considerable success during the past two years, with positive outcomes like the number of reported new polio cases dwindling to near zero.

8.07 Despite these achievements, coverage of most services remains very low (Table 8.1), and serious quality problems are evident. Afghanistan still lags well behind other countries at similar levels of development in school enrollment, literacy rates are very low, and large gender disparities persist especially in rural areas. The Basic Package of Health Services (BPHS) is estimated to cover only 40% of the rural population, and effective coverage is much less than that due to capacity and resource constraints. The bulk of Afghans still do not have reliable electric power supply and clean water. Thus the situation that prevailed in the 1970s and during the long period of conflict – basic social services not reaching most of Afghanistan's people – has not yet been fundamentally changed with the partial exception of primary education. This is illustrated by the National Rural Vulnerability Assessment (NRVA), which collected rural household survey data on access to various basic services, some of them privately-provided (see Table 8.2).

Table 8.2: Rural Households' Access to Basic Services			
Access to Basic Infrastructure (9	% of households)	Service Facilities in Co	mmunity (% of households)
Electricity	16	Primary school	48
Non-traditional lighting /a	10	Secondary School	13
Non-traditional cooking /b	0.1	Health facility	9
Covered drinking water /c	24	Public transportation	34
Adequate toilet facility	7	Food market	5

/a Electricity, generator, gas. /b Kerosene, gas, electricity. /c Handpump. Source: NRVA, 2003

8.08 International experience demonstrates that achieving better social service delivery on a sustainable basis, especially to the poor, requires more than just human and financial resources and good technical solutions. The key actors that relate to public service provision need to be accountable to each other, which requires appropriate incentives and institutional relationships.

B. CONCEPTUAL FRAMEWORK

- 8.09 A conceptual framework for analyzing public service delivery issues is provided in the World Bank's *World Development Report 2004: Making Services Work for Poor People.* The main actors associated with public service delivery can be categorized in three groups: the **public** (with particular focus on the poor) in their dual roles as citizens and clients; the **government** (at different levels in sizable countries) in political and policymaking guises; and the **service delivery organizations** themselves, including management and the front-line professionals directly providing services (teachers, public health providers, utility technicians, etc.).
- 8.10 The accountability relationships between these actors form an "accountability triangle" (Figure 8.1). The "long route" of accountability includes two stages, whereby service providers are supposed to be accountable to government policymakers (through explicit contracts or other forms of "compact") and the government in turn is supposed to be politically accountable to the people as citizens (through the electoral process and other political mechanisms). The "short route" of accountability is directly from service providers to service recipients (clients), whereby through choice of providers (if possible) and participation (monitoring and other activities), clients seek to make service providers more accountable directly to them. This framework can be used to analyze service delivery breakdowns and actions to make services work better, depending on different political contexts and characteristics of the public services concerned. Key dimensions include whether the clients are heterogeneous or homogeneous and whether the public service is easier or more difficult to monitor. Services that are both transactions-intensive

and discretionary on the part of the frontline service provider – such as education – tend to be more difficult to monitor than those which do not have one or both of these characteristics.

The state
Politicians Policymakers

Comparation Comparation

Citizens/clients
Coalitions/inclusion
Nonpoor Poor

The state
Politicians Policymakers

Comparation

Comparation

Short route
Providers

Management
Frontline Organizations

Services

Figure 8.1: Accountability Relationships in Public Service Delivery

Source: World Bank, 2004c, Table 3.2, p. 49.

- 8.11 This framework implies that there is often scope to improve public service delivery by enhancing the accountability of service providers directly to clients (including the poor), i.e. the "short route" of accountability. In the context of Afghanistan, the long route of accountability also is very important as it can help build citizens' loyalty to the Government (Chapter 4).
- 8.12 This conceptual framework also sheds light on the financing of public services. The financial flows are similar to the accountability arrows in Figure 8.1 i.e. payments from clients to service providers (cost recovery); from citizens to government (taxes and levies); and from government to service provider (subsidies or, if the service is provided by a government department, budget expenditures). Financing is critical for long-term sustainability of social service delivery. In the case of elementary education, and only to a slightly lesser extent for basic health services, cost recovery (discussed in Chapter 4) is not an option due to the intended poverty impact of the services (and major externalities in the case of immunization and certain communicable disease programs). However, community contributions, e.g. to construction or maintenance of rural school buildings, can be pursued both on grounds of financial cost-effectiveness and to promote community ownership of the service. In any case, it is essential to program adequate budget allocations for recurrent expenditures in social sectors, especially the non-salary portion which is chronically neglected in many countries (see Chapter 4).

KEY ISSUES FOR AFGHANISTAN

- 8.13 This framework helps in understanding the key issues that affect basic social services in Afghanistan and lead to gaps and quality problems in service delivery. These include overall human and financial resource constraints, institutional weaknesses, inadequate financing mechanisms, and weak accountability relationships.
- 8.14 <u>Limited human resource capacity in Afghanistan</u>. While constraints are most salient in the public sector due to low salaries and loss of professionals during the war, Afghanistan overall is very short of educated, skilled, and professional human resources, reflecting the breakdown of the education system and other effects of conflict. Competition among different actors (Government, NGOs, private sector, international agencies) for this very limited pool tends to bid

up wages without eliciting additional supply from domestic sources (see Chapter 4 on the "second civil service"). Capacity constraints affect both the state and providers and are especially severe at management levels. There is also a very serious gender imbalance, reflecting mainly the disproportionately low supply of educated women, aggravated by the Taliban's dismissal of the bulk of female civil servants, many of whom have not returned.

- 8.15 Financial resources and sustainability issues. Social services have been starved of funds for a long time, and domestic fiscal resources are still much lower than in other countries despite recent revenue mobilization efforts (see Chapter 4). This situation is expected to improve, but demands on limited domestic revenues will continue to be large and growing, necessitating difficult trade-offs.
- 8.16 De jure highly centralized government service delivery structures and mind-sets. The existing system in Afghanistan is based on the view that the State itself has to deliver services. Management of service delivery and policymaking are combined within the same central ministries. The first instinct when Afghanistan emerged from conflict, in the government bureaucracy but also among many others, was to restore centralized government service delivery, without consideration of the implications, costs, and sustainability of this approach in the context of the required quantum leap in the coverage of public services. Moreover, the geographic and bureaucratic "distance" between frontline service delivery personnel and departmental management in Kabul is often very great, so the managerial relationship tends to be weak and easily can break down altogether. The lack of separation of service delivery management from government policymaking also makes it more difficult for the Government to hold service delivery organizations accountable for their work, and leads to patronage which detracts from the necessary focus on service delivery.
- 8.17 <u>De facto local political control</u>. In many areas, the national government has relatively weak control in practice (Chapter 4). This reflects difficulties in communicating between Kabul and provinces (poor security, lack of roads and telecommunications), as well as a tendency on the part of the center to neglect liaison with the provinces, lack of availability of approved non-salary budget allocations, and delays in salary payments to provincial officials. The weakness of central authority also reflects the political power structure in particular the "capture" of some provincial administrations by regional powerbrokers. In general, local powers have very limited direct accountability to the clients, and therefore local control does not lead to better service delivery. In particular women tend to be completely excluded from political influence at the local level, and have only a limited presence at national level.
- 8.18 <u>Lack of information and monitoring</u>. Information flows can promote accountability and better service delivery. However, good information on service delivery was not generated in the past but rather bureaucratic reporting within the government hierarchy. Even these information flows to a large extent broke down during the conflict. While the reporting system from government service providers to government policymakers (and then onward to citizens) can be difficult to make work well, there are ways to promote information flows between service providers and clients in support of the short route of accountability.
- 8.19 <u>Disconnect with households and communities</u>. The centralized service delivery entities did not interact closely with the people and communities they were intended to serve. The approach was top-down and one-size-fits-all, with little client feedback or provider responsiveness to client needs and preferences. "Client power," the short route of accountability, was very weak as a result. While such an approach may not have worked too badly in urban areas prior to the war, its shortcomings are obvious in trying to scale up and expand coverage

throughout a far-flung country with difficult logistics and communications, particularly in view of the high expectations among the rural population as a result of their contacts with NGOs.

- 8.20 <u>Sustainability issues related to heavy reliance on donor funding.</u>² Most funding for social service delivery in Afghanistan today comes from external assistance. In addition to the need for domestic resource mobilization to replace donor funding over time (see Chapter 4), there are concerns that the heavy reliance on external assistance in the short run will:
- i. Build in higher costs of delivery that will turn out to be unsustainable in the long term when donor funding tapers off and the burden has to be taken up by domestic resources.
- ii. Entrench parallel networks and capacity that will prove difficult to integrate into national programs and delivery mechanisms.
- iii. Postpone and render more difficult the hard trade-offs that need to be made in the interest of cost-effective service delivery in a fiscally constrained environment.

C. IMPROVING BASIC SOCIAL SERVICE DELIVERY IN KEY SECTORS

- 8.21 From a medium-term perspective, getting institutional relationships and incentives for different actors right so there is meaningful accountability will be critical for effective social service delivery in Afghanistan. This is true despite the imperative to respond to enormous problems of narrow coverage, problematic quality, insufficient human resource capacity, and limited funding. In sectors where there has already been a significant degree of success in expanding coverage of services (e.g. primary education), addressing institutional and policy issues is all the more urgent because they will be a major determinant of service quality, whether people continue to utilize the services or drop out, sustainability, etc. Where the expansion of service delivery has not yet gotten very far, it is important to build in considerations of institutional relationships, incentives, and accountability from the start. Box 8.1 has examples of options for improving service delivery, grouped in five general categories improving management, strengthening accountability, better use of information, financial incentives and fiscal sustainability, and donor engagement. The focus is on doable options in the Afghan context which do not entail drastic changes in the structure of government.
- 8.22 The remainder of this chapter discusses selected social services including elementary education, basic public health services, and urban water supply and sanitation. There are major capacity and investment requirements in each sector, as well as recurrent expenditure needs, all of which are discussed in *Securing Afghanistan's Future*. Here the focus will be on the institutional, policy, and financing arrangements that will help enable the resources and capacity in these sectors to work effectively in delivering services, especially to the poor.

ELEMENTARY EDUCATION

8.23 Sector situation and key issues. Great success has been achieved in bringing primary school enrollments (including for girls) up to unprecedented levels not seen before in the history of Afghanistan (Figure 8.2). Over four million children are now in school, one-third of them girls, but this still represents only a little more than half of school-age children and 40% of girls. Moreover, these figures hide dramatic regional disparities, with girls representing less than 15% of total enrollment in nine provinces in the east and south. Besides gender disparities, such figures also reflect the persistent huge urban-rural disparity. The challenge will be to sustain and further expand enrollments and progress toward universal primary education, in line with the

²These concerns relate especially to external assistance outside budget channels and without transparent cost control incentives such as competitive contracting. Recent Government initiatives try to address many of these issues.

national objective of reaching 100% gross primary school enrollment (including for girls) by 2015 (see Table 8.1). A critical prerequisite both to keep children in school, notably girls who have higher drop-out rates than boys, and to further expand enrollment is adequate content and quality of education, which are in urgent need of improvement.

Box 8.1: Examples of Approaches to Improving Social Service Delivery in Afghanistan Improving Management

- 1. De-concentration within the government departments responsible for overseeing service delivery, i.e. enhancing the role of provincial and district government officials. Local governments as they build capacity will be in a better position to oversee and monitor front-line providers, which is impossible to do effectively from the center.
- 2. Enhancing the management role and autonomy of service provision facilities where appropriate, e.g. in the case of hospitals and educational institutions. This will permit the managers of these facilities to act more like managers as opposed to bureaucrats in a long chain of administrative hierarchy.

Strengthening Accountability

- 1. Clients (individually or through their communities) monitoring local service delivery facilities and providing feedback on their performance. This needs to be built into programs.
- 2. Organizing service-specific beneficiary groups to provide monitoring and feedback, e.g. parents' associations in the case of elementary schools, transport associations in the case of roads, water or power user groups, etc.
- 3. Giving the Community Development Councils that are part of the National Solidarity Program a broader role in monitoring local service delivery and giving voice to communities' concerns and priorities.
- 4. Ensure female beneficiary involvement in monitoring and feedback on service delivery, particularly in the health, education, and water supply and sanitation sectors.

Using Information to Improve Management and Strengthen Accountability

- Radio
- 2. Posting resource allocations, which was done in the Kabul University Block Grant project, supported by IDA.
- 3. Use of local languages to improve outreach to clients/beneficiaries, especially women.

Financial Incentives and Fiscal Sustainability

- 1. Pushing out the non-salary budget so that provincial and district governments can function, with further installments contingent on proper accounting and reporting of initial installments. The Government is planning to implement such a mechanism in the current financial year (1383).
- 2. Modest enhancement of spending discretion (within the budget) at lower levels of government administration.
- 3. Maintaining a hard budget constraint for lower levels of administration through observance of budget allocations and standards (with flexibility for reallocations within categories as noted above).

Donor Engagement

- 1. Move assistance through the government budget, thereby strengthening budget accountability channels.
- 2. Reinforce service providers' domestic accountability relationships and avoid trying to duplicate them.
- 3. Maximize consistency of approaches across donors.
- 4. Coordinate TA and build domestic capacity, avoid "enclave" approaches.
- 8.24 Obstacles to expansion of education and better quality include (i) constraints on numbers and skill levels of teachers, particularly in under-served rural areas where it is difficult to deploy female teachers; (ii) poor or non-existent school infrastructure, with many classes held in tents; (iii) outdated curricula including in their portrayal of gender roles and shortages of teaching materials; (iv) a variety of constraints affecting access to education in remote areas and especially for girls, such as distance, lack of security, and lack of toilets at schools; (v) low retention rates especially for girls; and (vi) financial resource constraints.
- 8.25 Organizational structure for service delivery. Education, before the war and recently, has been delivered mainly through a highly centralized government apparatus in the Ministry of Education. As noted recently: "Almost all key decisions are made in Kabul. Even the provincial and district offices have very limited decision-making authority...With few exceptions, a culture of dependency on the center pervades the education sector in Afghanistan" (Evans et al, 2004b, p.116). Another prominent feature has been the past emphasis of the Ministry of Education on its role as primary, even sole provider of educational services and inputs, including school construction and textbook production. This approach is beginning to change for non-educational activities. But overall, unlike in the case of other post-conflict countries where the collapse of the

state and of government-provided education led quickly to local and community-based schooling, in Afghanistan the main thrust has been to revive and expand the centralized government system. Given experience, the ability of this approach to deliver the coverage, quality, and sustainability needed in order to achieve universal primary education in Afghan conditions is questionable.

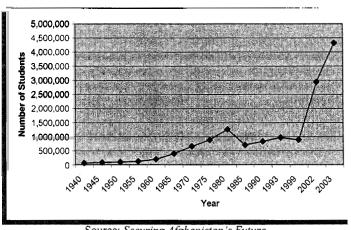


Figure 8.2: Education Enrollment Figures

Source: Securing Afghanistan's Future.

- The Government's vision is good-quality education for all, 8.26 Government strategy. regardless of gender, ethnicity, language, religion, or location. This objective, which amounts to achieving the MDGs for Education, has been translated into a development program emphasizing (i) teacher development (increasing the numbers of teachers and improving their qualifications); (ii) infrastructure investments (school repairs and construction); (iii) curriculum and textbook development and provision; and (iv) special measures to increase and maintain enrollment of girls. Deployment of more male and female teachers in rural areas is of particular importance.
- Improving service delivery. The Government recognizes that modifications in the 8.27 traditional centralized, government dominated approach to providing education will be required: "The goal is to gradually put in place systems of mutual accountability between levels of government and communities for ensuring well performing schools. An accompanying goal is to incrementally delegate greater decision making and spending authority to districts, communities and schools" (SAF report, Education Annex). This implies several concrete reform directions:
- Getting the Ministry of Education at the central level out of direct provision of education 1. and production of inputs, and focusing on its role of policymaking, regulating and monitoring service delivery, facilitating others' work, and contracting for goods/services.
- Delegating (de-concentrating) decision making authority and management roles vis-à-vis 11. schools and teachers to provincial and district levels of government, which will entail building the capacity of Provincial Education Departments and District officials.
- iii. Giving schools more flexibility in day-to-day management and authority over non-wage O&M resources at the school level.
- Involving communities (parents' associations or Community Development Councils) in iv. monitoring and overseeing schools and holding them accountable for performance. A special effort to involve mothers in parents' association could positively impact on girls' enrollment and retention. Innovations like community contracting of NGO education providers are being tried out.

- v. Greater roles for schools and communities will not work unless the Government delivers on its obligations. This means paying salaries on time, providing funds for non-wage O&M, providing necessary teaching materials, etc.
- vi. Better information flows at the local level also will be very important.

BASIC HEALTH SERVICES

- Sector situation and key issues. Afghanistan's health indicators are among the worst in 8.28 the world with large gender gaps – under-five mortality rate of 172, infant mortality rate of 115, and estimated maternal mortality rate of 16 (all per 1,000 live births); rate of chronic malnutrition (moderate or severe stunting) around 50%; and very high rates of disability due to polio, cerebral palsy, and conflict (including landmines). Recent surveys have revealed that almost half of all deaths among women of reproductive age are a result of pregnancy and childbirth - and that more than three-quarters of these deaths are preventable. Among children diarrhea, acute respiratory infections, and vaccine preventable illnesses likely account for 60% of deaths, and among adults tuberculosis results in an estimated 15,000 deaths per year, with 70% of detected cases being among women. Life expectancy is estimated at 43 years. Only something like 40% of the population is in the coverage areas of basic health facilities, and moreover these are inadequately staffed with female health personnel in particularly short supply. With the prevalent reluctance of women to seek medical assistance from male health workers, the lack of female staff greatly obstructs women's use of health facilities. Only 9% of rural households surveyed in 2003 reported a health facility in their village (Table 8.2), although it is possible that a larger percentage may have had a health facility in the locality. While immunization coverage has expanded including for measles and polio (only seven confirmed polio cases reported in 2003), routine immunization coverage (DPT3) is estimated to be only 30%.
- 8.29 Key issues include, in addition to financial resource constraints, (i) inadequate numbers of skilled health staff in rural areas, particularly women; (ii) lack of managerial capacity especially at provincial level; and (iii) managerial and organizational structures that do not provide incentives or accountability for results. Many health professionals (doctors, nurses, technicians, immunizers, etc.) get incentive payments or "top-ups" from NGOs and donor agencies. While helping retain such staff, these payments, especially their ad-hoc nature, raise concerns about sustainability and also that staff may become more responsive to their financiers than to the Government. Planned standardization of top-ups should help reduce this latter tendency.
- 8.30 Organizational structure for service delivery. In the pre-war period the Health sector had a centralized mode of government service delivery management similar to that of Education. There have been significant changes during the conflict and more recently, however. Government health services were gravely affected by conflict, flight of talent, and lack of funding. In the 1990s, NGOs using humanitarian funding came on the scene and provided modest levels of service in some areas. They also became the repository of most of the remaining professional capacity in the Afghan health sector, through employment of these professionals or through top-ups for those who remained in government service. This pattern of NGO and NGO-supported service delivery has continued since 2001, as has the heavy reliance on donor funding.
- 8.31 Government strategy. With the ultimate objective of improving health outcomes for all Afghans and achieving corresponding progress toward health MDGs, the Government has developed a Basic Package of Health Services (BPHS), including maternal and newborn health, child health and immunization, public nutrition, and communicable disease control. The goal is to deliver the BPHS to 90% of the population within seven years and 95% within 12 years. In

addition, the Government will continue to strengthen vertical programs to achieve blanket coverage of simple yet effective interventions such as salt iodization, polio, measles, and tetanus immunization, and vitamin A distribution. The Government intends to ensure that every health facility in the country has sufficient female staff, and that all staff are properly trained and independently certified to have the required skills and knowledge. Finally, organizational and managerial reforms to improve health service delivery will be implemented and management capacity built up within the Government, particularly at the provincial level. The Government is pursuing different ways of generating incentives and accountability for results, including working with the private sector and NGOs. One example is Performance-Based Partnership Agreements (PPAs), whereby service providers are contracted on a competitive basis to deliver the BPHS in a province, with per-capita cost an important consideration and independent monitoring of performance. So far PPAs are in effect for seven provinces.

Improving service delivery. The PPA approach has potential to provide an appropriate accountability relationship between Government and service providers, with incentives for costeffective service provision. The Government is keeping its options open as to whether this will be the dominant mode of delivery of basic health services or whether the government service delivery network will be rebuilt, depending on experience with different modes of service delivery. Irrespective of this choice, strengthening the management and oversight capacity of provincial health departments, part of the reform plan, will be critical for success. Options for enhancing the role of service recipients and communities in promoting accountability of service providers for results also should be explored. Special efforts should be made to involve female service recipients, as women and children comprise by far the largest number of potential health beneficiaries. This is particularly important for non-standardized services provided to individuals at basic health facilities. Options for augmenting outreach, for example training for traditional birth attendants, could be explored. Some health services lend themselves to standardized delivery to easily identified target groups (e.g. children), with effective top-down monitoring. Examples include immunization, vitamin A supplementation, certain types of screening, etc., which are handled through vertical programs in many countries including Afghanistan.

URBAN WATER SUPPLY AND SANITATION

- 8.33 Sector situation. The proportion of Afghanistan's urban population that has access to modern water supply systems is estimated at less than 20%, the lowest in the world. This reflects minimal investment in urban water supply and sanitation (WSS) for decades and running down of systems through damage and lack of maintenance, aggravated by sharp increases in urban population in recent years. A large majority of urban residents draws water from wells or traditional canals and streams, which is at great risk of contamination from sewage and other pollutants. (According to recent surveys, 50-70% of the tube wells tested in Kabul were unsafe.) The situation with respect to sanitation is even worse, with virtually none of the urban population served by modern sewerage systems, and much solid waste not collected or properly disposed of. There are serious adverse implications for health and risk of epidemics. Continuing rapid urbanization and massive building (re)construction in urban areas (which generates large amounts of rubble and debris) further aggravate the crisis of urban sanitation.
- 8.34 <u>Organizational structure for service delivery</u>. The Central Authority for Water Supply and Sewerage (CAWSS) is responsible for urban water supply and piped sewerage. It was previously part of the Ministry of Public Works but is now under the Ministry of Urban Development and Housing. CAWSS was established in 1978 as a quasi-autonomous government-owned company, but its present legal status is not clear and it has not been operated on a commercial basis. CAWSS manages the water supply system in Kabul and has networks in

- 12 other cities. Communications and other difficulties during the conflict gave rise to de-facto regional management of urban water supply in several parts of the country. Solid waste collection and disposal is the responsibility of municipal governments.
- 8.35 <u>Key sector issues</u>. Beyond severely limited coverage, poor quality of supply, and major funding requirements, the urban WSS sector faces difficult institutional and policy issues: (1) lack of institutional capacity for sector policymaking; (2) lack of a clear legal and regulatory framework; (3) grossly insufficient cost-recovery in relation to O&M requirements for example in Kabul the ratio is about 15% and lack of a tariff policy including subsidy mechanisms; and (4) over-centralization of CAWSS formal responsibilities with respect to cities other than Kabul.
- 8.36 Government strategy. The Government's short-run strategy has been to focus on rehabilitation and revival of existing water supply and sanitation services while initiating capacity building, institutional strengthening, and developing plans for system expansion. It is recognized that as the system is restored and expanded, managerial and technical capacity will need to be sharply augmented to run operations. The Government has also initiated increases in user charges it is estimated that the O&M costs of running the rehabilitated and expanded urban water supply system over the next seven years will be some US\$65 million, and the funding of these expenditures needs to be put on a sustainable basis.
- 8.37 <u>Improving service delivery</u>. The large investments required for WSS need to be complemented by institutional and policy changes to ensure actual delivery of services, adequate quality, and financial sustainability. Donor support for urban WSS cannot be expected to continue indefinitely, and budgetary resources also will be constrained, so sustainable sources of financing for O&M and eventually for investments need to be found. The following actions would enhance incentives for good service delivery by strengthening accountability:
- i. Corporatization of CAWSS so that it can be run on an autonomous, commercial basis.
- ii. Establishment of autonomous, commercially-oriented water supply entities in other cities, in a gradual, phased manner as their capacity and operations expand.
- iii. Phased decentralization of government oversight of urban WSS to municipalities, while getting the central government out of direct involvement in operations.
- iv. Increasing reliance on cost recovery, which will promote financial sustainability, encourage a more commercial orientation on the part of the provider, contain demand, and give users more of an incentive to hold providers accountable.
- v. Ensuring convenient access to safe water for the urban poor, through well-located and well-maintained standpipes.
- 8.38 Solid waste disposal is a municipal function and presents different issues. Contracting out of garbage collection and disposal functions is already occurring and can be expanded, with municipal governments playing a monitoring and regulatory role. There is scope for greater community participation in and monitoring of solid waste disposal, to enhance accountability. Water supply, sanitation, and solid waste disposal all require strategies which specifically address and involve the female members of communities and households, with women and children in urban and rural areas being the primary water collectors. Community participation in sanitation and solid waste disposal would also need to focus on women in particular.

CONCLUSIONS

8.39 The above discussion highlights that each sector has its own specific characteristics which influence and constrain choices with respect to institutional relationships and accountability mechanisms. Table 8.3 below brings out some of the key dimensions of variation.

In sectors where there is relatively more emphasis on the "long route" of accountability, the contractual relationship or other arrangements between Government and service provider are of great importance. On the other hand, the mechanisms for client participation and monitoring vis-à-vis service providers are important for strengthening the "short route" of accountability, and to be effective will require female involvement at community level. In both cases service delivery units need to be given greater scope and capacity to manage themselves, within an appropriate accountability framework. Finally, the desirable level of government oversight is at the subnational level rather than in the central government. However, where contractual arrangements are being used to strengthen the long route of accountability (e.g. for basic public health services), national government oversight of contracting is required in the case of provinces that have been "captured" by local interests and are not responsive to Government guidance.

Table 8.3: Institutions and Accountability in Selected Services in Afghanistan				
	Public Service			
	Elementary Education	Basic Health Services	Water Supply and Sanitation	Solid Waste Disposal
Main type of service provider	Government	Non-profit organizations	Public sector corporations	Private contractors
Main direction of accountability reforms	Short Route	Long Route	Long Route	Short Route
Desirable level of government oversight	Province	Provincial oversight of contracts (*)	Municipality	Municipality
Government – service provider relationship	Supervision and management	Competitive contracting	Regulatory	Contractual/ Regulatory
Role of cost recovery	No	No (minimal fees to ration demand)	Yes (with lifeline tariffs for poor)	Yes

^(*) With central government contracting for "autonomous provinces" (chapter 3).

9. ASSISTING THE POOR AND VULNERABLE

- 9.01 A very large number of Afghanistan's people are poor by any reasonable definition (see Chapter 2), and some are extremely poor. Afghan households have been severely affected by drought, political and security instability, conflict, and natural disasters. These shocks have often led to deepening poverty or have reduced chances of escaping poverty. Furthermore, even non-poor households have experienced and continue to face multiple shocks, and are also vulnerable to fall into poverty as they deplete their assets physical, human, social, and financial to help smooth consumption. Divesting or mortgaging assets simply to survive, and also foregoing the building of assets (such as education), can have adverse implications for future productivity and broad-based economic growth, which are essential for sustained poverty reduction.
- 9.02 Yet the people of Afghanistan are not on the brink of starvation, nor have they been in recent history, due mainly to widespread personal and private initiative. Afghans are a resourceful, resilient, creative, opportunity-seeking, and entrepreneurial people (as witnessed by the high incidence of labor migration, entrepreneurial activity wherever they are located, trading networks, and remittances). Their achievements in the face of adversity are noteworthy.
- 9.03 Building on the analysis of poverty in Chapter 2 and drawing primarily on the Government/World Bank report *Poverty, Vulnerability, and Social Protection in Afghanistan* (forthcoming), this chapter focuses on issues and options related to social protection i.e. the best way to help those among the poor who are least well-equipped and least likely to benefit directly and immediately from a growing economy (Chapter 1). Social protection is also intimately related to the capacity of the state (Chapter 4) and its delivery of services to the people (Chapter 8). Section A discusses the characteristics of the poor and vulnerable key target groups, how people are coping through traditional mechanisms and private initiative, and the implications of these coping mechanisms. Section B assesses the Government's present approach and social protection programs. Section C puts forward key elements of a broad-based, effective, and sustainable social protection policy, which the Government is developing.

A. POVERTY, VULNERABILITY, AND COPING MECHANISMS

POVERTY AND VULNERABILITY IN AFGHANISTAN

- 9.04 Building on the NRVA and what is known about urban areas (see also Chapter 2), the following broad characterization of the population in terms of poverty and vulnerability seems appropriate. Around one fifth of rural households (i.e. the lowest quintile) appear to be extremely poor. Roughly 50-60% of rural households (i.e. the middle three quintiles) are doing a little better, but many are still poor and vulnerable to falling deeper into poverty. The remaining households, the top quintile, while generally better off, in some cases do remain at risk of becoming poor in the event of being hit by shocks. It appears that the profile of the urban population is broadly similar. The essential characteristics of the three population groups, based on the NRVA data, are presented below and in more detail in Table 9.1.
- i. The extreme poor, who are food insecure all year round, and whose diet is primarily cereals, roots, and edible oil. These are often landless or very land-poor households, whose primary asset is their human capital and for whom wage employment (farm and non-farm, mainly informal sector) is central to their livelihood strategies. Some may enter into share-cropping arrangements with landowners, which provide access to land and sometimes credit but can be highly exploitative. In some cases the extreme poor actually reside in the homes of landowners and provide labor services in return for accommodations and/or food. Children are less likely to attend school and often make an

important income contribution. Households without members able to engage in gainful employment may have little choice but to depend on the charitable support of relatives and informal social networks. Extremely poor households are highly vulnerable to sickness and premature death but don't have the means to seek medical care when sick. They face volatile employment opportunities and are potentially at risk from fluctuating food prices. Years of shocks have eroded the asset base of these households, and they are reduced to daily survival strategies, living in a vicious cycle of indebtedness, very low wages, and exploitative relationships.

- The moderately poor and those vulnerable to poverty. These constitute the bulk of the ii. rural and urban population and despite many differences, have a similar propensity to move up and down the welfare ladder. These households tend to have the most diverse livelihood patterns, often engaging in half a dozen or more activities through the employment of different household members. They are engaged in agriculture (their own small landholdings as well as laboring for others), non-farm wage employment, and labor migration. Their diverse portfolios can serve well as a buffer against the impact of any one shock but at the same time limit the scope for major gains. These households generally manage to maintain adequate calorific intake although chronic malnutrition is common due to poor dietary diversity, high incidence of water-borne disease, and improper feeding practices of young children. Much of the time, they are able to manage risks and shocks without having to resort to extreme and degrading coping strategies. Welfare indicators for this category of households are better than for the extreme poor, but not by a large margin. The absence of schools, health facilities, potable water, electricity, and roads has an equally negative impact on the welfare of these households.
- iii. The better-off (relatively speaking). These households enjoy greater stability in their consumption and are more likely to be food secure, both in calorific and nutritional terms. Consumption smoothing is possible due to household involvement in higher-value activities and their ability to divest assets when needed, as evident during the 1999-2001 drought. These households are typically landowners (85%), having access to irrigation water, capital to buy the necessary inputs, and employing outside labor. However, nonfarm earnings (from wages or self-owned enterprises) still represent a more significant form of employment than farm management. Remittances from family members working abroad may add to household income and asset accumulation. Services that can be procured privately, such as electricity from a generator and health services from private providers, are enjoyed by the better-off households. But these households remain exposed to many of the same risks and vulnerabilities as other rural households.

9.05 Another way of identifying the poor and vulnerable is by specific characteristics, such as people with physical disabilities, female-headed households, the nomadic kuchi, IDPs, returning refugees, and households farming only rain-fed lands. The NRVA collected information related to such groups (summarized in Box 9.1). These patterns confirm that female-headed households, some households with disabled members, the landless, and those farming small plots dependent on rainfall are indeed among the poorest and most vulnerable in rural Afghanistan. These groups are also less capable of protecting themselves against adverse shocks and are more likely to remain trapped in extreme poverty. While this is not an exhaustive list – there are, for example, extremely poor urban households and perhaps significant vulnerable elements within the Kuchi population – designing appropriate mechanisms to allow such groups to increase their income generating potential wherever possible and considering direct transfers as a measure of last resort are called for as an important policy direction. However, returned refugees appear not to be necessarily poorer or more vulnerable than other households.

		The moderately poor or	
	The extreme poor	those at risk of becoming poorer	The better off
Share in NRVA sample (%)	+/-20	50-60	20-30
Adequate calorific intake	No	Yes	Yes
Problems meeting food needs year round	Yes	Sometimes	Rarely
Share of cereals (wheat) in diet (%)	70	60	50
Approximate % of hhs formally headed by women	13	6-7	4
Approximate % of households with literate hh head	18	24	32
Incidence of disability (% households)	22	12	9
Land ownership	High incidence of landlessness (40%); some sharecropping.	Some landlessness (20-25%), some with land (including irrigated)	Mostly landowners of irrigated land; engage sharecroppers
Role of poppy	Grow own and provide labor to others	Grow own and provide labor to others	Grow, employ laborers
Employment patterns	On- and non farm unskilled labor, daily waged.	Waged labor as well as self-employed (farm and non farm)	Self-employed farming & business, and regular wage based employment (some public sector)
Labor migration	Some, both domestic and abroad, but mainly reliant on short term opportunistic movements within provincial locality	Most prevalent, domestic and abroad	Some, predominantly abroad
Access to electricity (% households)	11	14	25
Access to potable water, modern sanitation	Rare	Rare	Rare
Access to primary school (within village)	About 50% of households	About 50% of households	About 50% of households
Use of health provider when sick	Occasionally, most likely traditional healer, rarely health center or private doctor	Occasionally, most often traditional healer and health center but private doctor for some	Often (but not always), most likely to use private doctor but also traditional healer
Coping strategies – what households do when a "shock" occurs	Reduce food intake, opt for cheaper calories; informal networks for food and credit; migration; poppy labor	Reduce food intake, opt for cheaper calories; mortgage and sale of assets; informal credit; migration; poppy cultivation	Reduce quality of diet, reduce other expenditures. Sale of assets, poppy cultivation
Approximate number of people (based on very rough estimate of total rural population)	3.5 million	10.5 million	3.5 million

Source: NRVA, 2003

9.06 With respect to the geographical location of the poorest and most vulnerable, insights from the NRVA and other information sources suggest that there may be some regional variation,

such as a greater concentration of the extreme poor in the west and north-west of the country, and less poverty in the north-east. However, there is significant heterogeneity in household welfare both within communities and across communities throughout the country. This poses a particular challenge for any form of geographical program targeting. By contrast, in urban areas location of residential area (insofar as it conditions employment opportunities, services, access to shelter, environmental, and sanitary conditions etc.) is an important factor in identifying the poor and vulnerable. Stability of income source, social capital, and status of housing (owned or rented) are other proxy indicators of urban poverty/vulnerability.

Box 9.1: Situation of Specific Vulnerable Groups

Returned refugees and IDPs have a slightly higher incidence of poverty compared to the overall NRVA sample, and the calorie intake gap is slightly higher, but all other indicators for this group are similar to the rural average. In fact, it is slightly better off in terms of land ownership, access to irrigated land, and literacy of household heads. Data on refugees and IDPs who have returned to urban locations rather than to their original rural homes (the majority) further confirm that these households are no worse off than others. Many returnees arrive with assets, including education and skills, existing social networks, and able-bodied men, and are well positioned to engage in economic activity and benefit from a growing economy.

Households with disabled people are visibly among the poorest along a number of dimensions: they have higher poverty rates and food gaps than average, and less land ownership and access to irrigated land. There is also a higher incidence of female headed households in this category. However, by no means are all households with disabled people poor. Depending upon the severity of the disability, how this impacts on both the individual as well as the household as a larger entity, the activities of non-disabled household members, and existing household assets including social capital, there is considerable variation in household well-being.

Female-headed households have the highest incidence of poverty of all vulnerable categories. They also have a high calorie intake gap (though the gap is less than for some other categories), suggesting that perhaps these households do better than some in meeting basic food requirement. This may well reflect targeting of female headed households in humanitarian programs as well as intra-community charitable arrangements. Female headed households also have a higher than average presence of disabled members. They are more likely to be landless, do not have access to irrigated land, and have lower ownership of other assets, such as livestock. Female headed households tend to have (i) restricted mobility outside the domestic compound and (ii) restricted formal entitlements/control with regard to productive assets.

Landless households have a high incidence of poverty, a very high calorie intake gap, and the lowest average daily calorie intake, suggesting a significant food insecurity problem. Owning no land (often the result of having to sell during the drought years) and little livestock, they are much more dependent on agricultural and non-agricultural labor, which are low-paid and precarious. A higher than average proportion of landless households are female headed (15%, nearly double the ratio for the sample as a whole), which may reflect the loss of formal asset entitlements by women to male relatives, after the loss of a husband.

Households farming only rainfed lands have the second highest poverty rate, although their food consumption patterns are about average. This may reflect significant livestock holdings for these households and extensive engagement in share-cropping and/or agricultural and non agricultural labor. Households residing in rainfed zones are more likely to be female headed and to contain disabled persons.

9.07 Less is known about poverty and vulnerability in urban Afghanistan, but urban poverty is clearly as much a multi-dimensional phenomenon as rural poverty. The urban poor suffer from similar deprivations as their rural counterparts, such as lack of access to employment, adequate housing, and services. Personal security appears to be a greater concern in urban areas than in rural areas, although this could also be a reflection of the more qualitative assessments and enhanced intra-household research with urban communities. The nationwide 2003 Multiple Indicator Cluster Survey (MICS, UNICEF, 2003) collected information in both rural and urban areas and provides some interesting comparisons (shown in Table 2.1). The data show significant levels of poverty and vulnerability in both urban and rural Afghanistan. For several indicators, mainly relating to access to basic services, such as birth delivery in health facility, literacy and school enrollment (particularly for girls), access to safe drinking water and sanitation facilities, the situation in urban areas is slightly better than in the rural areas. While infant and child mortality rates not surprisingly are around 20% lower in urban areas than in rural areas, there is

no significant variation as between urban and rural areas in diarrhea prevalence, the proportion of disabled children, the incidence of child labor, orphans, and fertility rates.

TRADITIONAL SAFETY NETS: HOW WELL ARE THEY FARING?

9.08 As noted above, the remarkable resilience, responsiveness, and strength of the Afghan people is confirmed by the absence of any large-scale famine in the face of adverse circumstances over the last twenty five years. This would appear to be borne out by nutritional data from different parts of the country.¹ A key contributing factor is undoubtedly the diversity of economic activities across Afghanistan, within communities and even within most households, facilitating a wide range of private and informal risk management instruments, utilized by Afghans in the face of adversity.² Undoubtedly the rich fabric of community-based networks and institutions has also played a significant role in supporting households and individuals.

9.09 When faced with a multitude of risks and shocks, rural households in Afghanistan have for decades relied mostly on informal and private risk management instruments. During the drought of 1999–2001, the worst drought in living memory, households adopted a number of *ex post* risk management strategies. These included the sale of assets (livestock, land, farm tools, and in the most extreme cases family members e.g. under-age child marriage), generation of additional household incomes through migration strategies, increased reliance on the labor of women and children, employment with local militias, and informal credit (both in cash and in kind). As reported in the NRVA, almost 40% of the rural households affected by drought reduced food consumption, another 25% decreased overall expenditure, 17% sold assets (such as livestock), while 9% relied on informal coping instruments (such as borrowing from family and friends). Similar patterns emerge in response to other shocks, such as health shocks.

9.10 While preventing starvation, the majority of the coping strategies employed by rural households have long-run adverse implications. Particularly when utilized by poorer households, decreasing food consumption lowers productivity in the short run and in the longer run has adverse health/nutritional consequences among children. Similarly, while asset depletion may be an appropriate smoothing mechanism for households that are relatively rich in assets, this may have major adverse implications for the ability of poorer households to generate income in the future. In addition to food consumption reductions, poorer households may have to rely on support from family and friends in the form of informal borrowing or transfers. This is frequently reported by rural households as a potentially damaging dis-investment in social capital and can incur a significant burden for household members (and may give rise to increased personal and psychological insecurity).

9.11 Opium poppy cultivation, and associated wage labor involving as many as 1.5-2 million people altogether, have emerged as a major mechanism helping poor rural households recover from the asset losses and other ill-effects of the drought. However, the burgeoning opium economy is profoundly damaging to state-building, security improvements, political

¹ While the nutritional situation in Afghanistan is characterized by very high prevalence of chronic malnutrition (stunting), estimated at 45–59%, levels of acute malnutrition (wasting) remain relatively low, estimated at 6–10%. While severe stunting often is associated with a high incidence of chronic poverty characterized by food insecurity and poor health etc., low wasting may imply less probability of nutritional deterioration as a result of rapid shocks.

² Applying of a postional account of the post of the

² Analysis of a particular economic crisis resulting from a blockade by the Taliban in 1997/98 combined with a severe winter and rising grain prices concludes that households averted famine by employing a range of complex livelihood strategies including sale of livestock, increased labor migration, growing indebtedness, use of social support mechanisms, and access to distress foods. The overall impact of this severe shock was heightened impoverishment for many households, but not outright famine (Semple, 1998).

normalization, and other critical components of national reconstruction (see Chapter 7). Moreover, many of the rural poor have become increasingly mired in opium-denominated debt.

9.12 While the most severe coping mechanisms such as child labor, indentured labor, and "sales" of daughters are less frequent in the NRVA sample, their utilization by some households reveals destitution and absolute lack of better risk management instruments. Such practices by all accounts continue, with tragic social consequences for children – a very vulnerable segment of the poor – and there are reports of sale or theft of children for organ transplant purposes as well. These extreme coping mechanisms which some of the poor are forced to resort to underline the critical importance of developing a broad-based social protection strategy focused on the extreme poor, to prevent such tragic outcomes.

B. GOVERNMENT STRATEGY AND PROGRAMS

THE LIVELIHOODS AND SOCIAL PROTECTION PROGRAM

- 9.13 As discussed earlier in this report, poverty reduction through broad-based economic growth is at the core of the National Development Framework (NDF). Investments in physical infrastructure (especially roads, water systems, and electricity), agriculture, securing land and property arrangements, creating a healthy business climate with access to skills and capital, good governance, health and education, will all be parts of a sound poverty reduction strategy.
- 9.14 The Livelihoods and Social Protection Public Investment Program (LSP PIP), part of the first pillar of the NDF, has been developed with a view to ensuring that the needs of poor and vulnerable people are addressed through both their direct (self-reliance) and indirect (targeted public transfers) inclusion in national development. The stated purpose of the LSP PIP is "to empower and support the poor and most vulnerable people in Afghanistan, thereby assisting individuals, households, and communities to better manage risks through both support to sustainable livelihood strategies and direct provision where people are unable to help themselves" (SAF, LSP Technical Annex). The budget for the LSP PIP outlined six sub-programs, each consisting of a coherent set of priority interventions, including many not directly implemented by the Government. The total investment budget for 1382 was US\$250 million, i.e. 14% of the National Development Budget. In addition, food aid programs (300,000 million tons of food) costing around US\$150 million were planned for the same period. Significant achievements of 1382 are highlighted in Table 9.2, including major progress in implementation of the National Emergency Employment Programme (NEEP), which generated more than eight million labor days of labor-intensive public works employment.

THE PERFORMANCE OF SAFETY NET PROGRAMS

- 9.15 The Government introduced its support for labor-intensive public works (LIPW) programs as part of the LSP PIP in 2002. These interventions, most notably NEEP, are generally designed to (i) generate additional employment opportunities in rural areas at a minimum wage, as a safety net to as many people and in as short a time as feasible; and (ii) rehabilitate Afghanistan's basic infrastructure (rural roads and irrigation channels).
- 9.16 In addition to several multi-agency "cash for work" initiatives, the largest single LIPW initiative, the NEEP, was operational by the time the NRVA was carried out in the summer of 2003. The NRVA collected information on participation in cash-based LIPW initiatives (lumping together NEEP with other programs), and separately for two other programs: (i) food for work and (ii) relief food aid. Food-for-work, like cash-for-work programs (including NEEP), is

designed with the dual objectives of creating rural infrastructure and providing short-term employment for some of the poor and vulnerable. Relief food aid, administered mainly by the World Food Program, has the objective of reaching food-insecure households. Further details on all three programs can be found in Box 9.2. The participation rates in these programs are quite high. More than one-third of rural households in the NRVA sample had participated in food-forwork in the year preceding the survey, almost 20% of households in cash-for-work programs (including NEEP), and 13% had received relief food aid.

Table 9.2: LSP Significant Achievements in 1382 (FY 2003/04)		
National Emergency Employment Program (NEEP)	The NEEP generated 8 million labour days through establishment of a nationwide employment based safety net for the construction of rural infrastructure (including 5000 km of rural roads) using mainly cash payments	
National Solidarity Program (NSP)	The NSP, Afghanistan's flagship intervention for community empowerment, provided resources through block grants for community managed small-scale reconstruction and development in rural areas, and promoted more participatory and inclusive decision making and governance at the village level. The target is to cover the country's approximately 20,000 villages over a four year period. As of May 2004, 4,600 village level community development councils had been elected, 3,400 village development councils completed and 2,350 sub-projects submitted to approval.	
Comprehensive Disabled Afghan's Program (CDAP) Community Based Rural Water Supply and Sanitation Program (CBRWSS) National Area Based Development Program (NABDP) Micro-Finance Support Facility in Afghanistan (MISFA)	The delivery of services to 30,000 disabled people in Herat, Farah, Kandahar, Ghazni, Mazar and Takhar. The construction of over 12,000 water points across the country with prioritisation given to areas where pressure on host communities resulting from returning refugees and IDPs has resulted in particularly acute needs for safe water and sanitation facilities. The formulation and implementation of immediate recovery and development projects in areas where the local economy has been particularly damaged, based on local resources and existing / historical skills and productive enterprises. The establishment of MISFA following a National Micro-Finance Workshop in February to provides funds for the competitive contracting of specialist professional agencies to sustainably deliver financial services to poor Afghans. As of May 2004 30,000 loans have been disbursed to clients (90% of whom are women) and the repayment rate is 98%.	

9.17 Turning to the participation of different categories of rural households (extreme poor, moderately poor – further subdivided into the middle three quintiles of the sample – and better-off), of the three programs only relief food aid appears to be highly progressive in targeting the extreme poor households (see Figure 9.1). Food for work appears to be modestly progressive, and LIPW (cash-for-work) programs are reaching only slightly more of the extreme poor than of the rest of the rural population. Moreover, many of the extremely poor households are excluded from these programs altogether. On the other hand, households in the "better-off" category participate in all three programs, especially cash-for-work programs. While it is possible that some of these people were less well-off at the time of participating in the program (the data refer

³ The payment of a monthly stipend to more than 250,000 war-related disabled persons and their families is an additional program on the operating budget of the government.

to the year preceding the survey) and may have been more eligible beneficiaries at that time, this seems unlikely. Indeed, insights gained from qualitative reviews of the LIPW programs suggest that at the community level the work is divided fairly evenly among all those in the community who are able to work.

9.18 Thus there is an issue of targeting, especially in LIPW programs, and a considerable share of the resources devoted to all three types of programs seem to be going to relatively betteroff rural households. These issues also relate to the objectives of the programs, in particular whether they are seen primarily as (i) social protection mechanisms to alleviate the situation of the extreme poor, (ii) programs designed to inject purchasing power (in the form of cash or food) more generally into the rural economy, e.g. in the face of a massive shock like a drought, or (iii) rural infrastructure programs to build or repair physical assets that are of use to the poor, such as rural roads and small-scale irrigation facilities. The balance between these different objectives affects the importance of targeting issues. Finally, in making comparisons between the three categories of programs, cost-effectiveness should be a primary consideration. For example, although as discussed above cash-for-work programs appear to be less well-targeted at the extreme poor, this would most probably be more than offset by the much higher overhead costs (especially food transport and handling costs) of food-for-work and relief food aid programs. Thus the total program costs required for LIPW programs to put a dollar into the hands of someone in the poorest 20% of the rural population might well be considerably less than in the case of the other two programs because of the much more reasonable overhead costs involved. even if food-for-work and especially relief food aid are somewhat better targeted at the poor.

Food for work Cash for work Relief food 40 40 40 33 30 26 30 30 30 21 21 20 įυ 20 20 20 12 10 10 0 Richer Poorer Richer Poorer ē ည

Figure 9.1: Program Participation by Quintile (%)

Note: Quintiles are based on per-capita food expenditure Source: NRVA, 2003.

9.19 In conclusion, additional information not collected in the NRVA is needed to fully evaluate these programs. The patterns outlined above, however, suggest that the programs are not proving very effective in reaching the poorest and most vulnerable. Steps need to be taken in order to improve targeting and selection criteria, and to help restructure and redesign some of the objectives and goals of existing and potential new programs. The detailed evaluation of one cashfor-work program (in Hazarajat, see Box 9.3) suggests some pointers for successful labor-intensive public works programs:

- i. **Seasonality** more activities in winter months when other income generating activities are fewer, with before winter and end winter payments (the most cash-needy times);
- ii. *Types of activities* activities which the extreme poor and vulnerable can help with (a particular challenge with regard to the inclusion of different groups of women and people with disabilities) and location of activities, in or near to the village;

- iii. **Duration of employment** long enough to provide a significant cash injection and provide a meaningful alternative to other less desirable short-term livelihood strategies;
- iv. *Create quality and durable infrastructure* this outcome should be considered as a more important objective of LIPW programs;
- v. *Mode of payment* preference for cash-for-work over food-for-work projects; and
- vi. **Support traditional distribution mechanisms** support communities to generate transfer instruments for less-able bodied households.

Box 9.2: Safety Net Programs

Labor Intensive Public Works Program (NEEP) (cash based): The total value of these initiatives, which were largely nationwide by March 2003, was estimated at over US\$130 million. Within provinces, the criteria for selection of project sites included areas of intense IDPs and returnee activity; drought-affected areas; areas severely affected by war; areas where existing NGO programs (often food-for-work) could be scaled up quickly; areas where few alternative employment opportunities existed; kuchi areas; and areas sufficiently stable and secure to be able to undertake works. Participation in the program was self-selected, predicated on the assumption that at a low wage of \$2/day only the poor and needy would want to participate. In practice, work was spread fairly evenly among all those who wanted work, typically a wide cross-section of any community. Over time, however, at \$2/day labor became scarce during the summer months while remaining plentiful during the winter months. Some barriers to participation of the extreme poor and vulnerable have been identified and include distance to project site, share-cropping and other arrangements binding labor to landlords, and traditional values vis-à-vis women's work.

Food for work/food for asset creation programs. These programs are similar to cash-for-work programs, except that payment is made in food commodities (wheat, flour, cooking oil). The main criterion for FFW targeting is areas of acute and very high food insecurity where households meet less than 50% of caloric requirements, as assessed by the WFP's vulnerability assessment methodology. Wages are set below casual labor rates so that FFW should be largely self-targeting and does not compete with other work. FFW activities involve community participation, allowing villagers, including women, to agree on projects to be supported and to determine who should participate. Food for work programs have been a feature of life in rural Afghanistan for many years.

Relief food aid, also under the umbrella of the WFP, consists of various programs to assist food-insecure households to meet basic food requirements, with particular attention to the most vulnerable (returning refugees, IDPs, malnourished children, TB patients). Major programs in 2002/03 included: (i) returning refugees – 150 kg of wheat per family provided at place of return, with follow-on support for three months; (ii) IDPs – support for both returning to their homes (150 kg of wheat) as well as those remaining in camps; (iii) vulnerable rural households – households living in FFW communities but unable to participate, such as widows, orphans, households headed by elderly or disabled person, and households without income earners (rations provided for five months per year); and (iv) Assistance to TB patients and their families, mainly women (food rations for eight months per year). In 2002/03, Food for Work and relief food aid combined covered around 10 million people.

C. TOWARD A BROAD-BASED, EFFECTIVE, SUSTAINABLE SOCIAL PROTECTION POLICY

- 9.20 The challenge for Afghanistan's social protection strategy lies in effectively reaching the poorest and most vulnerable people in the short run while supporting effective risk management for the broader population over the medium term, all at an acceptable, sustainable fiscal cost. Thus far, social protection has proven more effective in reaching the broad population, and programs that were intended for the extreme poor have not been as successful in reaching them directly. This is not an unusual outcome countries around the world that have much more institutional capacity than Afghanistan and better data on the poorest have great difficulty in reaching them through programs with low inclusion and exclusion errors (i.e. relatively few better-off people included in the programs, and relatively few of the poorest left out of them).
- 9.21 Many of the elements of good policy are already in place in Afghanistan's social protection strategy. These include favoring productive safety nets such as labor intensive public works and other labor-based activities over entitlement programs, strengthening livelihoods through skills development and micro-credit, and working with and through communities. In the immediate future the focus should be on ensuring that key programs are effectively implemented, with meaningful monitoring and evaluation providing insights for improved design. Above all,

the challenge is to increasingly move beyond a fragmented project-driven approach to a more systematic national program, effectively drawing on analysis of poverty and vulnerability and carefully monitoring the impacts of interventions on different groups. Implementation can remain dispersed and in the hands of NGOs, local communities, and private individuals, if transparently and competitively conducted within the national social protection framework.

- 9.22 Government policy will need to build on and complement private and informal livelihood strategies and self-protection arrangements, revitalizing and supporting informal risk management instruments. The emphasis should be on productive and inclusive programs that:
 - i. Focus on the extreme poor in both rural and urban areas, but create safety nets for them only as a last resort;
 - ii. Take a labor-based approach to investments in rural infrastructure wherever possible (NEEP);
 - iii. Operate through communities and empower communities to manage their own resources (NSP):
 - iv. Promote sustainable financial service delivery to the poor through micro-finance (Microfinance Support Facility of Afghanistan MISFA);
 - v. Promote sustainable provision of enterprise support (Business Development Services Program);
 - vi. Enhance the health of rural and urban communities (National Water Supply and Sanitation Program);
 - vii. Provide rural and urban communities with services and infrastructure; and
 - viii. Further develop emergency response interventions which are also important for risk management (National Disaster Risk Management Program).

Box 9.3: Lessons from Oxfam's Cash for Work Program in Hazarajat

Background: The Oxfam cash for work program was funded by ECHO at a project site where Oxfam had been present since 1991. The intervention was focused on livelihood protection over the winter period when employment opportunities are reduced and to ensure the prevention of damaging coping mechanisms such as distress migration. Cash-based transfers were chosen since food-based transfers were frequently re-distributed, were often not perceived as a development activity by communities for asset building, and to minimize the potential adverse impact on agricultural activities.

Targeting and Activities: Targeting mechanisms were facilitated through the introduction of Oxfam developed criteria but managed by communities to the extent possible. Where greater investment in shura/community participation had taken place, targeting problems were minimalized. Communities had clear ideas regarding the identification of the most vulnerable households including homeless; land less; small land owners; widows; and people with disabilities. Cash for work activities included: construction of water reservoirs and river protection walls, protection against erosion, safeguarding irrigation channels, tree planting, vegetative propagation, fodder collection, and planting. A women's embroidery project component was also introduced and Oxfam acknowledged that the identification of acceptable work for Hazara women was a challenge, given the inappropriateness of external manual labor. Traditional community safety nets instruments were reinforced through the contribution by participants of cash transfers to the non-able bodied.

Payment: Half of the cash payments were distributed before winter and the other half at the end of winter, which coincided with the communities' greatest need for cash. Wage levels were around \$2/day for unskilled and \$4 for skilled labor. Interestingly, although community representatives argued that other agencies were paying higher rates, local government supported the principle of greater self targeting through lower payments. Monitoring confirmed that participating households accessed 70 days work and around 90% of wages were spent on food, much of it stocks for the winter season. Market traders responded well with additional food supplies. Despite the existence of high debts, money was not spent on debt repayment.

Impact: The household impact of the intervention included increased purchasing power; prevention of migration and distress asset sales; and creation of new community assets. Communities appeared most interested in the overall and longer-term impact of the infrastructure on livelihoods (particularly when these were located within the local vicinity) rather than the more immediate impact of the cash receipts on household well being. The quality of outputs, design, materials etc. was very important.

- 9.23 Direct social transfers (cash, in-kind) will be limited to the extremely poor and vulnerable who are not able to participate in asset-creating, income-generating programs. These include disabled people with the more debilitating disabilities; poor female headed households; and destitute and displaced families (as identified in Chapter 2). The new National Vulnerability Program (NVP) will attempt to address the needs of these groups. However, the lack of formal institutions in Afghanistan, weak institutional capacity, and very limited fiscal resources, coupled with the fact that the extreme poor are scattered throughout a vast country with difficult physical access, mean that formal and market based options will be limited in the immediate future.
- 9.24 In conclusion, even if strong economic growth is sustained, the need for continued support for the extreme poor and most vulnerable groups in Afghanistan is clear. In many cases household assets of the poor have been depleted, employment opportunities remain limited, and land fragmentation and high population growth present challenges to both the rural and urban economy. The social protection strategy selected and associated national programs must be fiscally sustainable in the longer term. Hence continuing research on the nature of vulnerability, linking findings to enhanced targeting of programs, will be key to increasing the efficiency and effectiveness of limited resources in a difficult delivery climate. Moreover, an important aspect of enhancing budget execution in the area of social protection is increased institutional capacity for both public and not for profit organizations. Priority civil service reforms also are required in key central Ministries and sub-national departments responsible for social protection.

10. PRIORITIES FOR ACTION, CHALLENGES, PROSPECTS, AND RISKS

- 10.1 Afghanistan has come a long way since emerging from major conflict in late 2001. As detailed in the earlier chapters of this report, good progress has been made in economic recovery, political normalization, macroeconomic stability, revival and initial reform of public administration, expansion of primary education, initiation of reconstruction, and structural reforms in trade and the financial sector as well as in other areas. Perhaps most important, the energy and initiative of the Afghan people, demonstrated under duress during the more than two decades of conflict, is now being channeled to securing livelihoods, rebuilding assets, restoring a credible state, and more generally reinvigorating the economy. Their efforts have been supported by Government leadership and by major assistance from the international community.
- 10.2 The challenge for the Afghan people, their Government, and international partners is to turn the recent economic recovery, and the promising progress in other respects, into sustained growth, poverty reduction, and social progress over the medium term, while building the state, improving security, and continuing to move forward with political normalization. As indicated in Chapter 1 and elaborated in the SAF report, the Afghan economy does have sources of growth potential, which can be unlocked to sustain the country's recent impressive growth performance through a good investment climate and availability of infrastructure and other support services for the private sector. Equally important, especially over the medium term, will be further unlocking the potential of the Afghan people through human resource development.
- 10.3 This challenge is complex and risk-laden. Adverse trends on the security and narcotics fronts constitute the most serious threats to the national vision of economic, political, and social development articulated in the *National Development Framework* and other Government documents. Worsening security in many parts of the country threatens to derail reconstruction, undermine state-building efforts, adversely affect elections and other political normalization, reduce private sector activity, and keep it in the informal/illicit economy. Closely related to insecurity is the problem of drugs the burgeoning of opium production during the past two years is an important driver of insecurity and funds interests strongly opposed to state-building. Drugs, insecurity, "capture" of large parts of the country by illegitimate regional powerbrokers, and the weak capacity of the state all contribute to a self-reinforcing "vicious circle" that would keep the country insecure, fragmented politically, weakly governed, poor, dominated by the informal/illicit economy, and a hostage to the drug industry.
- 10.4 Breaking out of this vicious circle and moving toward a "virtuous circle" of state-building, security, dynamic formal-sector economic activity, sustained growth and poverty reduction, and escaping from the opium economy will require simultaneous progress on several key fronts. Actions in any one area alone are unlikely to be effective given the forces at work to maintain the informal equilibrium. On the other hand, the Government has limited political capital and capacity and must focus on those aspects which really matter. There also needs to be a premium on implementing and completing reforms already underway rather than devising and starting new initiatives, which will use up limited capacity and high-quality human resources in the Government without achieving as much in the way of results.
- 10.5 With these considerations in mind, key priorities for action over the coming year include:
- i. Enhance Security and Rule of Law, Respond to Drugs in a Coordinated Manner: The continued existence of warlords and forces disloyal to the central government, funded in large part by drug money, undermines state-building and other reconstruction agendas. Security sector reforms need to be given top priority, and administrative

reforms in the Ministries of Defense, Interior, and Justice need to be urgently stepped up. The Afghanistan Stabilization Program (ASP) will need to support improved governance of security in provinces and districts. There are no easy answers on drugs, but it is clear that actions against the opium economy must be integrated within broader national objectives and particularly the security and state-building agenda to have any hope of success. The recent establishment of a Counter Narcotics Steering Group, chaired by the Government and including the main government and external agencies involved, is encouraging in this regard.

- ii. **Pursue Political Normalization:** The upcoming elections will mark the completion of the political process mandated by the Bonn Agreement, but there is still a long way to go before the political landscape in Afghanistan approaches full normality. The key priority will be making Afghanistan's nascent political institutions ranging from the new Cabinet to the new elected legislative bodies and the judiciary fully functional and effective so that they can take on their Constitutionally-mandated roles.
- iii. **Maintain Growth with Macroeconomic Stability:** This is essential but will face risks drought, political instability, "poppy shock", "Dutch disease", etc. as well as other challenges (e.g. fiscal pressures, limited private sector supply response). The Government will need to monitor economic performance closely and make adjustments in response to shocks, while developing over time analytical capacity and conventional macroeconomic policy instruments.
- iv. Intensify Public Administration Reforms with Extension to the Provinces: As a critical part of the state-building agenda, the Government will need to continue and accelerate current administrative and civil service reforms, including implementation of the PRR process, increasing revenue mobilization, and reducing vulnerability to corruption. It will be especially important to enable provinces to better interface with the public and deliver services, by ensuring timely payments of their employees and access to their non-salary budgets, strengthening their capacity through the ASP, etc.
- v. Accelerate Private Sector Development, Including Agriculture: Priority should be given to implementation of ongoing reforms: adoption of key laws (Investment, Mining, and Petroleum Laws), acceleration of micro-credit schemes, and development of Industrial Parks. Irrigation, marketing, credit, and extension services need to be efficiently provided to Afghan farmers, relying on the private sector as much as possible to provide these services.
- vi. **Poverty Reduction, Gender, and Social Protection**: The effectiveness of a poverty reduction strategy will largely depend on national ownership requiring more extensive consultations with different stakeholders than has occurred hitherto. Enhancing the role of women requires addressing some of their main concerns, such as poor access to education, basic health services, and credit. Building on experience, the Government needs to continually improve existing programs to effectively target them to the poorest.
- 10.6 This is a daunting agenda, and in each area listed above strong, sustained, and well-coordinated assistance from the international community will be required. International security assistance will continue to be needed in the coming several years, and its further expansion outside Kabul would have a high pay-off. Maximizing assistance provided through budget channels is very important, so that Government institutions have a chance to work. Payments to non-legitimate authorities should be stopped. Technical Assistance can support the reconstruction agenda but needs to be coordinated and fully under Government leadership and supervision, with sensitivity to the problems created by the "second civil service". And the international community needs to be prepared to respond to major shocks like a drought, by adjusting and accelerating assistance as needed to support a macroeconomic policy response.

10.7 Although Afghanistan's path forward will undoubtedly contain numerous pitfalls and detours, the experience so far gives ground for hope. Despite serious problems and risks, Afghanistan's position and prospects today far exceed what reasonably could have been expected in late 2001, let alone earlier during the protracted conflict. This is a tribute to the energy, initiative, and entrepreneurship of the Afghan people, the vast majority of whom have demonstrated by their actions their keen desire for peace and prosperity. The Government has navigated a very difficult situation remarkably well in most respect. And the international community has demonstrated its unity, commitment, and staying power with respect to Afghanistan. This all bodes well for concerted, sustained efforts in the future to tackle the most important constraints hindering further progress in national reconstruction.

STATISTICAL APPENDIX

Data Availability and Quality

1. The analysis of the Afghan economy and poverty in Afghanistan is hindered by severe data limitations: statistics in Afghanistan remain "wild guesses based on inadequate data", as Louis Dupree described them in 1980. But much has been learned about how the Afghan economy functions, and this report draws on the best available estimates, prepared, *inter alia*, by the Central Statistics Office (CSO), the Ministry of Rural Rehabilitation and Rural Development (MRRD), the Ministry of Finance, the Central Bank, FAO, the IMF, UNICEF, and the World Bank.

Institutional Structure and Reform Program

- 2. Currently, the core of the statistical system in Afghanistan is the CSO, with branches in all provinces. In addition, there are statistical units in line ministries (and other agencies such as Da Afghanistan Bank) collecting data from administrative sources. The organizational structure and methods used emphasize central planning: CSO continues to use many statistical methods that are inappropriate and inherited from the previous era, and the organization focuses on collecting data for sectors relevant for planning on a complete enumeration basis. CSO and other Ministries and agencies responsible for the compilation of administrative and other data at the sector level have suffered greatly from the conflict and are confronted by serious human resource, material, and physical constraints. In the last two years, a number of NGOs and international agencies have mounted *ad hoc* data collection efforts, but with no or limited involvement of CSO.
- 3. A Statistical Master Plan has been prepared to develop the Government's statistical capacity and coordinate donors' support. The Government is expected to gradually strengthen its institutional capacity to monitor and evaluate its development strategy, including public expenditures. According to this plan, a National Statistical Council will be constituted, with a large membership (statistics producers and users), to set priorities and review progress. The plan also includes reform of CSO (including the preparation and implementation of the Priority Reform and Restructuring scheme for CSO). It programs improvements in most areas, including the design, implementation, and analysis of regular households surveys.

National Accounts

- 4. The official GDP estimate, produced for 2002/03 by CSO (estimated at US\$4 billion) is based on expenditure categories (Table A1). The traditional method, compiling value-added for different sectors and aggregating the sectoral figures, is simply not workable in the short term in Afghanistan.
- 5. Government consumption was easily estimated from the national budget. Investment was based on an estimate of investment in construction and imports of machinery and equipment (mainly for transportation). Exports included recorded exports (about US\$100 million), plus an estimate of US\$1.2 billion for opium exports, smuggling, and re-exports, and US\$300 million of non-factor services (expenditures by foreign embassies in Kabul and non-residents including foreign military, UN, NGOs, and other international consultants and missions). To recorded imports of US\$2.3 billion were added smuggling and some non-factor services (Afghan embassies abroad, Afghans visiting abroad especially Pakistan, and students, etc.). Household consumption is based on a very rough survey of a few households in Kabul (consumption was

estimated at 4,500 Afghanis per month and per household, or approximately US\$200 per year per capita).

- 6. From this total estimate, CSO derived sectoral value added estimates by updating sectoral shares from estimates of the "Net Material Product" (a concept used for planning purposes in Soviet-style economic systems, with six main branches evaluated at constant 1978 prices).
- 7. The GDP estimate used in this report is based on the assumption used in the Government's SAF report, namely that the total income of the economy is calculated as the sum of the official GDP estimate and the value of opium production. Indeed, even though some opium exports appear to be included in the official data, a large part of the opium economy is probably excluded and needs to be added to the official estimate.

Agriculture and Opium

- 8. Most estimates for agriculture production, from UNODC for drugs and FAO/WFP for the rest, rely on satellite images to measure cultivated surfaces (Tables A7-10). It is also necessary to estimate yields, which are based on surveys with possibly significant margins of error due to heterogeneity throughout the country. Very few agricultural prices are available, which makes the value of production difficult to measure.
- 9. For opium, surveying farm-gate prices combined with production estimates can be used to derive and estimate of the value of opium production at the farm level (estimated at US\$1.2 billion in 2002/03). But the total income from opium for Afghanistan should be evaluated at border prices, which are far more difficult to measure. UNODC roughly estimated total opium-related income at around US\$2.5 billion in 2002/03 (the base year for the national accounts estimates).

Household Data

10. The main source of household data is the National Risk and Vulnerability Assessment (NRVA), carried out in July-September 2003 by MRRD. It surveyed 1,850 rural villages in almost all districts in the country and collected data at the village, (subjective) "wealth group," and household level (11,227 households). The survey estimated average rural expenditures at US\$165 per year per capita (as discussed at the end of the Statistical Appendix).

- 11. UNICEF conducted a Multi-Indicator Cluster Survey in 2003 (Table A2). The survey covered more than 20,000 households and focused on health, education, and access to related facilities (including water and sanitation).
- 12. Another source is the labor market information survey conducted by IRC (IRC, 2003). Although the sample design is rudimentary, this survey provides information on incomes, employment, and business constraints based on questionnaires completed by 992 families, 637 local businesses, and 77 local shoras (councils of village elders).

¹ In the CSO estimate, only US\$1.2 billion is included for opium exports, an estimate based on farm-gate prices, while the value of exports is estimated by UNODC at US\$2.5 billion (which is still an estimate "free on board" (FOB): the estimate "cost, insurance, and freight" (CIF) is much higher).

Government Finances

13. The Government has implemented an information system (Afghanistan Financial Management Information System). Even though there are still issues of quality, notably with regard to data from provinces, this system provides rich information on Government finances (Table A3). Data on the civil service are difficult to interpret in the absence of a nominal roll. Data on projects directly implemented by donors (i.e. not through Treasury) suffer from inaccuracies. As a result, an integrated view of the budget (with financing) is subject to more uncertainties (Table A4)

Other data

- 14. A Kabul Consumer Price Index (CPI) and exchange rates are now officially recorded on a monthly basis (Table A1). Price data collection has expanded from 50 to 202 items surveyed in four markets in Kabul. Plans are in place to extend the CPI to five other cities. However, the weights for the CPI are problematic and this weakness is unlikely to be overcome until a household expenditure survey is completed.
- 15. The CSO, in collaboration with the IMF, has made an attempt to estimate the balance of payments. However, many flows (including smuggling and remittances, among others) are not adequately recorded.
- 16. Finally, population data also comprise rough estimates in the absence of a census or other reliable sources of information. The official estimate from CSO is 22.2 million in 2003, based on the preliminary phase of the census conducted as part of the electoral process.

Analysis of Household Data

- 17. The analysis in Chapter 2, based on Tables A3 and A4, is based on a measure of welfare that was obtained as follows.
- 18. A vector of food consumption for 11,227 households was obtained from the NRVA household survey. This was then multiplied by a fixed vector of prices (a national median) to obtain a measure of expenditure on food that is the closest approximation to money metric utility available. Non-food expenditure on education, medicine, clothing, taxes, fuel and oil was obtained from 5,559 wealth group surveys within villages. This was an estimate of the typical amount a household in one of three wealth groups in that village would spend on these items and was estimated by a gathering of household members from that wealth group (who for convenience were often later chosen as sample households). Therefore there were between two and three data points which had the same non-food expenditures in each village. A total expenditure measure was then calculated by summing food and non-food expenditure.
- 19. This was found to be the best measure when compared to food expenditures alone and expenditures calculated using locally weighted price indices. The method used was seeing which measure better fit (in R2 terms) various dependent variables that are either strong indicators of poverty or are in themselves factors in poverty (e.g. dietary diversity, troubles satisfying food need and village wealth group).

- 20. Almost all the results shown are derived from data reported at the household level. Sometimes this is the household head only (for example occupation) and this is clearly stated. The exceptions are debts and remittances and the priorities for the Afghan Government, which are obtained, as with non-food expenditure, at the wealth group level.
- 21. Due to the lack of a comprehensive Afghan census, the weightings used only scale the results up to the sample population of 1,273,314. The quintiles are weighted by individual as are all individual statements, while household statements are weighted by household weights.
- 22. For the regression analysis in Table A4, data points containing missing observations were dropped and the top and bottom 5% tails were dropped to avoid the results being contaminated by clear outliers (e.g. some individuals were apparently consuming more than 10,000 calories a day). The quintile regressions were done using STATA code, with standard errors being obtained from bootstrapping. Significance levels are likely to understate the significance for the normal regressions as the fact that the survey was implicitly stratified into wealth groups will tend to reduce variance although not to an easily quantifiable degree. This is not true of the quintile regression where the programming has not yet been developed to carry out such techniques taking into account survey factors such as clusters and strata.

	T	ıble A1: Ma	ncroeconom	Table A1: Macroeconomic Indicators	ndicators) /e	Other countries (2002) b/	02) b/
		Afghanistan		103-360		ı	Sub-Saharan	Low Income
	1975	2002	2003	Year 1-3	Year 4-6	Neighbors	Africa	Countries
I I and of Development						o co	7.1	16.8
I. Level of Developinging	2.4	4.0 d	4.6	:	:	36.8	1.7	30.0
Official GDP (US) Dillion)	i •	21 B	22.2	:	:	49.4	0.CL	0.66
Population (million)	0.41	700	207		;	746	446	430
GDP per capita (\$)	169	001	707	:		3,200	2,050	1,617
GNI per capita, PPP (\$)	:	: 6	: 4	: 0	. 4	7.6	3.0	3.2
Official annual growth (%)	3.0	53	Q.	D	>	66.3	48.5	52.8
Life expectancy	39.4	43.2	:	•				
II. Structure of the economy (% GDP)		1	;			17	27	25
Acriculture	51	23	4/	:	:	. 02	23	22
Indiistry	16	25	21	:	:	63	<u> </u>	52
Spains	34	22	29	:	:	70	5	
CELVICES	S	407	110	;	:	25	69	29
Household consumption	S ·	2 '	2	:		10	14	7
Public consumption	9	×	n (: [: 6	22	19	17
Gross fixed capital formation	92	20	38	- :	0.70	1 8	30	27
Closs lived administration	13	3 6	12	21	77	67	4 8	38
Exports of goods and services	14	38	69	41	41	ائ ا	157	(11)
Imports of goods and services	(2)	(32)	(99)	(20)	(14)	(7)	(2)	
Net trade								
III. Prices		3	90	170	13	8.8	14.7	12.9
Inflation (%)	9.9	(6)	os :	2	2		:	:
Exchange rate (% increase)	:	(53)	18	:				
'								0.0
IV. External Balance	(0.1)	(0.1)	(0.0)	:	:	0.8	(0.0)	49
Current account (USA Dillion)	:	. :	:			07		
External debt / 2 cb.								
V. Monetary Indicators		400	40.0	:	:	:	:	:
Domestic currency in circulation (growth %)	:	1.07	734	: :	:	;		
Gross foreign exchange reserves (US\$ million)		470	2					
VI Commont Einencoc				!	,	46	18	14
VI. GOVERNMENT TIMENTOS	11.4	3.3	4.5	15	200	2 9	7.	19
Current revenues (% official CDP)	15.2	22.0	71.7	21	53	9	16	14
Total experiments (78 cmora co.; 7	9.1 d/		10.0	:	:	2 "	, rc	5
Current expenditures (% official OD)	61	13.4 d/	61.7 d/	:	:	2		
Capital expenditures (% onicial GDP)					Morocco Mo	Mozacco Mozambigue, Nicaragua, Peru, Philippines,	Peru, Philippines,	

a/ Countries: Azerbaijan, Bosnia and Herzegovina, Myanmar, Cambodia, Congo Rep., Congo Dem. Rep., El Salvador, Ethiopia, Georgia, Lebanon, Liberia, Morocco, Mozambique, Nicaragua, Peru, Philippines, Rwanda, Sierra Leone, Serbia, Tajikistan, Uganda, and Yemen. Year 1 is the year the conflict ended.

b/ Simple average of country statistics.
c/ excludes export of opium.

d/ For Afghanistan, current expenditures = ordinary budget and capital expenditures = development budget.

Source: CSO, WDI.

	_
ř	3
9	۲
Č	
•	-
*	=
	;
	Ξ
2	Ξ
-	ij
5	Š
7	ΰ
	•
-	_
- 1	
	-
7	
-	
_	4
=	
	5
•	=
	:
3	
	0
	C
	G

		Current level	Target 2015
Σ	MDGs		(indicators)
	Eradicate extreme poverty and hunger	Poverty: ^a 53% Population below min level of Hunger: ^b 48% dietary energy consumption: 70 %	Poverty: 23% Population below min level of dietary Hunger: 24% energy consumption: 35 %
2	Achieve Universal Primary Education	Primary Gross Enrollment Rate (total): 54% (female 68%, male 40%) Adult Literacy rate: 36 %	Primary net enrollment (total): 100% Adult Literacy rate: 56 %
3	Promote Gender Equality and Empower Women	Female primary gross enrollment: 68% Ratios of girls to boys in primary education (1990): 0.52	Female primary net enrollment: 100% Girls Enrollment share: 50% Ratios of girls to boys in primary education: 1
4	4 Reduce Child Mortality	Under-five mortality rate: 172 per 1000 Infant mortality rate: 115 per 1000	Under-five mortality rate: 130 per 1000 Infant mortality rate: 55 per 1000
5	5 Improve Maternal Health	Maternal mortality ratio: 1,600 per 100, 000	Maternal mortality ratio: 205 per 100,000
9	Combat HIV/AIDS Malaria other diseases	Measles: 718 cases per/year Polio: 10 cases/year Malaria: 16% of population at high risk, 3 million cases/year Tuberculosis: 321 cases per 100,000; 91 deaths per 100,000 (65 % of cases are women)	Measles: 0 cases per/year Polio: 0 per/year Malaria: 8% of population at high risk Tuberculosis: 48 cases per 100,000; 8 deaths per 100,000
-	Ensure Environmental Sustainability/ Access to safe drinking water and sanitation	Population without access to safe drinking water: 87%	Population without access to safe drinking water: 20%
∞	8 Develop a global partnership for development	ODA (% of GDP): 48% GDP per capita (US\$): 170 Total GDP US(\$): 3.7 GDP per capita (\$): 4.8 Billion	ODA (% of GDP): 20% GDP per capita (\$): 450

Sources: HDR 2003, UNDP, Various reports compiled by UNDP and UNCIEF, World Bank, 2003, Asian Development Bank on Afghanistan, 2003.

a Incidence of poverty (percentage) based on national poverty line figures.
b Percentage of the hungry in total population

Table A3: Distribution of Characteristics Across Expenditure Quintiles, 2003

Table A3: Distribution of Characteristics Act	T	ture (uinti			
	Q1 (Poorer)	Q2	Q3	Q4	Q5 (Richer)	Total
Welfare (per capita)						
Total expenditure per year (US\$)	66	116	151	193	301	165
Food expenditure per year (US\$)	48	91	122	160	262	137
Non-food expenditure per year (US\$) ¹	18	25	29	33	38	29
Overall situation compared to last year (worse=0, same=.5, better=1)	0.44	0.47	0.51	0.56	0.59	0.52
Household Characteristics						
Number of household members	8.2	8.1	8.1	8	7.5	8
Ages 0 to 5	1.2	1	0.9			
Ages 65 and above	0.3	0.3	0.3	0.3		1
Female household head (%)	9.3	9.3	6	4.7	i	1
Disabled household head (%)	7.1	3.9	2.8	2		
Migrated within country over last five years (household, head, %)	12.3	11.3	11.8	8.1	7.1	10.1
Returnees from abroad over last five years (household head, %)	8	11.6	10.8	11.4		10.5
Kuchi household (%)	5	3.3	6.2		1	
Food and Nutrition						
Calories per day (minimum caloric requirement = 2100)	1,834	2,290	2,626	3,044	3,996	2,802
Problems satisfying food need (never=0, always=1)	0.62	'	0.49			,
Dietary diversity (number of food items consumed)	7.2	1	14.7		21.2	
Calories from wheat (%)	69		59	l		1
Education		-				
Household head attended school (%)	20	24	27	33	37	28
Illiteracy of household head (%)	79		71	66		1
	17	13	/1	- 00	02	, , , ,
Housing Owns house (%)	76	83	85	91	93	86
	3.8	1				
Persons per room	3.0	3.3	3.1	2.0	2.3	3.1
Public Goods		١.,	1.0			
Electricity (%)	11	14	16	17	27	17
Access to: (more than 1 day travel=0, in the community=1)	0.00	0.07	0.07	0.00		0.07
Drinking water	0.96	I .		1		1
Permanent food market	0.62	I .	1	1	1	1
Public transport	0.65	1	l			
Primary school Secondary school	0.74	1	0.78 0.48			
Health facility	0.53		l			
	0.55	0.39	0.03	0.63	0.0.	0.0
Employment (%)						
Employment rate for household head	78	1				
Number of jobs held by household head	2.12					
Self-employed household head in main occupation	60	63	69	7:	70	67
Main occupation (16-64 year old): Agriculture	61		5.0	5 50		
Construction	61	l				i
Trade	3		1	1	10	
				1	1	3 5
Manufacturing (textiles, crafts) Transport	3	١ ٧	1		1	1 4
Education and Health	3	1	1			5 4
Administration	1	1				5 3
Others (Mining, industry, hunting and gathering)	5	1		1		1 4
Total	100					
Method of payment in main occupation (16-64 year old):	100	100	100	10]	100
Self-employed	37	43	48	5	2 54	4 47
Casual daily wage	49		1			
Regular salary	49	1	l		1	1
Payment in kind			1	1	1	
Unpaid work	1		1	t	1	1) 3 1) 1
Total	100		ì		+	
10(a)	100	/ 100	1 100	10	J 100	J 100

¹ Non-food expenditure includes spending on medicine, education, clothes, taxation, fuel and oil. Note: Local prices in Afghans converted at exchange rate of Afs 45/US\$1. Source: NRVA 2003.

Table A3: Distribution of Characteristics Across Expenditure Quintiles, 2003 (continued)

Table A3: Distribution of Characteristics Across Expendi		intile	s, zu	13 (C	ontinuea)	
	Q1 (Poorer)	Q2	Q3	Q4	Q5 (Richer)	Total
Farming and Livestock						
Own some land (%)	78	85	85	90	92	86
Irrigated land owned (ha)	1.38	1.32	0.76	1.45	1.01	1.18
Rainfed land owned (ha)	0.66	0.43	0.39	0.42	0.54	0.48
Engaged in sharecropping (%)	22	16	10		6	12
Livestock owned (US\$)	538	542	636	783	1358	769
Poppy Cultivation				,		
Cultivate opium (%)	3.6	3.4	4.4	4.7	7.8	4.8
Area of opium cultivated (ha)		-				
Farming Constraints: (% reporting as one of top 3 constraints)						
Lack of irrigation water	53	61	65	69	63	62
Lack of seeds	53	1	58		1	
Lack of fertilizers	42		51	55		
Lack of entitizers Lack of oxen/traction power	50	1		30	1	
Lack of farming land	35			23		
Lack of credit/cash	31	Į.	25	1	1	,
Lack of credit/cash	20					1
	1	L		i .	1	
Lack of farm labour	3		t			
Reduced access due to landmines	1	1	Į	(
Conflict and insecurity	1	1	1	2	2	2 1
Shocks (% suffering in last 12 months)			١.	_ ا	_	
Insecurity/violence	6	1	1			1
Influx of returnees	4			1 -	1	
Human disease	41	1	4	t		1
Reduced water	58	i	1	l .		
Crop disease	42					
Livestock disease	38			1		1
Late frosts	34	27	28	27	30	29
Debts and Remittances						
Household food debt (kg wheat)	55.2	51.7	48.4	33.9	28.6	5 45
Household cash debt (US\$)	97	125	118	105	5 90	108
Households receiving remittances (%) from:	10.5	10.1	12.8	18.3	23.2	15.2
Pakistan/Iran (%)	35	32	32	28	3 27	7 31
Other (%)	65	68	68	72	2 73	69
Amount of remittances per capita (receiving households, US\$)	19	28	33	38	3 47	7 34
Participation in Social Programs: (%)						
Food-for-work	39	34	33	3	1 26	32
Cash-for-work	19	22	1		3 10	5 19
Food relief	17			l		3 12
Demand for development projects (% reporting as one of top 3 priorities)		<u> </u>			1	
Health facility	63	68	73	74	4 69	70
Education facility	50				1	
Rehabilitation of irrigation system	37	F	1		•	
Improved drinking water quality/quantity	36			ł		- (
Construction or repair of rural roads	19			1		i
Micro-credit schemes	31	1		1		1
				1		
Employment opportunities	26					_
Others	32	2 31	30	3:	2 33	3 32

Table A4: Determinants of Rural Poverty, 2003 1

Variables	Coefficient	1	t-statistic
Household Characteristics			
Numbers of household members	-0.032	***	-7.69
Ages 0 to 5	-0.032		-4.63
Ages 65 and above	-0.042	***	-3.47
Female household head	-0.135		-4.88
Numbers of household members disabled	-0.133		-1.55
Age of household head	0		0.32
Number of female members/household size	0.028		0.6
Internally displaced over last five years	-0.066	***	1
Returnees from abroad over last five years	-0.013		-0.72
Kuchi household	0.149	***	3.05
Education	(7.14)		5.05
 	0.073	***	1 06
Literate household head	0.072	***	4.86
Public Goods			:
Electricity (ves=1)	0.036	**	2.19
Access to: (more than 1 day travel=0, in the community=1)			
Clean water	0.004		0.05
Food market	-0.018		-0.47
Public transport	0.038		1.44
Primary school	-0.033		-1.35
Secondary school	0.085	***	7.57
Health facility	-0.004		-0.16
Employment (household head)	İ		
Employed	-0.04	*	-1.83
Self-employed in main occupation	0.027		1.63
Main activity of employed: (Agriculture omitted)			
Construction	-0.11		-5.38
Trade	0.067	***	2.87
Education and health	0.047		1.3
Administration	0.039		1.11
Farming and Livestock			
Own some land	0.083	***	4.17
Engaged in sharecropping	-0.137		-7.03
Agricultural laborer (main job of household head)	-0.116		-7.43
Cultivate opium	0.078		2.9
Shocks from: (suffering in last 12 months)			
Insecurity/violence	0.027		1.15
Influx of returnees	-0.037 0.013		-1.15 0.29
Human disease	-0.031	**	-2.07
Reduced water	-0.031		-0.49
Crop disease	0.017		0.94
Livestock disease	0.065	***	
Late frosts	-0.012	1.1.1.1	-0.75
	-0.012		-0.73
Debts and Remittances	0.002	***	7.00
Probability of receiving remittances	0.093		7.08
Region (Southern Region omitted)	1		
Central	-0.162	***	1-2.67
East-Central	-0.074	***	-5.01
Eastern	-0.115	***	-0.14
North-Eastern	0.022		0.66
Northern	-0.054	**	-2.09
Western	-0.287	***	-10.14
Memo: Number of observations ²	5916		
R-Square	0.189		

Note: Regression also includes a constant and a date of household interview variable (not reported).

* significant (difference from 0) at 10% level, ** significant at 5% level, *** significant at 1% level.

Dependent variable: Log of per capita total expenditure. ²missing observations and the 5% tails of the distributions dropped. Source: NRVA

Table A5: Government expenditures and employment

Solar year a/	2002	2/03	2003	3/04	2004/05
	Budget	Estimate	Budget	Estimate	Budget
Ordinary Budget (US\$ million)					
Location b/		100.1		***	
Center		193.1	391.7	269.7	418.4
Provinces	4/0.3	155.8	158.3	183.1	190.2
Total	460.3	348.9	550.0	452.9	608.6
Economic classification c/					
Wages	190.4		274.8	243.5	348.8
Pensions	15.6		1.1	3.6	14.5
Debt service	6.6		6.7	4.4	5.6
Goods and services	131.0 4.0		179.1 22.4	125.0 15.0	144.3
Transfers	4.0 74.1		28.3	15.0	22.5 27.8
Contingencies Capital expenditures	38.7		26.3 37.5	61.3	45.1
Total	460.3	348.9	550.0	452.9	608.6
	100.5	54017	250.0	75217	000.0
Functional classification General Public Services	14.2		42.2	46.2	34.1
Defense	115.5		42.2 128.5	46.2 122.3	34.1 119.1
Public Order and Safety	93.5		82.0	111.0	124.9
Economic Affairs	61.2		41.0	45.3	58.7
Housing and Communal Services	0.4		1.3	2.5	1.3
Health	27.9		28.0	21.7	25.3
Recreation, culture, and religion	16.0		13.4	10.0	12.5
Education	61.6		133.0	77.0	127.3
Social Protection	4.9		7.2	16.9	8.5
Reserves	65.1		73.4	-	97.0
Total	460.3	348.9	550.0	452.9	608.6
Development Budget (US\$ million) d/					
General Public Services		7.2	120.0	158.8	517.2
Defense		129.6	445.8	694.1	678.8
Public Order and Safety		77.7	173.6	190.5	494.9
Economic Affairs		109.2	403.7	591.3	1,315.3
Housing and Communal Services		2.9	35.5	89.8	78.3
Health		7.2	212.9	153.5	289.4
Recreation, culture, and religion		18.6	30.0	19.0	34.3
Education		3.5	84.7	109.9	277.0
Social Protection		185.6	448.4	365.8	539.6
Reserves		E 41 E	1.054.5	2 252 5	299.5
Total		541.5	1,954.5	2,372.7	4,524.3
Employment ('000) e/					
General Public Services			11.5	9.3	9.9
Defense			100.0	100.0	66.7
Public Order and Safety Economic Affairs			78.7	77.2	88.3
Housing and Communal Services			43.1	29.7	34.4
Health			1.1 26.3	0.8 18.9	1.0 20.6
Recreation, culture, and religion			16.3	11.9	12.5
Education			172.2	129.9	166.9
Social Protection			6.1	5.5	5.9
Total			455.3	383.2	406.1
Memorandum Item					
Exchange rate (Af / US\$)	34.0	44.5	44.8	49.0	49.8
			· · · · ·		

a/ Afghan solar year 2002/03 = March 21, 2002 - March 20, 2003

Source: MoF (AFMIS, DAD).

b/ 2002/03 based on IMF report. 2003/04 budget: based on first quarter allotment.

c/ Based on GoA's chart of accounts (differs from IMF's GFS). Wages include PRR allocation.

d/2002/03 and 2003/04 estimates = disbursement estimate.

e/ Budget = employment ceilings. 2003/04 Actuals = Mid-Year Review.

Table A6: Government's National Budget

	2002/03	2003/04
A. Domestic Revenues	163	208
B. Expenditures (B1+B2)	891	1,514
B.1. Ordinary Expenditures	349	452
B.2. Development Expenditures	542	1,062
Through Treasury	•••	190
Directly by Donors a/	***	872
C. Budget Deficit (A-B)	-728	-1,306
D. Financing (D1+D2+D3)	728	1,306
D.1. External Assistance Through Treasury	709	463
ARTF	79	217
LOTFA	17	36
Other Grants and Loans	207	210
D.2. External Assistance Outside Treasury	511	872
D.3. Other Financing b/	-86	-29

a/ Disbursements.

 $\underline{\text{Note}} :$ These are estimates as the Government's accounts have not been finalized. Source: MoF, staff estimates.

Table A7: Regional Distribution of Geographical and Arable Land, 2002

Region	Percentage Distribution of Geographical Area	Percentage Distribution of Arable Land	Percent Arable Land to Geographical Area
North	12	35	35
Northeast	12	21	21
West	20	17	10
West-Central	9	3	5
Central	4	3	11
South	8	6	9
East	4	2	6
Southwest	31	12	5
Total	100	100	12

Source: Maletta and Favre, 2003; Afghan Web Directory (www.afghana.com).

b/ Other financing reflects changes in the balance of GoA's account at DAB.

Table A8: Cropwise Distribution of Area Cultivated, 2002.

Crop	Area Cultivated (ha) Percent A	ran Cultivated
Wheat		
Wileat	2,486,730	68.3
Other cereals (Barley, Rice, Maize,		
Millet)	573,470	15.7
Pulses	69,377	1.9
Oilseeds	68,787	1.9
Cotton	17,509	0.5
Clover (fodder)	137,073	3.8
Fruits	80,000	2.2
Vegetables	73,000	2.0
Poppy	74,000	2.0
Others	62,401	1.7
Total Area Cultivated	3,642,347	100

Source: Maletta and Favre (2003); SAF, 2004; UNODC/GoA, 2003.

Table A9: Area, Production and Yield of Cereals in Afghanistan: 2001-03.

Regions	Are	ea ('000 ha)	Producti	on ('000 tonne	es)	Yie	eld (Kg/ha)
Regions	2001	202	2003	2001	2002	2003	2001	2002	2003
North		608	1,034	355	753	1,367		1,239	1,322
North-East		565	716	419	958	1,576		1,696	2,200
West		406	409	218	630	722		1,551	1,765
East-Central		106	95	19	150	102		1,415	1,074
Central		120	139	115	281	467		2,342	3,360
South		48	105	156	93	325		1,938	3,095
East		106	114	289	243	267		2,294	2,344
South-West		254	206	397	482	547		1,898	2,656
Total Cereals	2067	2,213	2,819	1,968	3,589	5,372	951	1,622	1,906

Note: Cereals consist of Wheat, Barley, Maize and Milled Rice; Regional break-up for Area and Yield in 2001 is not available. Source: FAO, Crop and Food Supply Assessment, 2001 and 2003.

Table A10: Area under Wheat and Wheat Yields by Regions in Afghanistan (1997-2003)

					2	0			7					
Dogion			A	Area ('000 ha)	a)					Τ	Yield (Kg/ha	a)		
negion	1997	1998	1999	2000	2001	2002	2003	1997	1998	1999	2000	2001	2002	2003
Wheat Irrigated	þa													
North	292	280	274	265	254	260	217	1599	1500	1401	1102	929	1727	2525
North-East	197	200	200	188	173	204	224	1701	1600	1600	1101	1491	2216	3263
West	183	190	184	176	174	170	139	1798	1900	1902	1000	1057	2106	2554
Central	71	69	70	77	75	74	107	2000	9691	0091	1247	1520	2405	3598
East	11	75	72	99	11	57	63	1901	1707	2097	1803	2156	2193	2238
South	95	95	92	95	95	44	103	1495	1505	1402	905	1568	1977	3117
South-West	254	270	260	274	280	186	170	1799	1700	1900	1099	1400	2011	2765
West-Central	19	55	44	48	28	95	35	1197	1309	1001	1104	536	1740	1829
Total	1224	1234	9611	6811	1156	1045	1059	6691	1637	1662	1118	1310	2019	2849
Wheat Rainfed	_													
North	220	250	225	260	245	569	029	700	006	702	200	102	699	206
North-East	260	260	260	250	156	180	314	009	700	500	200	199	950	1535
West	210	230	220	220	142	180	204	800	1000	800	100	66	944	1137
Central	20	20	5	3	3	3	5	800	006	200	333	333	0	800
East	10	10	5	4	4	0	0	800	006	400	250	500		
South	40	42	01	∞	∞	0	-	800	810	400	125	125		1000
South-West	06	06	99	55	50	30	3	800	006	500	109	100	800	0
West-Central	50	99	40	40	15	35	39	200	700	200	200	333	988	462
Total	006	952	831	840	623	269	1235	102	855	919	167	133	826	1089
All Wheat														
North	512	530	499	525	499	529	887	1213	1217	9801	655	523	1189	1303
North-East	457	460	460	438	329	384	538	1074	1001	826	587	878	1622	2255
West	393	420	404	396	316	350	343	1265	1407	1302	200	627	1509	1711
Central	16	68	75	08	78	77	112	1736	1517	1507	1213	1474	2312	3473
East	81	85	11	0/	18	22	63	1765	1612	1987	1714	2074	2193	2238
South	135	137	102	103	103	44	104	1289	1292	1304	845	1456	1977	3096
South-West	344	360	326	329	330	216	173	1538	1500	1617	933	1203	1843	2717
West-Central	Ξ	105	84	88	43	85	74	883	1019	299	693	465	1388	1108
Total	2124	2186	2027	2029	6//1	1742	2294	1276	1296	1233	725		1542	1061
		1	11.0		/m/			-	J. Lagge (D.	11 IV	J. Talebor	Dadalshoha	on). West (Heret Farah	Prot Loroh

Note: Regional groupings of provinces are as follows – North (Faryab, Juzjan, Sar-i-pol, Balkh, Samangan); Northeast (Bughlan, Kunduz, Takhar, Badakhshan); West (Herat, Farah, Badghis); West-Central (Ghor, Bamyan); Central (Kabul, Parwan, Kapisa, Logar, Ghazni, Wardak); South (Paktya, Paktika, Khost); East (Nangarhar, Kunar, Laghman, Nooristan); Southwest (Kandahar, Hofmand, Zabul, Nimroz and Uruzgan).

Source: FAO/WFP Crop and Food Supply Assessment (2002, 2003)

Table A11: Wheat Production across Regions, 2003.

Regions	Production ('000 tonnes)	Percent Production (%)	
North	1156	27	
North-East	1214	28	
West	587	13	
Central	389	9	
East	141	3	
South	322	7	
South-West	470	11	
East-Central	82	2	
Total	4361	100	

Source: FAO/WFP, Crop and Food Supply Assessment, 2003.

Table A12: Average Yield and Comparative Gross Income of Horticulture Crops as Compared to Other Crops

Crop	Average Yield (Kg/ha)	Average gross income (USD/ha)	Comparative income Wheat=100
Wheat	2170	440	100
Maize	3360	517	118
Rice	2275	792	180
Cotton	1645	642	146
Almonds	2415	3179	723
Apple	10325	1814	412
Apricot	8890	1423	323
Grape	9065	1628	370
Pomegranate	9730	1424	324
Melon	11690	725	165
Onion	12845	1109	252
Potato	14175	1943	442
Tomato	10710	1024	233
Watermelon	14350	792	180
Opium poppy	70	3535	803

Source: ICARDA, Needs assessment on Horticulture in Afghanistan, 2003a.

REFERENCES

Afghanistan Government (2002), National Development Framework.

Afghanistan Government (2004a), Securing Afghanistan's Future: Accomplishments and the Strategic Path Forward (http://www.af/recosting/index.html). Transitional Islamic State of Afghanistan and international agencies. Kabul.

Afghanistan Government (2004b), Constitution of Afghanistan.

Afghanistan Government (2004c), Security Sector Reform in Afghanistan, paper presented by the Transitional Government at the Berlin International Conference, March, 2004.

Afghanistan Government (2003) 'National Risk and Vulnerability Assessment' (NRVA)

ALMP (2001), Meeting Employment Challenges in the Global Economy: Overview of ALMP Evaluation Results.

Alson, J.M., M.C. Marra, P.G. Pardey, and T.J. Wyatt (1998), "Research Returns Redux: A Meta-Analysis of the Returns to Agricultural R&D EPTD Discussion Paper No. 38. April.

AREU (2003) and an NGO Consortium (CARE, Mercy Corps, MEDAIR and ACTED) One Hundred Households in Kabul: A Study of Winter Vulnerability, Coping Strategies and the Impact of Cash for Work. September 2003.

AREU (2004), "Understanding markets in Afghanistan: case studies on the markets in construction materials, raisins and carpets", mimeo.

Asian Development Bank (2003), Rebuilding Afghanistan's Agricultural Sector. April.

Batra, G., D. Kaufmann, and A.H.W. Stone (2000), *Voices of the Firms 2000: Investment Climate and Governance Findings of the World Business Environment Survey*. (http://www.worldbank.org/wbi/governance/pdf/voicesfirms2k_fulltext.pdf). World Bank.

Bhatia, M., J. Goodhand, with H. Atmar, A. Pain, and M. Suleman, (2003), "Profits and Poverty: aid, livelihoods and conflicts in Afghanistan", HPG report background paper, February.

Binswanger, H. and S.A. Swaminathan (2003), "Scaling Up Community-Driven Development: Theoretical Underpinnings and Program Design Implications", World Bank Policy Research Paper.

Chandar, R. (2003), Afghanistan: A Statistical Master Plan. Report prepared by a joint interagency mission composed of World Bank, ADB, IMF and DFID at the request of the Government

Cohen, D., and M. Soto (2002), "Why are some countries so poor? Another look at the evidence and a message of hope", OECD Development Centre Technical Paper, 197.

Coke, A. (2004), "Wheat Seed and Agriculture Programming in Afghanistan: its Potential to Impact on Livelihoods", AREU Case Studies Series, March.

DACAAR (2003), "Survey of Three Villages in Alingar, Laghman: Understanding Rural Livelihoods Undertaken as part of the EC funded AREU Livelihoods Monitoring Project".

De Soto, H. (2000), The Mystery of Capital: Why Capitalism Triumphs in the West and Fails Everywhere Else, ILD.

Dercon, S. (2003), "Insurance Against Poverty". United Nations University WIDER Policy Brief".

DFID (2003), "Development of Alternative Livelihoods in Afghanistan".

DRN (2003), "Assistance to the Transitional Authority of the Islamic State of Afghanistan to Elaborate Policy Guidance Regarding Food Aid Utilization in Afghanistan".

Dupree, L. (1980), Afghanistan. Princeton University Press.

Ensminger, J. (1997), "Changing property rights: reconciling formal and informal rights to land in Africa", in Drobak, J. and J. Nye, eds., *The Frontiers of the New Institutional Economics*. Academic Press.

Evans, A., et al (2004a), Subnational Administration in Afghanistan: Assessment and Recommendations for Action.

Evans, A., et al (2004b), A Guide to Government in Afghanistan. Kabul: AREU and the World Bank.

FAO (2003), Afghanistan: Survey of the Horticulture Sector.

FAO (2003), National Livestock Census, Interim Report.

FAOSTAT (2003), Agricultural Production Indices Data, www.faostat.fao.org/faostat, March.

Fan, S., L. Zhang, and X. Zhang (2002), "Growth, Inequality and Poverty in Rural China: The Role of Public Investments". Research Report 125, International Food Policy Research Institute.

Favaro, E. (2004), "Managing Volatility in Small States", mimeo.

Friedman, E., S. Johnson, D. Kaufmann, and P.Z. Lobatón (2000), "Dodging the Grabbing Hand: The Determinants of Unofficial Activity in 69 Countries", Journal of Public Economics, June.

Goodhand, J., and A. Pain (2002), "Afghanistan: Current Employment and Socio-Economic Situation and Prospects", Infocus Programme on Crisis Response and Reconstruction Working Paper, 8.

Grace, J. (2004), "Gender roles in agriculture: case studies of five villages in northern Afghanistan", AREU Case Studies Series, March.

Greif, A. (1997), "On the interrelations and economic implication of economic, social, political, and normative factors: Reflections from two late medieval societies", in Drobak, J., and J. Nye, eds., *The Frontiers of the New Institutional Economics*. Academic Press.

Guimbert, S. (2004), "Structure and Performance of the Afghan Economy", World Bank South Asia Working Paper Series, No. 1.

Hakimi, E., N. Manning, S. Prasad, and K. Prince (2004), "Heroic Reforms: Agency-Level Reforms in the Afghan Civil Service (Draft Discussion Paper)".

Human Rights Research and Advocacy Forum (2003), "Speaking Out: Afghan Opinions on Rights and Responsibilities" (http://www.reliefweb.int/library/documents/2003/care-afg-19nov.pdf). Kabul.

IMF (2003), Country Report: Rebuilding a Macroeconomic Framework for Reconstruction and Growth, Country Report No. 03/299.

IOM (2004), "Trafficking in Persons: An Analysis of Afghanistan", January 2004.

International Center for Agricultural Research in Dry Areas (2003), Needs Assessment on Horticulture in Afghanistan. January.

IRC (2003), "Afghanistan: Labor Market Information Survey", mimeo, September.

Kerr-Wilson A., and Pain A., (2003), 'Three Villages in Alingar, Laghman: Understanding Rural Livelihoods'

Klein, M. (2003), "Ways Out of Poverty: Diffusing Best Practices and Creating Capabilities"

Leipziger, D et al. (2003), Achieving the Millennium Development Goals: The Role of Infrastructure. World Bank.

Maimbo, S. (2003), "The Money Exchange Dealers of Kabul". World Bank Working Paper, 13.

Maletta, H. and R. Favre (2003), "Agriculture and Food Production in Post-War Afghanistan: A Report on the Winter Agricultural Survey 2002-03", Ministry of Agriculture and Animal Husbandry. August.

Mani, R., (2003), "Ending Impunity and Building Justice in Afghanistan", AREU.

Middlebrook, P. and S. Mahmood (2004), "Draft Note on the Mini Climate Investment Survey Conducted in Kabul, Jalalabad, Kunduz and Mazar-e-Sharif".

Molla, D. (2003), "Food Aid, Wheat Prices and Poppy Cultivation in Afghanistan: Is there a link?" November.

Pain, A. (2004), "Understanding Village Institutions: Case Studies on Water Management from Faryab and Saripul". AREU Case Studies Series, March.

Pain, A., and S. Lautze (2002), "Addressing Livelihoods in Afghanistan". AREU Issues Paper Series, September.

Rivera, W. M., W. Zijp, and G. Alex. (2000), "Contracting for Extension: Review of Emerging Practice". AKIS Good Practice Note,. AKIS Thematic Team. World Bank.

Rodrick, D. (2003), "Growth Strategies", mimeo.

Rubin, B. (2000), "The Political Economy of War and Peace in Afghanistan", World Development, 28.

Rubin, B. (2002), The Fragmentation of Afghanistan. Princeton University Press.

Schütte, S. (2004), "Urban Vulnerability in Afghanistan: Case Studies from Three Cities". AREU, May 2004

Sedra, M., and P. Middlebrook (2004), "Afghanistan's Problematic Path to Peace: Lessons in State Building in the Post-September 11 Era," (Silver City, NM& Washington, DC: Foreign Policy In Focus, March 2004).

Sheladia Associates (2004), Final Report for Framework of Water Resources Management & Draft Report on Proposed Weter Resources Development Strategy, Afghanistan. February.

Thomas, J. J. (1992), *Informal Economic Activity*. LSE Handbooks of Economics. London: Harvester Wheatsheaf.

UNDP (2001), Disaster Profiles of the Least Developed Countries.

UNDP (2003) Human Development Report: Millennium Development Goals: A Compact Among Nations to End Human Poverty

UNEP (2003), "Strategy Paper on Integration of Environmental Management and Recovery in the National Development Plan for Afghanistan".

UNICEF and CSO (2003), Multiple Indicator Cluster Survey.

UNODC (2003), Afghanistan Opium Survey.

UNODC (2003), The Opium Economy in Afghanistan: An International Problem.

Ward, C. (2004), "Afghanistan's Opium Economy: A Preliminary Overview and Analysis" (Draft Discussion Paper).

WFP (2002), "Vulnerability Analysis Mapping".

Wily, L. A. (2003), Land Rights in Crisis: Restoring Tenure Security in Afghanistan. AREU.

Wily, L. A. (2004), "Presentation: Rural Land Conflict and Peace in Afghanistan", AREU, April 2004

Williams, M. (2004), "The role of the private sector in the provision of infrastructure services in Afghanistan". Mimeo.

World Bank (1978), Afghanistan: The Journey to Development.

World Bank (2000) World Development Indicators. Washington D.C.

World Bank (2001), "Afghanistan Border States Development Framework Approach Paper", November 12, 2001.

World Bank (2003a), Breaking the Conflict Trap. World Bank Policy Research Report.

World Bank (2003b), The Contribution of Social Protection to the Millennium Development Goals.

World Bank (2004), Agriculture Investment Sourcebook.

World Bank (2004a), Trade and Regional Cooperation between Afghanistan and its Neighbors.

World Bank (2004b), Mining as a Source of Growth.

World Bank (2004c), World Development Report 2004: Making Services Work for Poor People.

World Bank (2004d), Poverty, Vulnerability, and Social Protection in Afghanistan, forthcoming.

World Development and Human Development Report Indicators (2003).

World Development Indicators Database (2003).

		•

MAP SECTION