1.0 Fatalities

per 100M VMT by 2008



U.S. Department of Transportation





U.S. Department of Transportation

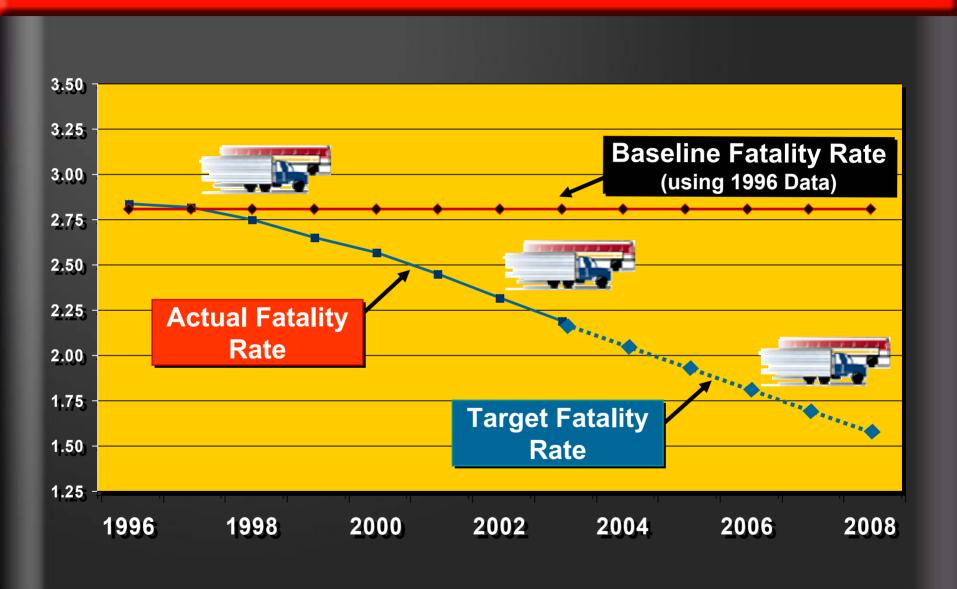
Federal Highway Administration



U.S. Department of Transportation



Decreasing Truck-Related Fatalities




Program Initiatives

- Data
 - Improving data and systems
- Enforcement
 - Strengthening enforcement
- Reauthorization
 - SAFETEA

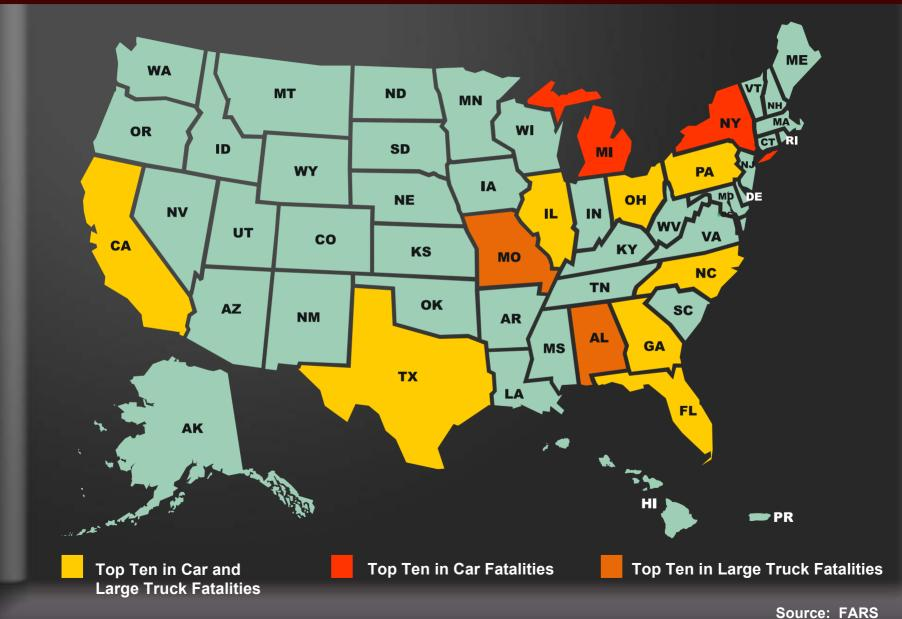


Data Driven



- Drivers
- Carriers
- Crashes
- Violations
- Vehicle IDs
- Safety Fitness
- CDLs
- CVMT
- Inspections
- Enforcement

Top Ten Crash Fatality States



Data Weaknesses



Enforcement

- Compliance reviews
- Roadside inspections
- Traffic enforcement
- Hazardous materials
- Border inspections





New Entrant

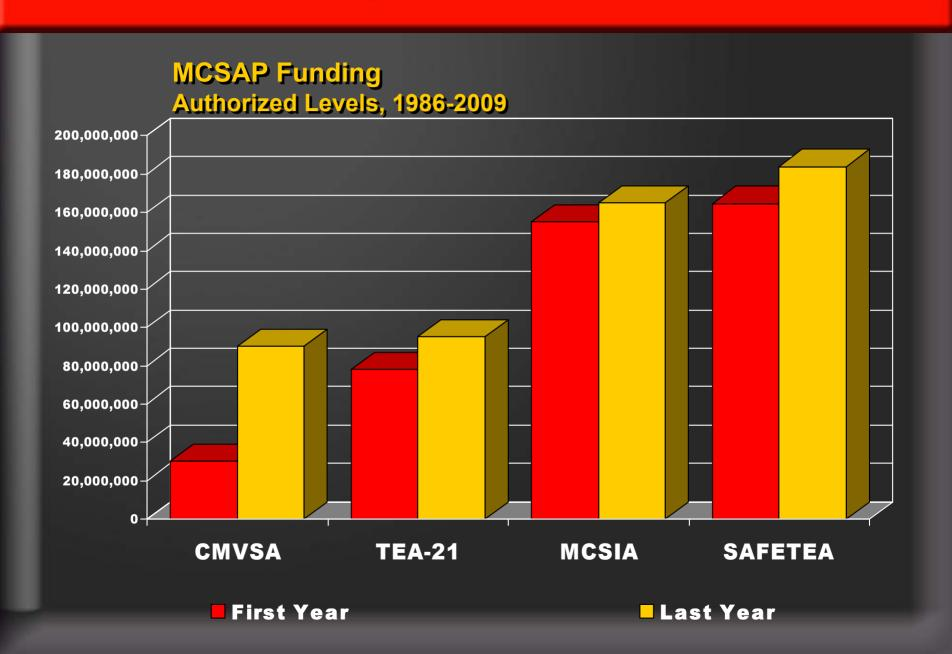
- New entrants have higher crash rates and higher non-compliance
- 40,000 new entrants annually
- Audit conducted via face-to-face review and result are pass/fail

FMCSA MCSAP Grant Program

	FY 2003 President's Budget	FY 2004 President's Budget
Basic MCSAP	130,329	130,329
Incentive Grants	16,108	7,015
High Priority	8,250	8,250
Border Grants	(8,250)	
State Training & Administration	2,063	2,000
New Entrant		17,000
TOTAL	\$156,750	\$164,594

dollars in thousands

Expanding MCSAP Partnership

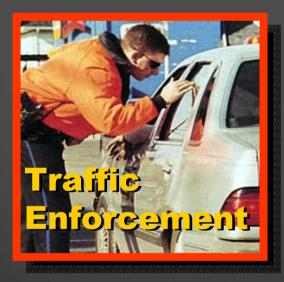


SAFETEA Reauthorization Grants


- Comprehensive motor carrier safety grants are restructured into four separate grant programs – totaling \$1.4 billion over 6 years
 - MCSAP
 - CDL
 - Border
 - PRISM
- CVISN funds remain under FHWA



SAFETEA Enforcement







Other SAFETEA

- Increased maximum penalties
- Penalty for denial of access to records
- CDL medical qualification certificate link
- Increased household goods (HHG) enforcement

