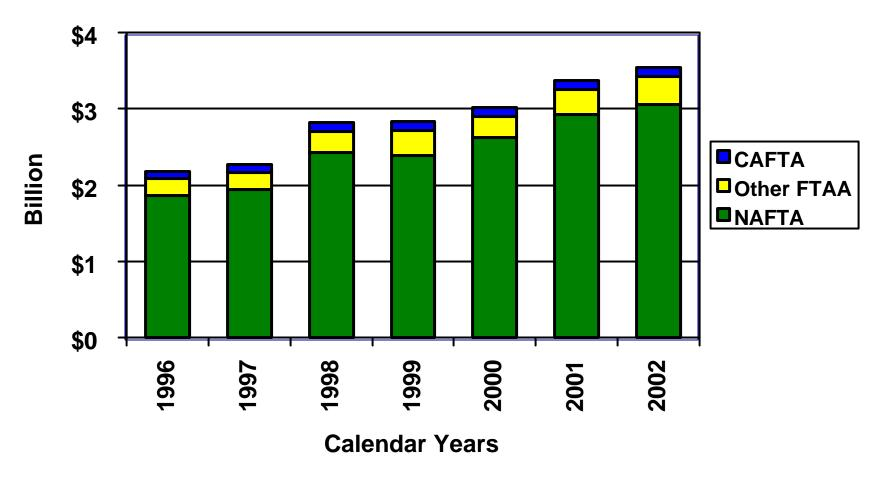
U.S. Horticultural Trade With the Western Hemisphere Highlighting U.S. Trade with FTAA and CAFTA Countries

USDA
Foreign Agricultural Service
Horticultural & Tropical Products Division
June 2003

U.S. Total Vegetable Imports

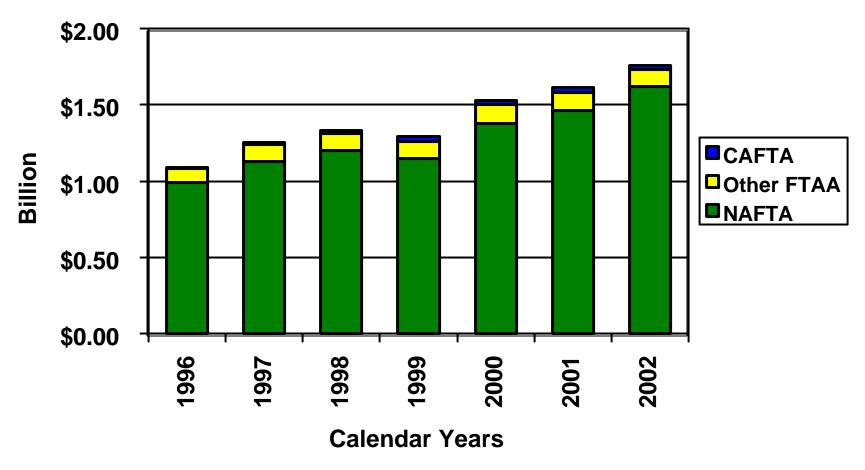
(Including Fresh, Dried, Frozen, and Prepared Preserved)



Source: Bureau of the Census, DOC Note- NAFTA includes Mexico and Canada. CAFTA is defined as the 5 countries of the proposed U.S.-Central America Free Trade Agreement (Costa Rica, El Salvador, Guatemala, Honduras, and Nicaragua). Other FTAA is defined as Western Hemisphere countries minus Canada, Mexico, Cuba, and CAFTA countries. Excludes imports of juices.

U.S. Total Vegetable Exports

(Including Fresh, Dried, Frozen, and Prepared Preserved)



Source: Bureau of the Census, DOC Note- NAFTA includes Mexico and Canada. CAFTA is defined as the 5 countries of the proposed U.S.-Central America Free Trade Agreement (Costa Rica, El Salvador, Guatemala, Honduras, and Nicaragua). Other FTAA is defined as Western Hemisphere countries minus Canada, Mexico, Cuba, and CAFTA countries. Excludes exports of juices.

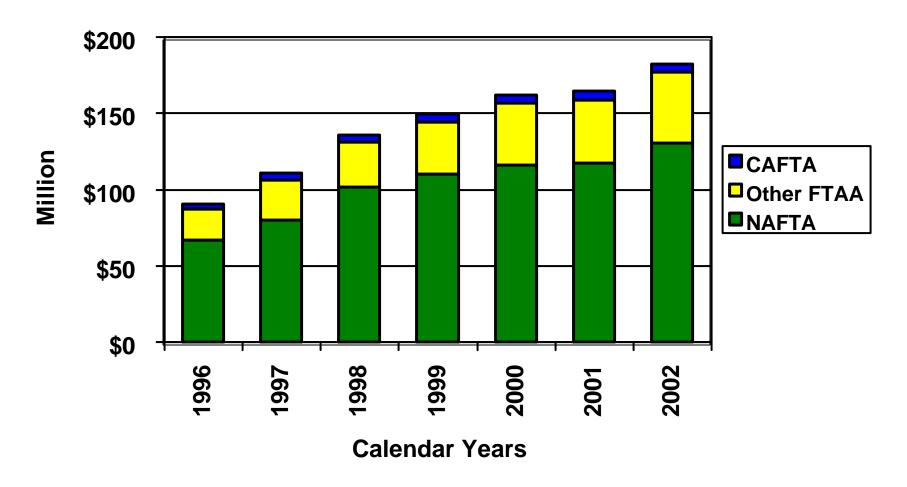
U.S. Tariffs on Selected Vegetables (Fresh, Dried, and Frozen)

U.S. Imports	Rates of Duty (ad valorem)
Fresh Leeks	20.0%
Fresh Cauliflower & Broccoli	14.0%
Fresh Brussel Sprouts	12.5%
Fresh carrots (reduced in size)	14.9%
Fresh globe artichokes	11.3%
Fresh asparagus	21.3%
Fresh spinach	20.0%
Fresh okra	20.0%
Fresh sweet corn	21.3%
Frozen potatoes	14.0%
Frozen spinach	14.0%
Frozen sweet corn	12.5%
Frozen brussel sprouts	14.9%
Frozen okra	14.9%
Onion powder	29.8%
Garlic powder	29.8%

Note: A country may be excluded from paying some or all of the above referenced duties if it falls under one of the following classifications: Generalized System of Preferences (GSP), North America Free Trade Agreement (NAFTA), Caribbean Basin Economic Act (CBI), U.S./Israel Free Trade Area, Andean Trade Preference Act, or the African Growth Opportunity Act (AGOA).

U.S. Imports of Selected Vegetables

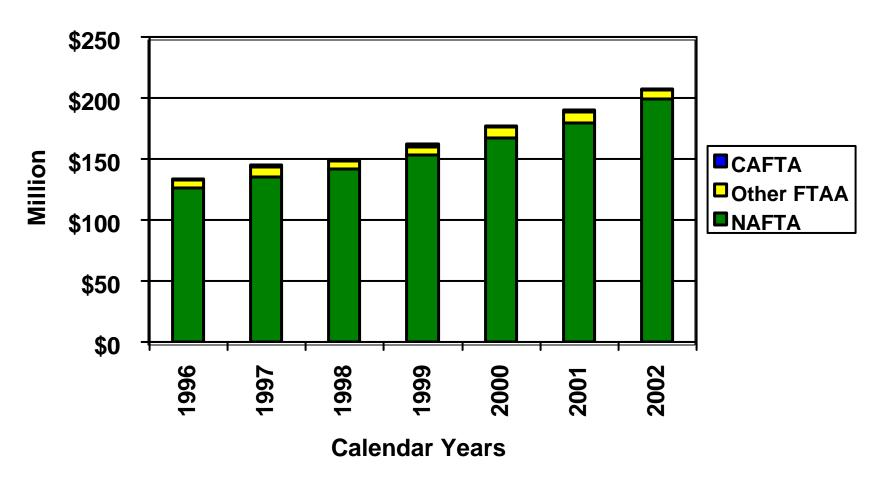
(Including Fresh, Dried, and Frozen)



Source: Bureau of the Census, DOC Note- Excludes imports of vegetable juices.

U.S. Exports of Selected Vegetables

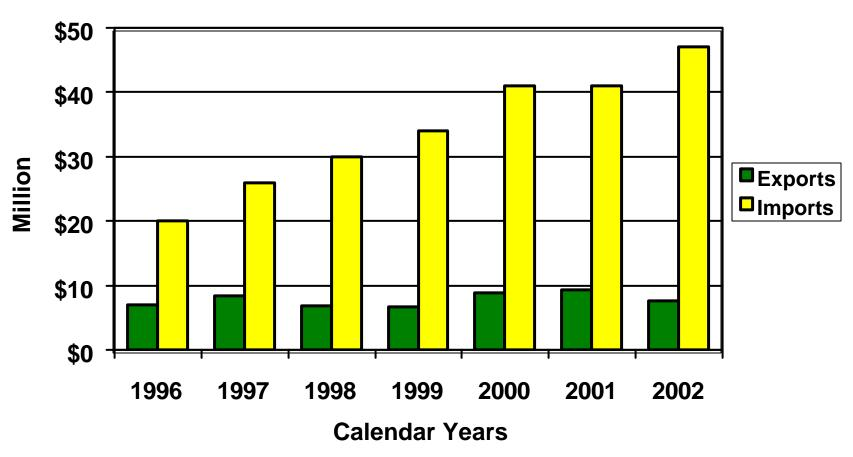
(Including Fresh, Dried, and Frozen)



Source: Bureau of the Census, DOC Note- Excludes exports of vegetable juices.

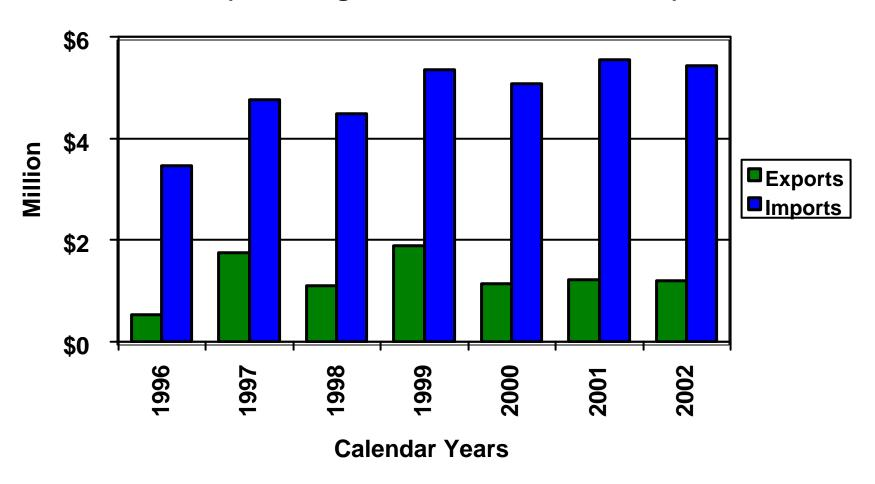
Selected Vegetables U.S. Imports from and Exports to OTHER FTAA Countries

(Including Fresh, Dried, Frozen, and Prepared Preserved)



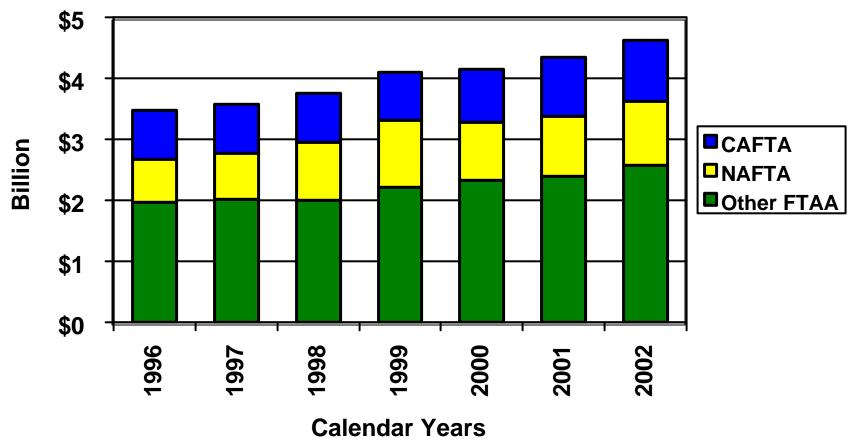
Selected Vegetables U.S. Imports from and Exports to CAFTA Countries

(Including Fresh, and Dried, Frozen)



U.S. Imports of All Fruits and Nuts

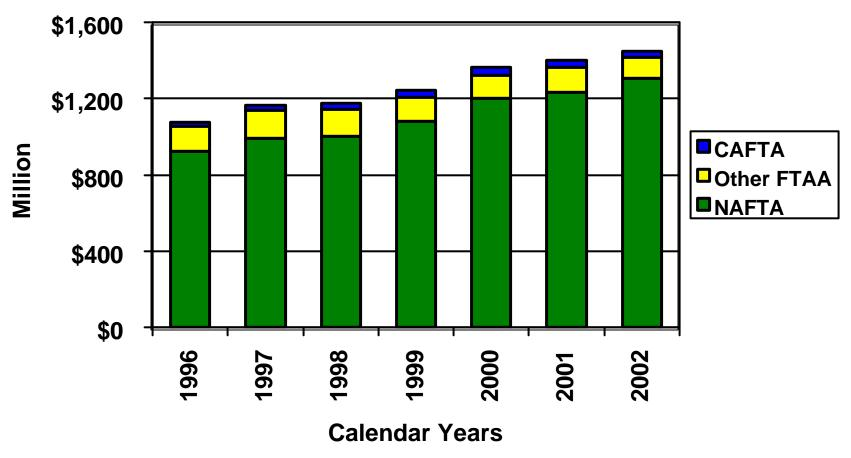
(Including Fresh, Dried, Frozen, and Processed)



Source: Bureau of the Census, DOC Note- NAFTA includes Mexico and Canada. CAFTA is defined as the 5 countries of the proposed U.S.-Central America Free Trade Agreement (Costa Rica, El Salvador, Guatemala, Honduras, and Nicaragua). Other FTAA is defined as Western Hemisphere countries minus Canada, Mexico, Cuba, and CAFTA countries. Excludes imports of juices.

U.S. Exports of All Fruits and Nuts

(Including Fresh, Dried, Frozen, and Processed)



Source: U.S. Department of Commerce, Bureau of the Census Note- NAFTA includes Mexico and Canada. CAFTA is defined as the 5 countries of the proposed U.S.-Central America Free Trade Agreement (Costa Rica, El Salvador, Guatemala, Honduras, and Nicaragua). Other FTAA is defined as Western Hemisphere countries minus Canada, Mexico, Cuba, and CAFTA countries. Excludes exports of juices.

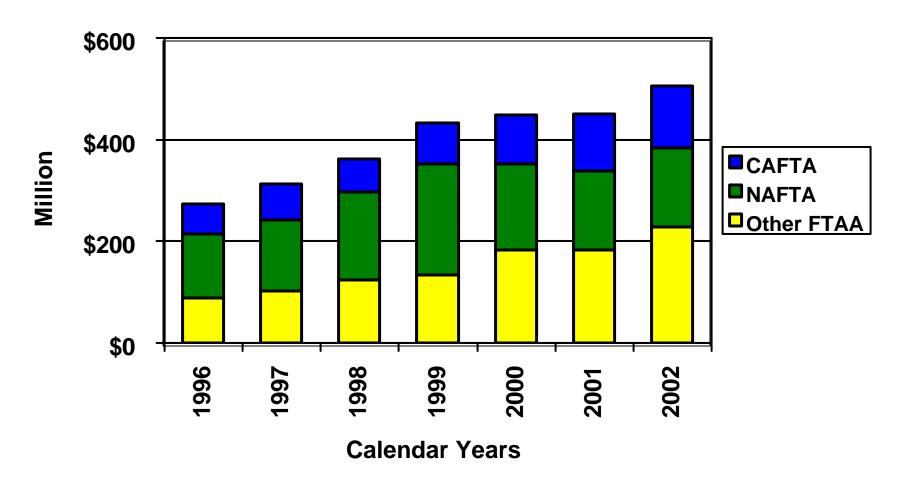
U.S. Tariffs on Selected Fruits and Nuts (Fresh, Dried, and Frozen)

U.S. Imports	Rates of Duty (ad valorem)
Almonds (fresh or dried, shelled)	\$0.24/kg
Hazelnut (fresh or dried, shelled)	\$0.141/kg
Walnuts (fresh or dried, shelled)	\$0.265/kg
Pecans (fresh or dried. Shelled)	\$0.176/kg
Dates(fresh or dried, except whole)	29.8 %
Avocados (fresh or dried)	\$0.112kg
Watermelon (entered 4/1-11/30)	17 %
Fresh Cantaloupes (entered 9/16 to following 7/30)	29.8 %
Other melons (entered 6/1 to following 11/30)	28 %
Frozen Strawberries	11.2 %
Fresh Papaya	11.2 %
Frozen Mangoes	10.9 %
Melons (frozen, w/nt sweetened)	11.2 %
Mixed Nuts and Dried Fruit	11.2 %

Note: A country may be excluded from paying some or all of the above referenced duties if it falls under one of the following classifications: Generalized System of Preferences (GSP), North America Free Trade Agreement (NAFTA), Caribbean Basin Economic Act (CBI), U.S./Israel Free Trade Area, Andean Trade Preference Act, or the African Growth Opportunity Act (AGOA).

U.S. Imports of Selected Fruits and Nuts

(Fruits Including Fresh, Dried, Frozen, and Processed)



U.S. Exports of Selected Fruits and Nuts

(Fruits Including Fresh, Dried, Frozen, and Processed)

