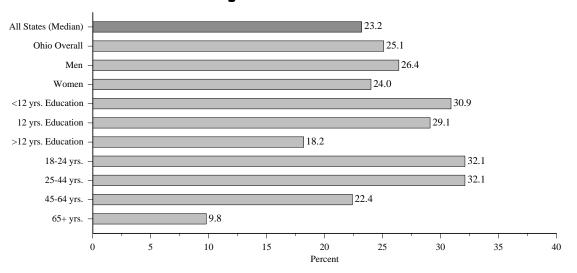
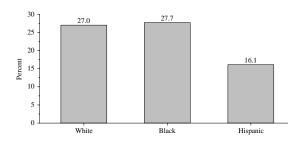
Number of Ohio youth projected to die prematurely from their smoking: 285,161

# Adult Tobacco Use in Ohio

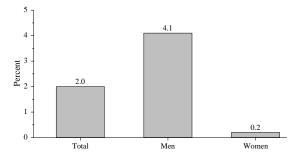
Current Cigarette Smoking Among Adults Aged 18 and Older, 1997



## Current Cigarette Smoking Among Adults by Race/Ethnicity, 1996–1997



Current Smokeless Tobacco Use Among Adults Aged 18+, 1995–1996



# **Health Impact and Costs**

Average Annual Deaths Related	Average Annual Years of	Medical Costs		
to Smoking, 1990–1994	Potential Life Lost,* 1990–1994	Related to Smoking, 1993		
Overall   19,527     Men   12,400     Women   7,128     Death Rate   364/100,000     Rank   34     (No. 1 is lowest death rate)	270,475 years or an average of 13.9 years for each death due to smoking. *Calculated to life expectancy	Ambulatory Hospital Nursing Home† Drug Other <b>Total</b>	\$484,900,000 \$765,890,000 \$840,400,000 \$129,680,000 \$273,180,000 <b>\$2,494,060,000</b>	

†Preliminary estimates

# Youth Tobacco Use

CIGARI	ette Smoki	ng Амонд Үоитн,	Smokeless Tobacco Use Among Youth,				
	Grades 9	-12, 1997	Grades 9–12, 1997 (Past Month)				
OH Boys	Ionth 36.4% 34.5% 36.9% 32.0%	Frequent 16.7% 18.2% 19.7% 16.4%	All States 9.3%   OH 10.4%   Boys 18.9%   Girls 1.7%				

Past Month = tobacco use on one or more days in the past month Frequent = tobacco use on 20+ days in the past month

•

## Number of Ohio youth exposed to ETS in the home in 1996: 919,290

# **Tobacco Control Legislation, 1998**

# **Minors' Access to Tobacco Products**

Minimum age for sale: 18

**Penalties:** Any person who sells to a minor will be guilty of a 4th degree misdemeanor and fined up to \$250.

## Illegal for minors to:

Purchase						. No
Possess .						. No
Use			•			. No

## **Restrictions on Vending Machines**

Vending machines must be located where minors cannot access them unless machines are supervised.

## Signage

Signs required on premises.

## Licensure

Retail license and vending machine license required.

## **Smokefree Indoor Air**

# **Excise Tax**

Cigarette tax per pack
Rank = 32 (No.1 is highest tax)
Federal and state taxes as a percentage of retail price
Annual gross tax revenue from cigarettes \$288,577,567

Smokeless tobacco tax: 17% of wholesale sales price.

### Advertising

No restrictions

## **State Preempts Local Laws**

No preemption

Site		Restrict	Penalties			
	100% Smokefree	Designated smoking areas with separate ventilation	Designated smoking areas required or allowed	None	To businesses	To smokers
Government worksites	<b>√</b> *					
Private worksites				1		
Restaurants				1		
Day care centers		1			1	
Home-based day care		<b>√</b> **			1	

\*By executive order.

\*\*When children are present.

# **Tobacco Economy**

### **Cigarette Sales, 1997**

Number of packages sold and taxed, per capita	
---	--

#### **Tobacco Agriculture, 1997**

Acres harvested	11,400
Production in pounds	22,300,000
Cash receipts from tobacco	\$28,948,000
Tobacco as a percentage of cash receipts from crops and all farm commodities	0.542%

#### **Tobacco Manufacturing, 1996**

None

# **Tobacco Use Prevention and Control Program**

Funding: CDC IMPACT & RWJF/AMA SmokeLess States Program Regional Network: Great Lakes Tobacco Control Coalition

# Contact

Ron Sherwood, Ohio Department of Health, P.O. Box 118, 246 N High Street, Columbus, Ohio 43266-0118 Phone: 614-466-2144 Fax: 614-644-7740 Internet Address: rsherwoo@gw.odh.state.oh.us