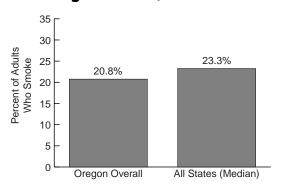


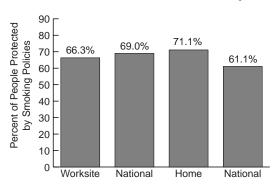
SMOKING-ATTRIBUTABLE DEATHS, 1999		Smoking-Attributable Deaths, 1999 Disease-Specific		YOUTH PROJECTED TO DIE FROM SMOKING, 1999–2000	
Overall	4,986	State Lung Cancer	85.7/100,000	Overall	73,132
Men	2,991	All States	90.2/100,000	Projected Death	
Women	1,995	State CHD*	47.2/100,000	Rate	8,639/100,000
Death Rate	278.6/100,000	All States	59.7/100,000	Projected All	
All States	295.5/100,000	State COPD [†] All States	74.3/100,000 59.7/100,000	Štates	8,830/100,000

^{*}Coronary heart disease; †chronic obstructive pulmonary disease.

Adult Cigarette Use, 2000



Environmental Tobacco Smoke, 1998-99



Youth Tobacco Use

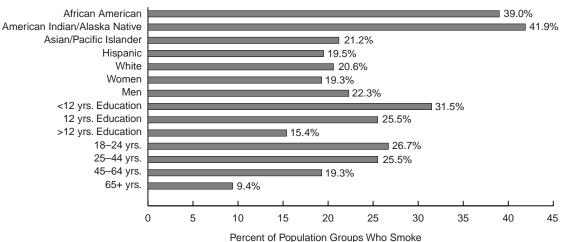
GRADES 6–8			GRADES 9–12		
Current C		Current Any	Current Cigarette	Current Any	
Smok		Tobacco Use	Smoking	Tobacco Use	
National*	11.0%	15.1%	28.0%	34.5%	
OR	n/a	n/a	n/a	n/a	
Boys	n/a	n/a	n/a	n/a	
Girls	n/a	n/a	n/a	n/a	

Current Cigarette Smoking = smoked cigarettes on ≥ 1 of the 30 days preceding the survey.

Current Any Tobacco Use = current use of cigarettes or smokeless tobacco or pipes or bidis or cigars or kreteks on ≥ 1 of the 30 days preceding the survey. Source: *National Youth Tobacco Survey, 2000.

Disparities Among Adult Population Groups, 2000*

*Calculations for racial/ethnic groups are based on combined 1999 and 2000 data.





Economic Impacts and Investments

Oregon is investing 62% of CDC's *Best Practices* lower estimated recommended funding and 25% of the upper estimated recommended funding. Oregon spent \$265 per capita on smoking-attributable direct medical expenditures. In 1998, about 13% (\$224,000,000 or \$438.97 per recipient) of all Medicaid expenditures were spent on smoking-related illnesses and diseases.

Smoking-Attributable Direct Medical Expenditures, 1998

Ambulatory	\$328,000,000
Hospital	\$182,000,000
Nursing Home	\$208,000,000
Prescription Drugs	\$74,000,000
Other	\$79,000,000
Annual Total	\$871,000,000
Annual Per Capita	\$265

Smoking-Attributable Productivity Costs, 1999

Annual Total Annual Per Capita	\$908,000,000 \$274

State Revenue from Tobacco Sales and Settlement

Tobacco settlement revenue received in 2001 \$68,264,932 Gross cigarette tax revenue collected in 2000 \$166,359,000

Cigarette tax per pack was \$0.68 in 2001

Cigarette sales were 72.0 packs per capita in 2000

Investment in Tobacco Control

Funding Source	FY02 AMOUNT	FUNDING CYCLE
State Appropriation—Settlement (Tobacco Only)	\$2,500,000	7/01–6/02
State Appropriation—Excise Tax Revenue	\$9,086,500	7/01–6/02
State Appropriation—Other	\$0	
Subtotal: State Appropriation	\$11,586,500	
Federal—CDC Office on Smoking and Health	\$1,112,463	6/01–5/02
Federal—SAMHSA	\$0	
Non-Government Source—American Legacy Foundation	\$0	
Non-Government Source—RWJF/AMA	\$353,453	6/01–5/02
Subtotal: Federal/National Sources	\$1,465,916	
FY02 Total Investment in Tobacco Control	\$13,052,416	
CDC Best Practices Recommended Annual Total (Lower E	\$21,131,000	
CDC Best Practices Recommended Annual Total (Upper E	\$52,840,000	
FY02 Per Capita Investment in Tobacco Control	\$3.75	