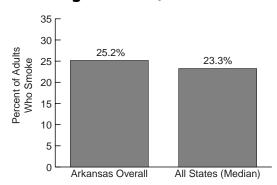


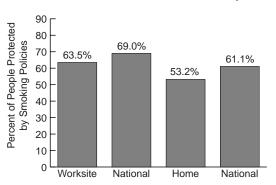
SMOKING-ATTRIBUTABLE DEATHS, 1999		SMOKING-ATTRIBUTABLE DEATHS, 1999 DISEASE-SPECIFIC		YOUTH PROJECTED TO DIE FROM SMOKING, 1999–2000	
Overall Men	4,901 3,113	State Lung Cancer All States	113.2/100,000 90.2/100,000	Overall Projected Death	66,957
Women Death Rate	1,788 343.3/100,000	State CHD* All States	70.2/100,000 59.7/100.000	Rate     Projected All	9,841/100,000
All States	295.5/100,000	State COPD† All States	71.8/100,000 59.7/100,000	States	8,830/100,000

<sup>\*</sup>Coronary heart disease; †chronic obstructive pulmonary disease.

### Adult Cigarette Use, 2000



### **Environmental Tobacco Smoke, 1998-99**



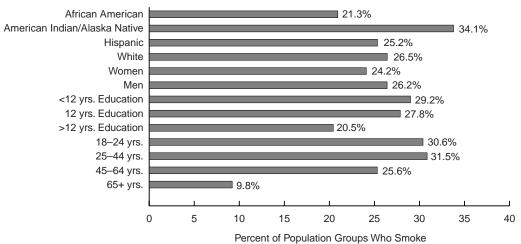
#### **Youth Tobacco Use**

GRADES 6-8			GRADES 9–12		
Current C		Current Any	Current Cigarette	Current Any	
Smok		Tobacco Use	Smoking	Tobacco Use	
National*	11.0%	15.1%	28.0%	34.5%	
AR†	15.8%	22.4%	35.8%	43.8%	
Boys†	15.7%	25.4%	37.5%	49.9%	
Girls†	15.7%	19.1%	33.7%	37.0%	

Current Cigarette Smoking = smoked cigarettes on  $\geq 1$  of the 30 days preceding the survey. Current Any Tobacco Use = current use of cigarettes or smokeless tobacco or pipes or bidis or cigars or kreteks on  $\geq 1$  of the 30 days preceding the survey. Sources: \*National Youth Tobacco Survey, 2000;  $^{\dagger}$ Arkansas Youth Tobacco Survey, 2000.

### Disparities Among Adult Population Groups, 2000\*

\*Calculations for racial/ethnic groups are based on combined 1999 and 2000 data.





### **Economic Impacts and Investments**

Arkansas is investing 79% of CDC's *Best Practices* lower estimated recommended funding and 30% of the upper estimated recommended funding. Arkansas spent \$250 per capita on smoking-attributable direct medical expenditures. In 1998, about 14% (\$189,000,000 or \$445.13 per recipient) of all Medicaid expenditures were spent on smoking-related illnesses and diseases.

# Smoking-Attributable Direct Medical Expenditures, 1998

# Smoking-Attributable Productivity Costs, 1999

Annual Total Annual Per Capita	\$1,122,000,000 \$440		

## **State Revenue from Tobacco Sales and Settlement**

Tobacco settlement revenue received in 2001 \$51,364,510 Gross cigarette tax revenue collected in 2000 \$82,409,000

Cigarette tax per pack was \$0.315 in 2001

Cigarette sales were 99.4 packs per capita in 2000

#### **Investment in Tobacco Control**

Funding Source	FY02 Amount	FUNDING CYCLE
State Appropriation—Settlement (Tobacco Only)	\$11,931,942	7/01–6/02
State Appropriation—Excise Tax Revenue	\$0	
State Appropriation—Other	\$376,256	7/01–6/02
Subtotal: State Appropriation	\$12,308,198	
Federal—CDC Office on Smoking and Health	\$1,275,017	6/01-5/02
Federal—SAMHSA	\$153,346	10/01-9/02
Non-Government Source—American Legacy Foundation	\$0	
Non-Government Source—RWJF/AMA	\$381,867	6/01-5/02
Subtotal: Federal/National Sources	\$1,810,230	
FY02 Total Investment in Tobacco Control	\$14,118,428	
CDC Best Practices Recommended Annual Total (Lower	\$17,906,000	
CDC Best Practices Recommended Annual Total (Upper	\$46,445,000	
FY02 Per Capita Investment in Tobacco Control	\$5.30	