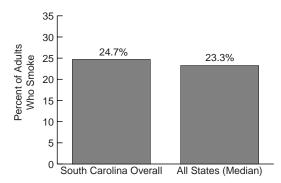
Health Impacts

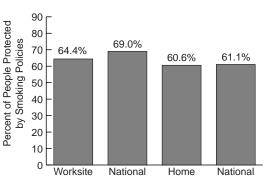
Smoking-Attributable Deaths, YOUTH PROJECTED Smoking-Attributable Deaths. 1999 TO DIE FROM SMOKING, 1999 1999-2000 DISEASE-SPECIFIC Overall 5,992 State Lung Cancer 96.5/100.000 Overall 90,715 Men 3,915 All States 90.2/100,000 Projected Death Women State CHD* 8,985/100,000 2,077 64.1/100,000 Řate 315.6/100,000 Projected All Death Rate All States 59.7/100,000 All States 295.5/100,000 State COPD[†] 69.5/100.000 **Š**tates 8,830/100,000 All States 59.7/100,000

*Coronary heart disease; [†]chronic obstructive pulmonary disease.

Adult Cigarette Use, 2000



Environmental Tobacco Smoke, 1998–99



Youth Tobacco Use

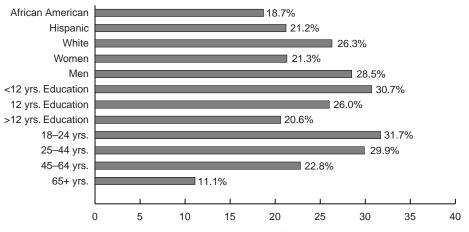
GRADES 6–8			GRADES 9–12	
Current C		Current Any	Current Cigarette	Current Any
Smok		Tobacco Use	Smoking	Tobacco Use
National*	11.0%	15.1%	28.0%	34.5%
SC†	n/a	n/a	36.0%	41.5%
Boys†	n/a	n/a	37.7%	46.4%
Girls†	n/a	n/a	34.2%	36.8%

Current Cigarette Smoking = smoked cigarettes on ≥ 1 of the 30 days preceding the survey.

Current Any Tobacco Use = current use of cigarettes or smokeless tobacco or pipes or bidis or cigars or kreteks on ≥ 1 of the 30 days preceding the survey. Sources: *National Youth Tobacco Survey, 2000; [†]South Carolina Youth Risk Behavior Survey, 1999.

Disparities Among Adult Population Groups, 2000*

*Calculations for racial/ethnic groups are based on combined 1999 and 2000 data.





Percent of Population Groups Who Smoke

Economic Impacts and Investments

South Carolina is investing 14% of CDC's *Best Practices* lower estimated recommended funding and 5% of the upper estimated recommended funding. South Carolina spent \$223 per capita on smoking-attributable direct medical expenditures. In 1998, about 14% (\$307,000,000 or \$516.11 per recipient) of all Medicaid expenditures were spent on smoking-related illnesses and diseases.

Smoking-Attributable		Smoking-Attributable	
Direct Medical Expenditures, 1998		Productivity Costs, 1999	
Ambulatory Hospital Nursing Home Prescription Drugs Other Annual Total Annual Per Capita	\$283,000,000 \$238,000,000 \$182,000,000 \$80,000,000 \$72,000,000 \$855,000,000 \$223	Annual Total Annual Per Capita	\$1,672,000, \$

State Revenue from Tobacco Sales and Settlement

Obacco settlement revenue received in 2001 Gross cigarette tax revenue collected in 2000 Cigarette tax per pack was \$0.07 in 2001 Cigarette sales were 103.9 packs per capita in 2	\$72,961,122 \$28,077,000
--	------------------------------

Investment in Tobacco Control

FUNDING SOURCE	FY02 Amount	FUNDING CYCLE
State Appropriation—Settlement (Tobacco Only)	\$1,620,470	7/01-6/02
State Appropriation—Excise Tax Revenue	\$0	
State Appropriation—Other	\$62,809	7/01–6/02
Subtotal: State Appropriation	\$1,683,279	
Federal—CDC Office on Smoking and Health	\$1,200,000	6/01-5/02
Federal—SAMHSA	\$190,000	10/01-9/02
Non-Government Source—American Legacy Foundation	\$175,583	10/00-9/01
Non-Government Source—RWJF/AMA	\$0	
Subtotal: Federal/National Sources	\$1,565,583	
FY02 Total Investment in Tobacco Control	\$3,248,862	
CDC Best Practices Recommended Annual Total (Lower H	\$23,905,000	
CDC Best Practices Recommended Annual Total (Upper H	\$62,013,000	
FY02 Per Capita Investment in Tobacco Control	\$0.80	