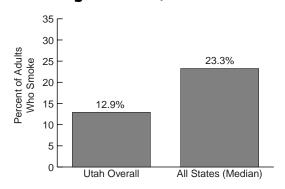


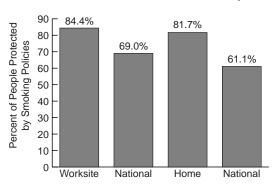
SMOKING-ATTRIBUTABLE DEATHS, 1999		SMOKING-ATTRIBUTABLE DEATHS, 1999 DISEASE-SPECIFIC		YOUTH PROJECTED TO DIE FROM SMOKING, 1999–2000	
Overall Men Women	1,218 828 390	State Lung Cancer All States State CHD*	38.7/100,000 90.2/100,000 27.2/100,000	Overall Projected Death Rate	38,325 5,333/100,000
Death Rate All States	159.8/100,000 295.5/100,000	All States State COPD† All States	59.7/100,000 50.4/100,000 59.7/100,000	Projected All States	8,830/100,000

<sup>\*</sup>Coronary heart disease; †chronic obstructive pulmonary disease.

# Adult Cigarette Use, 2000



# **Environmental Tobacco Smoke, 1998-99**



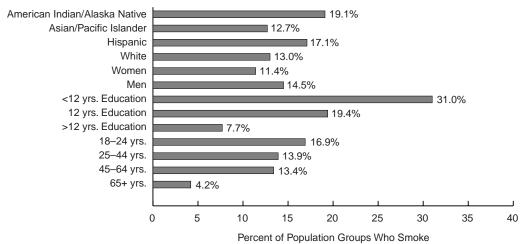
#### **Youth Tobacco Use**

GRADES 6–8			GRADES 9–12		
Current Cigarette		Current Any	Current Cigarette	Current Any	
Smoking		Tobacco Use	Smoking	Tobacco Use	
National*	11.0%	15.1%	28.0%	34.5%	
UT†	n/a	n/a	11.9%	14.5%	
Boys†	n/a	n/a	11.7%	16.2%	
Girls†	n/a	n/a	11.8%	12.2%	

Current Cigarette Smoking = smoked cigarettes on  $\geq 1$  of the 30 days preceding the survey. Current Any Tobacco Use = current use of cigarettes or smokeless tobacco or pipes or bidis or cigars or kreteks on  $\geq 1$  of the 30 days preceding the survey. Sources: \*National Youth Tobacco Survey, 2000;  $^{\dagger}$ Utah Youth Risk Behavior Survey, 1999.

# **Disparities Among Adult Population Groups, 2000\***

\*Calculations for racial/ethnic groups are based on combined 1999 and 2000 data.



### **Economic Impacts and Investments**

Utah is investing 11% of CDC's Best Practices lower estimated recommended funding and 5% of the upper estimated recommended funding. Utah spent \$130 per capita on smoking-attributable direct medical expenditures. In 1998, about 12% (\$81,000,000 or \$373.05 per recipient) of all Medicaid expenditures were spent on smoking-related illnesses and diseases.

## **Smoking-Attributable Direct Medical Expenditures, 1998**

# Smoking-Attributable **Productivity Costs, 1999**

Annual Total Annual Per Capita	\$244,000,000 \$115		

### State Revenue from Tobacco Sales and Settlement

Tobacco settlement revenue received in 2001 \$27,593,646 Gross cigarette tax revenue collected in 2000 \$46,235,000

Cigarette tax per pack was \$0.515 in 2001

Cigarette sales were 40.7 packs per capita in 2000

#### **Investment in Tobacco Control**

Funding Source	FY02 AMOUNT	FUNDING CYCLE
State Appropriation—Settlement (Tobacco Only)*	\$0	
State Appropriation—Excise Tax Revenue	\$250,000	7/01–6/02
State Appropriation—Other	\$0	
Subtotal: State Appropriation	\$250,000	
Federal—CDC Office on Smoking and Health	\$1,268,944	6/01-5/02
Federal—SAMHSA	\$0	
Non-Government Source—American Legacy Foundation†	\$0	
Non-Government Source—RWJF/AMA	\$199,885	4/01–3/02
Subtotal: Federal/National Sources	\$1,468,829	
FY02 Total Investment in Tobacco Control	\$1,718,829	
CDC Best Practices Recommended Annual Total (Lower Ed	\$15,230,000	
CDC Best Practices Recommended Annual Total (Upper Es	\$33,383,000	
FY02 Per Capita Investment in Tobacco Control	\$0.75	

<sup>\*</sup>A total of \$4,039,800 was appropriated to the Department of Health Community and Family Services for tobacco, alcohol, and drug prevention programs. An additional \$2,000,000 may be appropriated as a supplemental for FY02 per Senate Bill 15 in the upcoming 2002 general session.

Ton October 1, 2001, Utah received \$467,635 from the American Legacy Foundation.