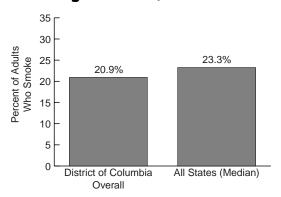


Health Impacts

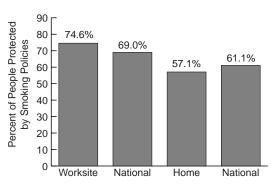
Smoking-Attributable Deaths, 1999		SMOKING-ATTRIBUTABLE DEATHS, 1999 DISEASE-SPECIFIC		YOUTH PROJECTED TO DIE FROM SMOKING, 1999–2000	
Overall Men Women Death Rate	721 456 265 250.4/100,000	State Lung Cancer All States State CHD* All States	80.0/100,000 90.2/100,000 50.4/100,000 59.7/100,000	Overall Projected Death Rate Projected All	7,786 6,771/100,000
All States	295.5/100,000	State COPD† All States	38.7/100,000 59.7/100,000	States	8,830/100,000

^{*}Coronary heart disease; †chronic obstructive pulmonary disease.

Adult Cigarette Use, 2000



Environmental Tobacco Smoke, 1998-99



Youth Tobacco Use

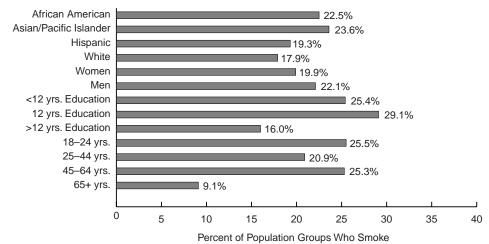
Grades 6–8			GRADES 9–12		
Current C		Current Any	Current Cigarette	Current Any	
Smok		Tobacco Use	Smoking	Tobacco Use	
National*	11.0%	15.1%	28.0%	34.5%	
DC†	9.4%	14.2%	14.7%	21.0%	
Boys†	8.7%	15.2%	16.9%	24.9%	
Girls†	10.1%	13.4%	12.3%	16.5%	

Current Cigarette Smoking = smoked cigarettes on ≥ 1 of the 30 days preceding the survey.

Current Any Tobacco Use = current use of cigarettes or smokeless tobacco or pipes or bidis or cigars or kreteks on ≥ 1 of the 30 days preceding the survey. Sources: *National Youth Tobacco Survey, 2000; †District of Columbia Youth Tobacco Survey, 2000.

Disparities Among Adult Population Groups, 2000*

*Calculations for racial/ethnic groups are based on combined 1999 and 2000 data.





Economic Impacts and Investments

The District of Columbia is investing 8% of CDC's *Best Practices* lower estimated recommended funding and 4% of the upper estimated recommended funding. The District of Columbia spent \$364 per capita on smoking-attributable direct medical expenditures. In 1998, about 9% (\$61,000,000 or \$367.58 per recipient) of all Medicaid expenditures were spent on smoking-related illnesses and diseases.

Smoking-Attributable Direct Medical Expenditures, 1998

Smoking-Attributable Productivity Costs, 1999

Annual Total Annual Per Capita	\$212,000,000 \$408

State Revenue from Tobacco Sales and Settlement

Tobacco settlement revenue received in 2001

not available \$17,050,000

Gross cigarette tax revenue collected in 2000

Cigarette tax per pack was \$0.65 in 2001

Cigarette sales were 50.2 packs per capita in 2000

Investment in Tobacco Control

Funding Source	FY02 AMOUNT	FUNDING CYCLE
State Appropriation—Settlement (Tobacco Only)	\$0	
State Appropriation—Excise Tax Revenue	\$0	
State Appropriation—Other	\$0	
Subtotal: State Appropriation	\$0	
Federal—CDC Office on Smoking and Health	\$448,157	6/01-5/02
Federal—SAMHSA	\$36,292	10/01-9/02
Non-Government Source—American Legacy Foundation	\$100,000	10/00-9/02
Non-Government Source—RWJF/AMA	\$0	
Subtotal: Federal/National Sources	\$584,449	
FY02 Total Investment in Tobacco Control	\$584,449	
CDC Best Practices Recommended Annual Total (Lower E	\$7,479,000	
CDC Best Practices Recommended Annual Total (Upper E	\$14,571,000	
FY02 Per Capita Investment in Tobacco Control	\$1.03	