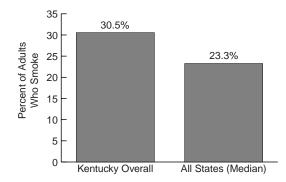
Health Impacts

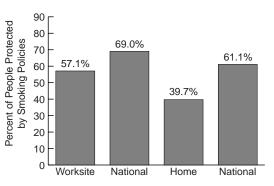
Smoking-Attributable Deaths, 1999	Smoking-Attributable Deaths, 1999 Disease-Specific		Youth Projected to Die from Smoking, 1999–2000	
Overall7,791Men4,836Women2,955Death Rate387.1/100,000All States295.5/100,000	State Lung Cancer All States State CHD* All States State COPD† All States	121.4/100,000 90.2/100,000 78.6/100,000 59.7/100,000 91.6/100,000 59.7/100,000	Overall Projected Death Rate Projected All States	114,995 11,559/100,000 8,830/100,000

*Coronary heart disease; [†]chronic obstructive pulmonary disease.

Adult Cigarette Use, 2000



Environmental Tobacco Smoke, 1998-99



Youth Tobacco Use

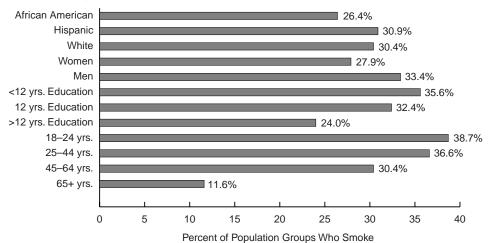
GRADES 6–8		GRADES 9–12		
Current C		Current Any	Current Cigarette	Current Any
Smok		Tobacco Use	Smoking	Tobacco Use
National*	11.0%	15.1%	28.0%	34.5%
KY†	21.5%	28.3%	37.4%	46.2%
Boys†	21.9%	33.0%	35.6%	50.2%
Girls†	21.1%	23.2%	39.0%	41.8%

Current Cigarette Smoking = smoked cigarettes on ≥ 1 of the 30 days preceding the survey.

Current Any Tobacco Use = current use of cigarettes or smokeless tobacco or pipes or bidis or cigars or kreteks on ≥ 1 of the 30 days preceding the survey. Sources: *National Youth Tobacco Survey, 2000; [†]Kentucky Youth Tobacco Survey, 2000.

Disparities Among Adult Population Groups, 2000*

*Calculations for racial/ethnic groups are based on combined 1999 and 2000 data.





Economic Impacts and Investments

Kentucky is investing 20% of CDC's *Best Practices* lower estimated recommended funding and 7% of the upper estimated recommended funding. Kentucky spent \$298 per capita on smoking-attributable direct medical expenditures. In 1998, about 15% (\$380,000,000 or \$589.46 per recipient) of all Medicaid expenditures were spent on smoking-related illnesses and diseases.

Smoking-Attributable Direct Medical Expenditures, 1998

Smoking-Attributable Productivity Costs, 1999

Ambulatory	\$371,000,000	Annual Total	\$1,841,000,000
Hospital	\$313,000,000	Annual Per Capita	\$465
Nursing Home	\$299,000,000		
Prescription Drugs	\$108,000,000		
Other	\$80,000,000		
Annual Total	\$1,171,000,000		
Annual Per Capita	\$298		

State Revenue from Tobacco Sales and Settlement

|--|

Investment in Tobacco Control

Funding Source	FY02 Amount	FUNDING CYCLE
State Appropriation—Settlement (Tobacco Only)*	\$3,040,000	7/01-6/02
State Appropriation—Excise Tax Revenue	\$0	
State Appropriation—Other	\$0	
Subtotal: State Appropriation	\$3,040,000	
Federal—CDC Office on Smoking and Health	\$1,128,413	6/01-5/02
Federal—SAMHSA	\$182,208	10/01-9/02
Non-Government Source—American Legacy Foundation	\$99,261	10/00-9/01
Non-Government Source—RWJF/AMA	\$462,814	3/01-2/02
Subtotal: Federal/National Sources		
FY02 Total Investment in Tobacco Control	\$4,912,696	
CDC Best Practices Recommended Annual Total (Lower E	\$25,090,000	
CDC Best Practices Recommended Annual Total (Upper E	\$69,895,000	
FY02 Per Capita Investment in Tobacco Control	\$1.21	

*An additional \$2,500,000 was appropriated to the Kentucky Agency for Substance Abuse for smoking cessation and other substance abuse programs.