Health Impacts

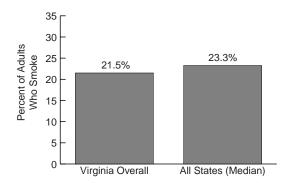


/irgi

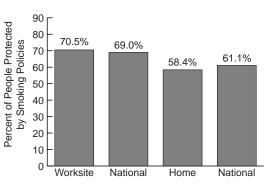
Smoking-Attributable Deaths, YOUTH PROJECTED Smoking-Attributable Deaths. 1999 TO DIE FROM SMOKING, 1999 1999-2000 DISEASE-SPECIFIC Overall 9,157 State Lung Cancer 94.9/100.000 Overall 134,529 Men 5,604 All States 90.2/100,000 Projected Death Women 3,553 State CHD* 54.0/100,000 7,739/100,000 Řate 290.8/100,000 Projected All Death Rate All States 59.7/100,000 All States 295.5/100,000 State COPD[†] 65.6/100.000 **Š**tates 8,830/100,000 All States 59.7/100,000

*Coronary heart disease; [†]chronic obstructive pulmonary disease.

Adult Cigarette Use, 2000



Environmental Tobacco Smoke, 1998–99



Youth Tobacco Use

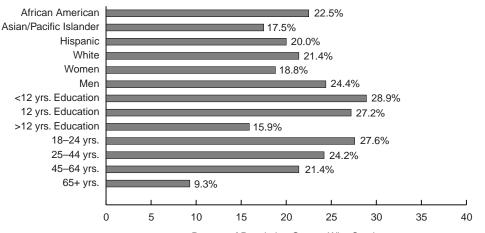
GRADES 6–8			GRADES 9–12	
Current C		Current Any	Current Cigarette	Current Any
Smok		Tobacco Use	Smoking	Tobacco Use
National*	11.0%	15.1%	28.0%	34.5%
VA	n/a	n/a	n/a	n/a
Boys	n/a	n/a	n/a	n/a
Girls	n/a	n/a	n/a	n/a

Current Cigarette Smoking = smoked cigarettes on ≥ 1 of the 30 days preceding the survey.

Current Any Tobacco Use = current use of cigarettes or smokeless tobacco or pipes or bidis or cigars or kreteks on ≥ 1 of the 30 days preceding the survey. Source: *National Youth Tobacco Survey, 2000.

Disparities Among Adult Population Groups, 2000*

*Calculations for racial/ethnic groups are based on combined 1999 and 2000 data.





Economic Impacts and Investments

Virginia is investing 44% of CDC's *Best Practices* lower estimated recommended funding and 16% of the upper estimated recommended funding. Virginia spent \$240 per capita on smoking-attributable direct medical expenditures. In 1998, about 14% (\$313,000,000 or \$479.69 per recipient) of all Medicaid expenditures were spent on smoking-related illnesses and diseases.

Smoking-AttributableSmoking-AttributableDirect Medical Expenditures, 1998Productivity Costs, 1999

\$2,080,000,000 Ambulatory \$597,000,000 Annual Total Hospital Annual Per Capita \$303 \$406,000,000 Nursing Home \$353,000,000 Prescription Drugs \$150,000,000 Other \$123,000,000 Annual Total \$1,629,000,000 Annual Per Capita \$240

State Revenue from Tobacco Sales and Settlement

|--|--|

Investment in Tobacco Control

Funding Source	FY02 Amount	FUNDING CYCLE
State Appropriation—Settlement (Tobacco Only)	\$15,807,984	7/01-6/02
State Appropriation—Excise Tax Revenue	\$0	
State Appropriation—Other	\$0	
Subtotal: State Appropriation	\$15,807,984	
Federal—CDC Office on Smoking and Health	\$1,131,145	6/01-5/02
Federal—SAMHSA	\$0	
Non-Government Source—American Legacy Foundation	\$0	
Non-Government Source—RWJF/AMA	\$0	
Subtotal: Federal/National Sources	\$1,131,145	
FY02 Total Investment in Tobacco Control	\$16,939,129	
CDC Best Practices Recommended Annual Total (Lower E	\$38,866,000	
CDC Best Practices Recommended Annual Total (Upper E	\$106,854,000	
FY02 Per Capita Investment in Tobacco Control	\$2.36	