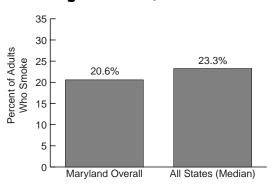
Health Impacts

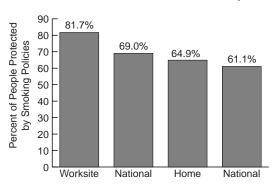
SMOKING-ATTRIBUTABLE DEATHS, 1999		SMOKING-ATTRIBUTABLE DEATHS, 1999 DISEASE-SPECIFIC		YOUTH PROJECTED TO DIE FROM SMOKING, 1999–2000	
Overall	6,831	State Lung Cancer	93.2/100,000	Overall	104,889
Men	3,987	All States	90.2/100,000	Projected Death	
Women	2,844	State CHD*	59.8/100,000	Řate	7,734/100,000
Death Rate	283.3/100,000	All States	59.7/100,000	Projected All	
All States	295.5/100,000	State COPD [†]	61.2/100,000	Štates	8,830/100,000
		All States	59.7/100,000		

^{*}Coronary heart disease; †chronic obstructive pulmonary disease.

Adult Cigarette Use, 2000



Environmental Tobacco Smoke, 1998-99



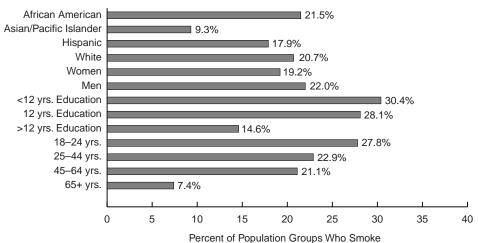
Youth Tobacco Use

Grades 6–8			GRADES 9–12		
Current C		Current Any	Current Cigarette	Current Any	
Smok		Tobacco Use	Smoking	Tobacco Use	
National*	11.0%	15.1%	28.0%	34.5%	
MD†	7.3%	11.8%	23.7%	29.9%	
Boys†	7.3%	12.5%	23.3%	32.1%	
Girls†	7.3%	10.8%	23.8%	27.4%	

Current Cigarette Smoking = smoked cigarettes on ≥ 1 of the 30 days preceding the survey. Current Any Tobacco Use = current use of cigarettes or smokeless tobacco or pipes or bidis or cigars or kreteks on ≥ 1 of the 30 days preceding the survey. Sources: *National Youth Tobacco Survey, 2000; † Maryland Youth Tobacco Survey, 2000.

Disparities Among Adult Population Groups, 2000*

*Calculations for racial/ethnic groups are based on combined 1999 and 2000 data.





Economic Impacts and Investments

Maryland is investing 107% of CDC's Best Practices lower estimated recommended funding and 41% of the upper estimated recommended funding. Maryland spent \$299 per capita on smoking-attributable direct medical expenditures. In 1998, about 15% (\$372,000,000 or \$663.31 per recipient) of all Medicaid expenditures were spent on smoking-related illnesses and diseases.

Smoking-Attributable Direct Medical Expenditures, 1998

Ambulatory	\$588,000,000
Hospital	\$309,000,000
Nursing Home	\$400,000,000
Prescription Drugs	\$129,000,000
Other	\$107,000,000
Annual Total	\$1,533,000,000
Annual Per Capita	\$299

Smoking-Attributable Productivity Costs, 1999

Annual Total Annual Per Capita	\$1,555,000,000 \$301		

State Revenue from Tobacco Sales and Settlement

Tobacco settlement revenue received in 2001 \$140,202,664 Gross cigarette tax revenue collected in 2000 \$200,760,000

Cigarette tax per pack was \$0.66 in 2001

Cigarette sales were 57.7 packs per capita in 2000

Investment in Tobacco Control

FUNDING SOURCE	FY02 AMOUNT	FUNDING CYCLE
State Appropriation—Settlement (Tobacco Only)*	\$30,671,765	7/01–6/02
State Appropriation—Excise Tax Revenue	\$0	
State Appropriation—Other	\$0	
Subtotal: State Appropriation	\$ 30,671,765	
Federal—CDC Office on Smoking and Health	\$1,370,605	6/01–5/02
Federal—SAMHSA	\$0	
Non-Government Source—American Legacy Foundation	\$0	
Non-Government Source—RWJF/AMA	\$257,036	6/01-5/02
Subtotal: Federal/National Sources	\$1,627,641	
FY02 Total Investment in Tobacco Control	\$32,299,406	
CDC Best Practices Recommended Annual Total (Lower	\$30,301,000	
CDC Best Practices Recommended Annual Total (Upper	\$78,601,000	
FY02 Per Capita Investment in Tobacco Control	\$6.04	

^{*}A total of \$10,674,000 of the \$30,671,756 may not be expended until the Secretary of Budget and Management determines that sufficient tobacco settlement funds are available. An additional \$1,177,408 is budgeted by the Department of Health from general fund revenue for tobacco control.