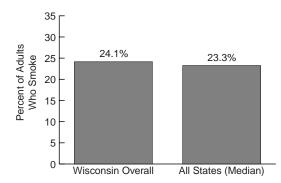
Health Impacts

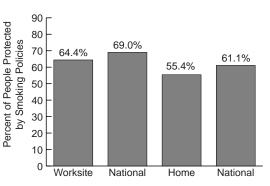
Smoking-Attributable Deaths, YOUTH PROJECTED Smoking-Attributable Deaths. 1999 TO DIE FROM SMOKING, 1999 1999-2000 DISEASE-SPECIFIC 7,850 Overall Overall State Lung Cancer 79.6/100.000 136,373 Men 4,625 90.2/100,000 Projected Death All States Women 3,225 State CHD* 58.8/100,000 9,963/100,000 Řate Projected All Death Rate 278.2/100,000 All States 59.7/100,000 All States 295.5/100,000 State COPD[†] 61.8/100,000 **Š**tates 8,830/100,000 All States 59.7/100,000

*Coronary heart disease; [†]chronic obstructive pulmonary disease.

Adult Cigarette Use, 2000



Environmental Tobacco Smoke, 1998-99



Youth Tobacco Use

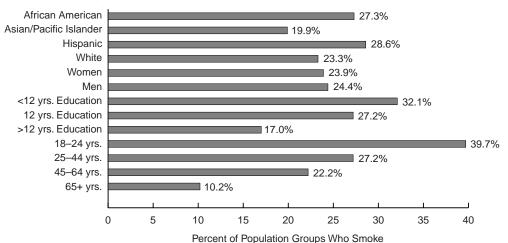
GRADES 6–8			GRADES 9–12		
Current C		Current Any	Current Cigarette	Current Any	
Smok		Tobacco Use	Smoking	Tobacco Use	
National*	11.0%	15.1%	28.0%	34.5%	
WI†	12.2%	16.1%	32.9%	39.4%	
Boys†	11.9%	17.7%	31.0%	42.1%	
Girls†	12.7%	14.4%	35.0%	36.2%	

Current Cigarette Smoking = smoked cigarettes on ≥ 1 of the 30 days preceding the survey.

Current Any Tobacco Use = current use of cigarettes or smokeless tobacco or pipes or bidis or cigars or kreteks on ≥ 1 of the 30 days preceding the survey. Sources: *National Youth Tobacco Survey, 2000; [†]Wisconsin Youth Tobacco Survey, 2000.

Disparities Among Adult Population Groups, 2000*

*Calculations for racial/ethnic groups are based on combined 1999 and 2000 data.





Economic Impacts and Investments

Wisconsin is investing 24% of CDC's *Best Practices* lower estimated recommended funding and 9% of the upper estimated recommended funding. Wisconsin spent \$303 per capita on smoking-attributable direct medical expenditures. In 1998, about 14% (\$375,000,000 or \$722.80 per recipient) of all Medicaid expenditures were spent on smoking-related illnesses and diseases.

Smoking-Attributable Direct Medical Expenditures, 1998

Smoking-Attributable Productivity Costs, 1999

Ambulatory	\$570,000,000	Annual Total	\$1,413,000,000
Hospital	\$322,000,000	Annual Per Capita	\$269
Nursing Home	\$475,000,000		
Prescription Drugs	\$121,000,000		
Other	\$92,000,000		
Annual Total	\$1,580,000,000		
Annual Per Capita	\$303		

State Revenue from Tobacco Sales and Settlement

Tobacco settlement revenue received in 2001 Gross cigarette tax revenue collected in 2000 Cigarette tax per pack was \$0.77 in 2001 Cigarette sales were 80.1 packs per capita in 200	\$123,248,769 \$251,616,000
--	--------------------------------

Investment in Tobacco Control

Funding Source	FY02 Amount	FUNDING CYCLE
State Appropriation—Settlement (Tobacco Only)*	\$5,532,300	7/01-6/02
State Appropriation—Excise Tax Revenue	\$0	
State Appropriation—Other	\$0	
Subtotal: State Appropriation	\$5,532,300	
Federal—CDC Office on Smoking and Health	\$1,298,146	6/01-5/02
Federal—SAMHSA	\$76,000	10/01-9/02
Non-Government Source—American Legacy Foundation	\$77,330	10/00-9/01
Non-Government Source-RWJF/AMA	\$485,819	3/01-2/02
Subtotal: Federal/National Sources	\$1,937,295	
FY02 Total Investment in Tobacco Control	\$7,469,595	
CDC Best Practices Recommended Annual Total (Lower E	\$31,158,000	
CDC Best Practices Recommended Annual Total (Upper E	\$82,381,000	
FY02 Per Capita Investment in Tobacco Control	\$1.38	

*In FY02, \$500,000 was appropriated to the Medical College of Wisconsin for tobacco research. An additional \$9,304,000 was carried over from FY01 to be used for tobacco control in FY02.