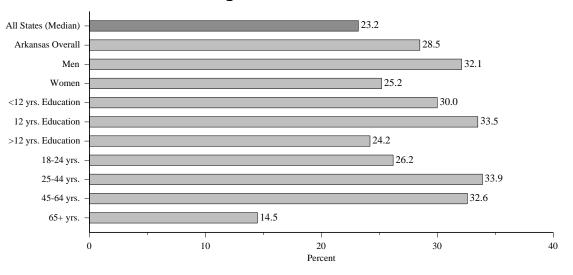
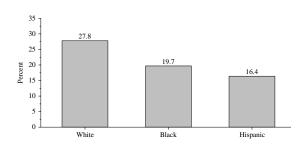
Number of Arkansas youth projected to die prematurely from their smoking: 49,821

## Adult Tobacco Use in Arkansas

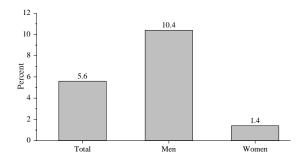
Current Cigarette Smoking Among Adults Aged 18 and Older, 1997



### Current Cigarette Smoking Among Adults by Race/Ethnicity, 1996–1997



#### Current Smokeless Tobacco Use Among Adults Aged 18+, 1995–1996



\*\*Preliminary estimates

# **Health Impact and Costs**

Average Annual Deaths Related	Average Annual Years of	Medical Costs			
to Smoking, 1991–1994†	Potential Life Lost,* 1991–1994†	Related to Smoking, 1993			
Overall   5,271     Men   3,652     Women   1,619     Death Rate   405/100,000     Rank   48     (No. 1 is lowest death rate)	71,690 years or an average of 13.6 years for each death due to smoking. *Calculated to life expectancy	Ambulatory   \$83,790,000     Hospital   \$125,000,000     Nursing Home**   \$120,690,000     Drug   \$28,760,000     Other   \$54,460,000     Total   \$412,700,000			

†Estimates only include data from 1991, 1993, and 1994.

# Youth Tobacco Use

Cigarette Smokin Grades 9-		Smokeless Tobacco Use Among Your Grades 9–12, 1997 (Past Month)					
Past Month     All States   36.4%     AR   43.2%     Boys   45.6%     Girls   40.8%	Frequent 16.7% 23.3% 24.8% 21.7%	All States 9.3%   AR 13.8%   Boys 24.9%   Girls 2.5%					

CENTERS FOR DISEASE CONT AND PROPERTY

Arkansas

Past Month = tobacco use on one or more days in the past month Frequent = tobacco use on 20+ days in the past month

### Number of Arkansas youth exposed to ETS in the home in 1996: 177,686

## **Tobacco Control Legislation, 1998**

### **Minors' Access to Tobacco Products**

#### Minimum age for sale: 18

**Penalties:** Any person who sells to a minor will be guilty of a misdemeanor and fined \$100. Revocation/suspension of license for violation.

## Illegal for minors to:

Purch	as	e						•	•		•	. No
Posses	SS								•			. No
Use .	•		•	•	•	•	•	•	•	•	•	. No

#### **Restrictions on Vending Machines**

Vending machines must be located where minors cannot access them, unless machines are supervised.

#### Signage

Signs required on premises and affixed to vending machines.

### Licensure

Retail license and vending machine license required.

## **Excise Tax**

Cigarette tax per pack
Rank = 29 (No. 1 is highest tax)
Federal and state taxes as a percentage of retail price
Annual gross tax revenue
from cigarettes \$85,952,917

Smokeless tobacco tax: 23% of manufacturer's selling price.

#### Advertising

No restrictions

### **State Preempts Local Laws**

No preemption

### **Smokefree Indoor Air**

Site		Restrict	Penalties			
	100% Smokefree	Designated smoking areas with separate ventilation	Designated smoking areas required or allowed	None	To businesses	To smokers
Government worksites				1		
Private worksites				1		
Restaurants				1		
Day care centers	1					1
Home-based day care*						

\*Language does not specify home-based day care.

# **Tobacco Economy**

### **Cigarette Sales, 1997**

Number of packages sold and taxed, per capita ..... 108.7

### Tobacco Agriculture, 1997

None

### **Tobacco Manufacturing, 1996**

None

## **Tobacco Use Prevention and Control Program**

**Funding:** CDC IMPACT Program **Regional Network:** Tobacco-Free Heartland

### Contact

Patty McLean, Office of Tobacco Control and Prevention 4815 W. Markham, Slot 3, Little Rock, Arkansas 72205 Phone: 501-661-2783 Fax: 501-661-2009 Internet Address: pmclean@mail.doh.state.ar.us