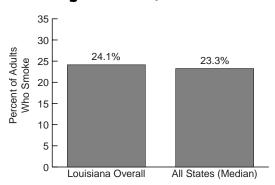


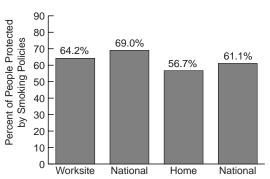
SMOKING-ATTRIBUTABLE DEATHS, 1999		SMOKING-ATTRIBUTABLE DEATHS, 1999 DISEASE-SPECIFIC		Youth Projected to Die from Smoking, 1999–2000	
Overall	6,421	State Lung Cancer		Overall	107,968
Men	3,896	All States	90.2/100,000	Projected Death	
Women	2,525	State CHD*	65.8/100,000	Rate	8,851/100,000
Death Rate	314.1/100,000	All States	59.7/100,000	Projected All	
All States	295.5/100,000	State COPD† All States	60.1/100,000 59.7/100,000	Štates	8,830/100,000

<sup>\*</sup>Coronary heart disease; †chronic obstructive pulmonary disease.

## **Adult Cigarette Use, 2000**



# Environmental Tobacco Smoke, 1998-99



#### **Youth Tobacco Use**

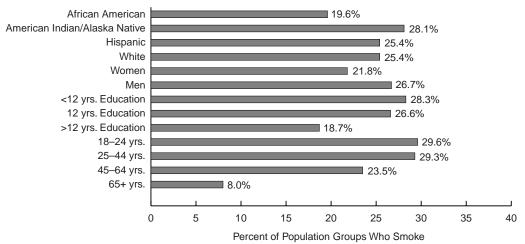
GRADES 6-8			GRADES 9–12		
Current C		Current Any	Current Cigarette	Current Any	
Smok		Tobacco Use	Smoking	Tobacco Use	
National*	11.0%	15.1%	28.0%	34.5%	
LA	17.1%†	26.3%†	36.4%††	n/a	
Boys	18.1%†	30.6%†	38.2%††	n/a	
Girls	15.4%†	20.8%†	34.6%††	n/a	

Current Cigarette Smoking = smoked cigarettes on ≥ 1 of the 30 days preceding the survey.

Current Any Tobacco Use = current use of cigarettes or smokeless tobacco or pipes or bidis or cigars or kreteks on ≥ 1 of the 30 days preceding the survey. Sources: \*National Youth Tobacco Survey, 2000; †Louisiana Youth Tobacco Survey, 2001; ††Louisiana Youth Risk Behavior Survey, 1997.

## **Disparities Among Adult Population Groups, 2000\***

\*Calculations for racial/ethnic groups are based on combined 1999 and 2000 data.





#### **Economic Impacts and Investments**

Louisiana is investing 9% of CDC's Best Practices lower estimated recommended funding and 3% of the upper estimated recommended funding. Louisiana spent \$264 per capita on smoking-attributable direct medical expenditures. In 1998, about 17% (\$518,000,000 or \$719.08 per recipient) of all Medicaid expenditures were spent on smoking-related illnesses and diseases.

## **Smoking-Attributable** Direct Medical Expenditures, 1998

#### Ambulatory \$392,000,000 Hospital \$308,000,000 Nursing Home \$268,000,000 Prescription Drugs \$101,000,000 Other \$82,000,000 Annual Total \$1,151,000,000 Annual Per Capita \$264

## Smoking-Attributable **Productivity Costs, 1999**

\$92,299,000

Annual Total Annual Per Capita	\$1,662,000,000 \$380

### **State Fiscal Resources Available for Tobacco Control**

Tobacco settlement revenue received in 2001 \$139,997,812 Gross cigarette tax revenue collected in 2000

Cigarette tax per pack was \$0.24 in 2001

Cigarette sales were 104.3 packs per capita in 2000

#### **Investment in Tobacco Control**

Funding Source	FY02 AMOUNT	FUNDING CYCLE
State Appropriation—Settlement (Tobacco Only)	\$500,000	7/01–6/02
State Appropriation—Excise Tax Revenue	\$0	
State Appropriation—Other	\$0	
Subtotal: State Appropriation	\$500,000	
Federal—CDC Office on Smoking and Health	\$1,140,677	6/01–5/02
Federal—SAMHSA	\$400,000	10/01-9/02
Non-Government Source—American Legacy Foundation	\$0	
Non-Government Source—RWJF/AMA	\$299,174	6/01-5/02
Subtotal: Federal/National Sources	\$1,839,851	
FY02 Total Investment in Tobacco Control	\$2,339,851	
CDC Best Practices Recommended Annual Total (Lower	\$27,132,000	
CDC Best Practices Recommended Annual Total (Upper	\$71,431,000	
FY02 Per Capita Investment in Tobacco Control	\$0.52	