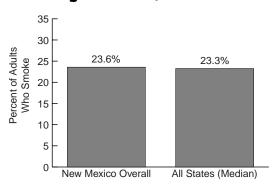
Health Impacts

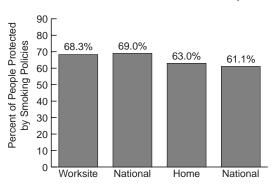
SMOKING-ATTRIBUTABLE DEATH 1999	SMOKING-ATTRIBUTABLE DEATHS, 1999 DISEASE-SPECIFIC	YOUTH PROJECTED TO DIE FROM SMOKING, 1999–2000	
Overall 2,10 Men 1,30 Women 80 Death Rate 264.7/100,00 All States 295.5/100,00	All States 90.2/100,000 State CHD* 55.2/100,000 All States 59.7/100,000	Overall 44,564 Projected Death Rate 8,763/100,000 Projected All States 8,830/100,000	

^{*}Coronary heart disease; †chronic obstructive pulmonary disease.

Adult Cigarette Use, 2000



Environmental Tobacco Smoke, 1998-99



Youth Tobacco Use

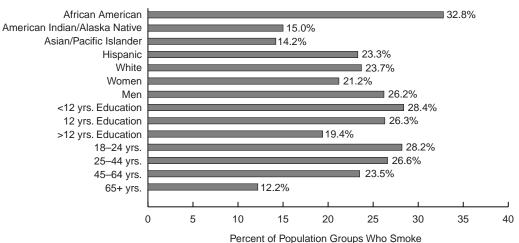
GRADES 6–8		GRADES 9–12		
Current C		Current Any	Current Cigarette	Current Any
Smok		Tobacco Use	Smoking	Tobacco Use
National*	11.0%	15.1%	28.0%	34.5%
NM†	n/a	n/a	30.1%	n/a
Boys†	n/a	n/a	n/a	n/a
Girls†	n/a	n/a	n/a	n/a

Current Cigarette Smoking = smoked cigarettes on ≥ 1 of the 30 days preceding the survey.

Current Any Tobacco Use = current use of cigarettes or smokeless tobacco or pipes or bidis or cigars or kreteks on ≥ 1 of the 30 days preceding the survey. Sources: *National Youth Tobacco Survey, 2000; [†]New Mexico Youth Risk Behavior Survey, 1991.

Disparities Among Adult Population Groups, 2000*

*Calculations for racial/ethnic groups are based on combined 1999 and 2000 data.





Economic Impacts and Investments

New Mexico is investing 51% of CDC's *Best Practices* lower estimated recommended funding and 22% of the upper estimated recommended funding. New Mexico spent \$208 per capita on smoking-attributable direct medical expenditures. In 1998, about 15% (\$144,000,000 or \$436.51 per recipient) of all Medicaid expenditures were spent on smoking-related illnesses and diseases.

Smoking-Attributable Direct Medical Expenditures, 1998

Ambulatory Hospital Nursing Home Prescription Drugs Other Annual Total	\$135,000,000 \$103,000,000 \$58,000,000 \$29,000,000 \$35,000,000 \$360,000,000
Annual Per Capita	\$208

Smoking-Attributable Productivity Costs, 1999

Annual Total Annual Per Capita	\$397,000,000 \$228

State Revenue from Tobacco Sales and Settlement

Tobacco settlement revenue received in 2001 \$36,989,850 Gross cigarette tax revenue collected in 2000 \$21,007,000

Cigarette tax per pack was \$0.21 in 2001

Cigarette sales were 53.8 packs per capita in 2000

Investment in Tobacco Control

Funding Source	FY02 AMOUNT	FUNDING CYCLE
State Appropriation—Settlement (Tobacco Only)	\$5,000,000	7/01-6/02
State Appropriation—Excise Tax Revenue	\$0	
State Appropriation—Other	\$0	
Subtotal: State Appropriation	\$5,000,000	
Federal—CDC Office on Smoking and Health	\$1,181,300	6/01-5/02
Federal—SAMHSA	\$0	
Non-Government Source—American Legacy Foundation	\$460,229	10/00-9/01
Non-Government Source—RWJF/AMA	\$293,480	6/01-5/02
Subtotal: Federal/National Sources	\$1,935,009	
FY02 Total Investment in Tobacco Control	\$6,935,009	
CDC Best Practices Recommended Annual Total (Lower E	\$13,711,000	
CDC Best Practices Recommended Annual Total (Upper E	\$31,947,000	
FY02 Per Capita Investment in Tobacco Control	\$3.75	