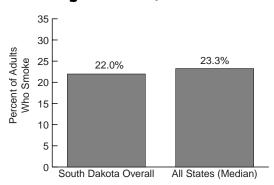
Health Impacts

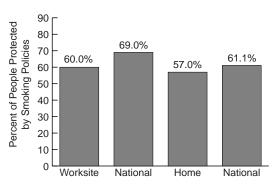
SMOKING-ATTRIBUTABLE DEATHS, 1999	SMOKING-ATTRIBUTABLE DEATHS, 1999 DISEASE-SPECIFIC		YOUTH PROJECTED TO DIE FROM SMOKING, 1999–2000	
Overall 1,066 Men 728 Women 338 Death Rate 230.2/100,000 All States 295.5/100,000	State Lung Cancer All States State CHD* All States State COPD† All States	70.9/100,000 90.2/100,000 49.1/100,000 59.7/100,000 54.3/100,000 59.7/100,000	Overall Projected Death Rate Projected All States	20,033 9,886/100,000 8,830/100,000

^{*}Coronary heart disease; †chronic obstructive pulmonary disease.

Adult Cigarette Use, 2000



Environmental Tobacco Smoke, 1998–99



Youth Tobacco Use

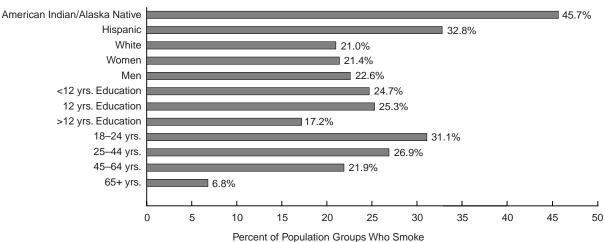
Grades 6–8		GRADES 9–12		
Current C		Current Any	Current Cigarette	Current Any
Smok		Tobacco Use	Smoking	Tobacco Use
National*	11.0%	15.1%	28.0%	34.5%
SD	12.4%†	16.3% [†]	32.6%††	39.2%††
Boys	14.5%†	20.4% [†]	30.4%††	41.5%††
Girls	10.0%†	11.7% [†]	34.9%††	36.9%††

Current Cigarette Smoking = smoked cigarettes on ≥ 1 of the 30 days preceding the survey.

Current Any Tobacco Use = current use of cigarettes or smokeless tobacco or pipes or bidis or cigars or kreteks on ≥ 1 of the 30 days preceding the survey. Source: *National Youth Tobacco Survey, 2000; †South Dakota Youth Tobacco Survey, 1999; †South Dakota Youth Tobacco Survey, 2000.

Disparities Among Adult Population Groups, 2000*

*Calculations for racial/ethnic groups are based on combined 1999 and 2000 data.





Economic Impacts and Investments

South Dakota is investing 52% of CDC's Best Practices lower estimated recommended funding and 25% of the upper estimated recommended funding. South Dakota spent \$293 per capita on smoking-attributable direct medical expenditures. In 1998, about 13% (\$45,000,000 or \$504.20 per recipient) of all Medicaid expenditures were spent on smoking-related illnesses and diseases.

Smoking-Attributable Direct Medical Expenditures, 1998

Ambulatory Hospital Nursing Home Prescription Drugs Other Annual Total	\$68,000,000 \$58,000,000 \$63,000,000 \$14,000,000 \$11,000,000 \$214,000,000
Annual Per Capita	\$293

Smoking-Attributable Productivity Costs, 1999

Annual Total Annual Per Capita	\$189,000,000 \$258

State Revenue from Tobacco Sales and Settlement

Tobacco settlement revenue received in 2001 \$21,642,999 Gross cigarette tax revenue collected in 2000 \$19,251,000

Cigarette tax per pack was \$0.33 in 2001

Cigarette sales were 75.1 packs per capita in 2000

Investment in Tobacco Control

Funding Source	FY02 AMOUNT	FUNDING CYCLE
State Appropriation—Settlement (Tobacco Only)	\$1,000,000	7/01–6/02
State Appropriation—Excise Tax Revenue	\$0	
State Appropriation—Other	\$2,269,532	7/01–6/02
Subtotal: State Appropriation	\$3,269,532	
Federal—CDC Office on Smoking and Health	\$886,491	6/01-5/02
Federal—SAMHSA	\$0	
Non-Government Source—American Legacy Foundation	\$0	
Non-Government Source—RWJF/AMA	\$331,533	6/01–5/02
Subtotal: Federal/National Sources	\$1,218,024	
FY02 Total Investment in Tobacco Control	\$4,487,556	
CDC Best Practices Recommended Annual Total (Lower E	\$8,688,000	
CDC Best Practices Recommended Annual Total (Upper E	\$18,214,000	
FY02 Per Capita Investment in Tobacco Control	\$5.90	