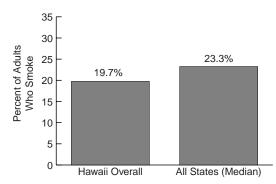
Health Impacts



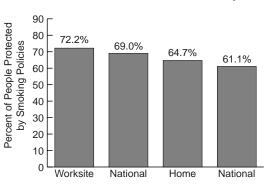
Smoking-Attributable Deaths, YOUTH PROJECTED Smoking-Attributable Deaths. 1999 TO DIE FROM SMOKING, 1999 1999-2000 DISEASE-SPECIFIC 1,095 Overall Overall State Lung Cancer 53.7/100,000 23,858 Men 770 Projected Death All States 90.2/100,000 Women 325 State CHD* 35.2/100,000 8,067/100,000 Řate 174.3/100,000 Death Rate All States 59.7/100,000 Projected All All States 295.5/100,000 State COPD[†] 30.1/100.000 **Š**tates 8,830/100,000 All States 59.7/100,000

*Coronary heart disease; [†]chronic obstructive pulmonary disease.

Adult Cigarette Use, 2000



Environmental Tobacco Smoke, 1998–99



Youth Tobacco Use

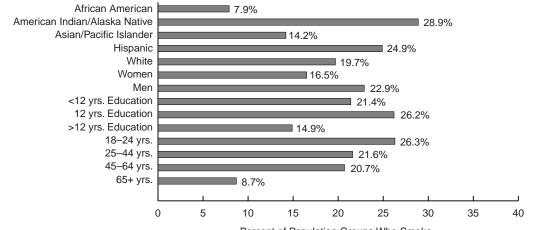
GRADES 6–8			GRADES 9–12	
Current C		Current Any	Current Cigarette	Current Any
Smok		Tobacco Use	Smoking	Tobacco Use
National*	11.0%	15.1%	28.0%	34.5%
HI†	n/a	n/a	24.5%	27.1%
Boys†	n/a	n/a	23.3%	26.2%
Girls†	n/a	n/a	25.5%	27.7%

Current Cigarette Smoking = smoked cigarettes on ≥ 1 of the 30 days preceding the survey.

Current Any Tobacco Use = current use of cigarettes or smokeless tobacco or pipes or bidis or cigars or kreteks on ≥ 1 of the 30 days preceding the survey. Sources: *National Youth Tobacco Survey, 2000; [†]Hawaii Youth Tobacco Survey, 2000.

Disparities Among Adult Population Groups, 2000*

*Calculations for racial/ethnic groups are based on combined 1999 and 2000 data.



Percent of Population Groups Who Smoke

Economic Impacts and Investments

Hawaii is investing 217% of CDC's *Best Practices* lower estimated recommended funding and 100% of the upper estimated recommended funding. Hawaii spent \$220 per capita on smoking-attributable direct medical expenditures. In 1998, about 14% (\$91,000,000 or \$493.42 per recipient) of all Medicaid expenditures were spent on smoking-related illnesses and diseases.

Smoking-Attributable Direct Medical Expend	itures, 1998	Smoking-Attributable Productivity Costs, 1999	
Ambulatory Hospital Nursing Home Prescription Drugs Other Annual Total Annual Per Capita	\$132,000,000 \$54,000,000 \$38,000,000 \$18,000,000 \$20,000,000 \$262,000,000 \$220	Annual Total Annual Per Capita	\$263,000,000 \$222

State Revenue from Tobacco Sales and Settlement

Tobacco settlement revenue received in 2001 Gross cigarette tax revenue collected in 2000 Cigarette tax per pack was \$1.00 in 2001 Cigarette sales were 31.9 packs per capita in 200	\$35,800,091 \$40,050,000
--	------------------------------

Investment in Tobacco Control

Funding Source	FY02 Amount	FUNDING CYCLE
State Appropriation—Settlement (Tobacco Only)*	\$22,171,571	7/01-6/02
State Appropriation—Excise Tax Revenue	\$0	
State Appropriation—Other	\$0	
Subtotal: State Appropriation	\$22,171,571	
Federal—CDC Office on Smoking and Health	\$874,172	6/01-5/02
Federal—SAMHSA	\$68,989	10/01-9/02
Non-Government Source—American Legacy Foundation	\$0	
Non-Government Source—RWJF/AMA	\$283,057	6/01-5/02
Subtotal: Federal/National Sources	\$1,226,218	
FY02 Total Investment in Tobacco Control	\$23,397,789	
CDC Best Practices Recommended Annual Total (Lower F	\$10,778,000	
CDC Best Practices Recommended Annual Total (Upper E	\$23,448,000	
FY02 Per Capita Investment in Tobacco Control	\$19.16	

*The amount reflected above is disbursed to a trust fund. Up to an additional \$9,581,399 was appropriated to the Department of Health for promotion and disease prevention programs, including but not limited to maternal and child health and child development programs, promotion of healthy lifestyles and prevention-oriented public health programs.