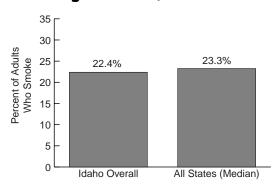


Health Impacts

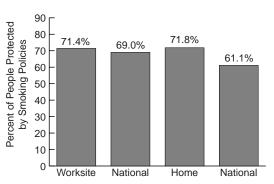
SMOKING-ATTRIBUTABLE DEATHS, 1999		SMOKING-ATTRIBUTABLE DEATHS, 1999 DISEASE-SPECIFIC		YOUTH PROJECTED TO DIE FROM SMOKING, 1999–2000	
Overall Men	1,505 940	State Lung Cancer All States	68.1/100,000 90.2/100,000	Overall Projected Death	32,127
Women Death Rate	565 254.6/100,000	State CHD* All States	49.5/100,000 59.7/100,000	Rate Projected All	8,706/100,000
All States	295.5/100,000	State COPD† All States	73.7/100,000 59.7/100,000	States	8,830/100,000

^{*}Coronary heart disease; †chronic obstructive pulmonary disease.

Adult Cigarette Use, 2000



Environmental Tobacco Smoke, 1998-99



Youth Tobacco Use

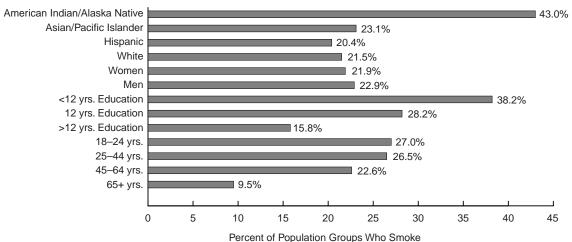
GRADES 6–8			GRADES 9–12		
Current C		Current Any	Current Cigarette	Current Any	
Smok		Tobacco Use	Smoking	Tobacco Use	
National*	11.0%	15.1%	28.0%	34.5%	
ID	9.6% [†]	13.4%†	27.3%††	n/a	
Boys	9.7% [†]	15.4%†	29.3%††	n/a	
Girls	9.4% [†]	11.1%†	25.5%††	n/a	

Current Cigarette Smoking = smoked cigarettes on ≥ 1 of the 30 days preceding the survey.

Current Any Tobacco Use = current use of cigarettes or smokeless tobacco or pipes or bidis or cigars or kreteks on ≥ 1 of the 30 days preceding the survey. Sources: *National Youth Tobacco Survey, 2000; †Idaho Youth Tobacco Survey, 2001; ††Idaho Youth Risk Behavior Survey, 1993.

Disparities Among Adult Population Groups, 2000*

*Calculations for racial/ethnic groups are based on combined 1999 and 2000 data.





Economic Impacts and Investments

Idaho is investing 24% of CDC's Best Practices lower estimated recommended funding and 11% of the upper estimated recommended funding. Idaho spent \$202 per capita on smoking-attributable direct medical expenditures. In 1998, about 14% (\$65,000,000 or \$527.33 per recipient) of all Medicaid expenditures were spent on smoking-related illnesses and diseases.

Smoking-Attributable Direct Medical Expenditures, 1998

Ambulatory Hospital Nursing Home Prescription Drugs Other Annual Total Annual Per Capita	\$84,000,000 \$57,000,000 \$57,000,000 \$22,000,000 \$29,000,000 \$249,000,000
Annual Per Capita	\$202

Smoking-Attributable Productivity Costs, 1999

Annual Total Annual Per Capita	\$271,000,000 \$217		

State Revenue from Tobacco Sales and Settlement

Tobacco settlement revenue received in 2001 \$22,531,022 Gross cigarette tax revenue collected in 2000 \$25,250,000

Cigarette tax per pack was \$0.28 in 2001

Cigarette sales were 66.9 packs per capita in 2000

Investment in Tobacco Control

FUNDING SOURCE	FY02 AMOUNT	FUNDING CYCLE
State Appropriation—Settlement (Tobacco Only)*	\$1,006,500	7/01–6/02
State Appropriation—Excise Tax Revenue	\$0	
State Appropriation—Other	\$300,000	7/01–6/02
Subtotal: State Appropriation	\$1,306,500	
Federal—CDC Office on Smoking and Health	\$1,113,388	6/01–5/02
Federal—SAMHSA	\$50,000	10/01-9/02
Non-Government Source—American Legacy Foundation	\$0	
Non-Government Source—RWJF/AMA	\$200,000	6/01–5/02
Subtotal: Federal/National Sources		
FY02 Total Investment in Tobacco Control	\$2,669,888	
CDC Best Practices Recommended Annual Total (Lower I	\$11,044,000	
CDC Best Practices Recommended Annual Total (Upper l	\$24,087,000	
FY02 Per Capita Investment in Tobacco Control	\$2.02	

^{*}An additional \$50,000 was appropriated to the Buhl School District Substance Abuse Pilot Program to address tobacco and/or substance abuse. An additional \$120,000 was appropriated to the Idaho Supreme Court to address tobacco and/or substance abuse.