Centers for Disease Control and Prevention Model Performance Evaluation Program Human Immunodeficiency Virus Type 1 (HIV-1) Testing for p24 Antigen

Figures Used for the Analysis of the June 23, 1997 Performance Evaluation Testing Results Reported by Participant Laboratories

U.S. DEPARTMENT OF HEALTH AND HUMAN SERVICES



Public Health Service
Centers for Disease Control and Prevention
Public Health Practice Program Office
Division of Laboratory Systems
Atlanta, Georgia 30333



Report of the June 23, 1997 Human Immunodeficiency virus type I (HIV-1) p24 Antigen Performance Evaluation Sample Testing Results Provided by Participant Laboratories in the Model Performance Evaluation Program, Centers for Disease Control and Prevention (CDC).

The production of this report was coordinated in CDC by:

Public Health Practice Program Office	Edward L. Baker, M.D., M.P.H., Director
Division of Laboratory Systems	Carlyn L. Collins, M.D., M.P.H., Director
Laboratory Practice Assessment Branch	

The material in this report was developed and prepared by:

Model Performance Evaluation Program (MPEP)......William O. Schalla, M.S., Chief MPEP HIV-1 Performance Evaluation.....Sharon O. Blumer, M.S., HIV-1 Project Coordinator

Information about this report should be addressed to the Model Performance Evaluation Program by calling (770) 488-4147 or (770) 488-4366.

Centers for Disease Control and Prevention (CDC) Model Performance Evaluation Program for Human Immunodeficiency Virus Type I (HIV-1) p24 Antigen Testing

<u>Table 1</u>. CDC HIV-1p24 Antigen Testing Results for the June 23, 1997 Participant Laboratory Panel Samples

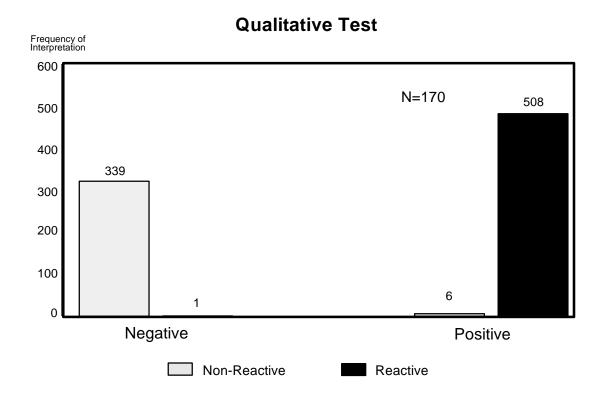
Panel Letter Interpreta	Vial Label	CDC Donor Number	CDC Test Results ¹	Test Kit Manufacturer	CDC
Α	A1, A4	01	p24 Antigen detected p24 Antigen detected p24 Antigen detected	Abbott HIVAG-1 MAb ³ Coulter HIV-1 p24 Antigen Organon HIV-1 Antigen	Positive Positive Positive
	A2	03	No p24 Antigen detected No p24 Antigen detected No p24 Antigen detected	Abbott HIVAG-1 MAb Coulter HIV-1 p24 Antigen Organon HIV-1 Antigen	Negative Negative Negative
	А3	02	p24 Antigen detected p24 Antigen detected p24 Antigen detected	Abbott HIVAG-1 MAb Coulter HIV-1 p24 Antigen Organon HIV-1 Antigen	Positive Positive Positive
	A5	04	No p24 Antigen detected No p24 Antigen detected No p24 Antigen detected	Abbott HIVAG-1 MAb Coulter HIV-1 p24 Antigen Organon HIV-1 Antigen	Negative Negative Negative
В	B1	04	No p24 Antigen detected No p24 Antigen detected No p24 Antigen detected	Abbott HIVAG-1 MAb Coulter HIV-1 p24 Antigen Organon HIV-1 Antigen	Negative Negative Negative
	B2, B5	01	p24 Antigen detected p24 Antigen detected p24 Antigen detected	Abbott HIVAG-1 MAb Coulter HIV-1 p24 Antigen Organon HIV-1 Antigen	Positive Positive Positive
	В3	03	No p24 Antigen detected No p24 Antigen detected No p24 Antigen detected	Abbott HIVAG-1 MAb Coulter HIV-1 p24 Antigen Organon HIV-1 Antigen	Negative Negative Negative
	B4	02	p24 Antigen detected p24 Antigen detected p24 Antigen detected	Abbott HIVAG-1 MAb Coulter HIV-1 p24 Antigen Organon HIV-1 Antigen	Positive Positive Positive
С	C1, C3	01	p24 Antigen detected p24 Antigen detected p24 Antigen detected	Abbott HIVAG-1 MAb Coulter HIV-1 p24 Antigen Organon HIV-1 Antigen	Positive Positive Positive
	C2	04	No p24 Antigen detected No p24 Antigen detected No p24 Antigen detected	Abbott HIVAG-1 MAb Coulter HIV-1 p24 Antigen Organon HIV-1 Antigen	Negative Negative Negative
	C4	03	No p24 Antigen detected No p24 Antigen detected No p24 Antigen detected	Abbott HIVAG-1 MAb Coulter HIV-1 p24 Antigen Organon HIV-1 Antigen	Negative Negative Negative
	C5	02	p24 Antigen detected p24 Antigen detected p24 Antigen detected	Abbott HIVAG-1 MAb Coulter HIV-1 p24 Antigen Organon HIV-1 Antigen	Positive Positive Positive
D	D1	02	p24 Antigen detected p24 Antigen detected p24 Antigen detected	Abbott HIVAG-1 MAb Coulter HIV-1 p24 Antigen Organon HIV-1 Antigen	Positive Positive Positive
	D2, D4	01	p24 Antigen detected p24 Antigen detected p24 Antigen detected	Abbott HIVAG-1 MAb Coulter HIV-1 p24 Antigen Organon HIV-1 Antigen	Positive Positive Positive
	D3	04	No p24 Antigen detected No p24 Antigen detected No p24 Antigen detected	Abbott HIVAG-1 MAb Coulter HIV-1 p24 Antigen Organon HIV-1 Antigen	Negative Negative Negative
	D5	03	No p24 Antigen detected No p24 Antigen detected No p24 Antigen detected	Abbott HIVAG-1 MAb Coulter HIV-1 p24 Antigen Organon HIV-1 Antigen	Negative Negative Negative

¹ Result based on testing performed in two separate laboratories.

² The CDC interpretation is consistent with the manufacturer's criteria for interpretation of results. Positive = Presence of HIV-1 p24 antigen confirmed; Negative = p24 antigen not detected

³ MAb = monoclonal antibody

Figure 1. Frequency of HIV-1 p24 Antigen Test Result Interpretations, by Sample Type (Reactivity), for Qualitative and Neutralization Tests Reported by Participant Laboratories for the June 23, 1997 Shipment



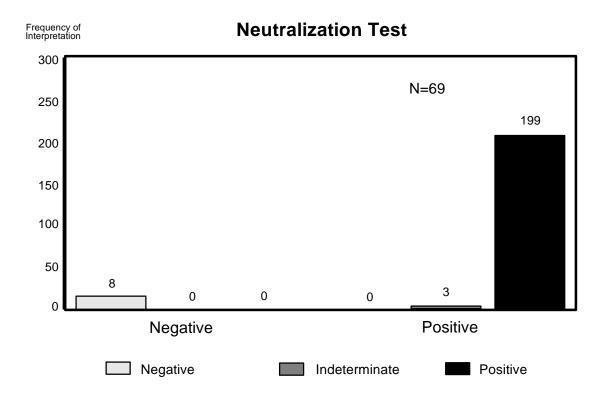


Figure 2. Percentage of Participant Laboratories, by Laboratory Type, that Reported HIV-1 p24 Antigen Qualitative, Neutralization, and Quantitative Results to the CDC for the June 23, 1997 Shipment

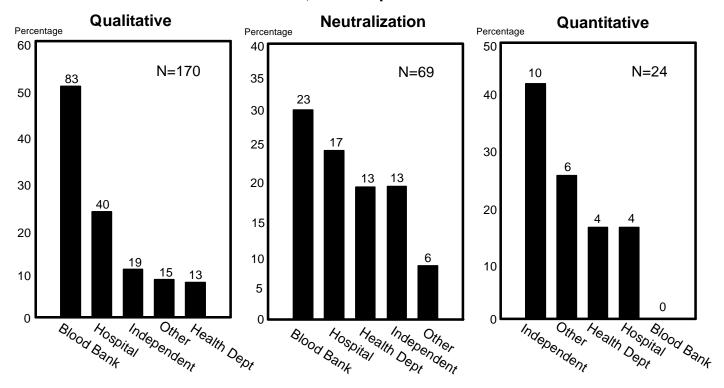


Figure 3. Combination of HIV-1 p24 Antigen Tests Reported by Participant Laboratories for the June 23, 1997 Shipment

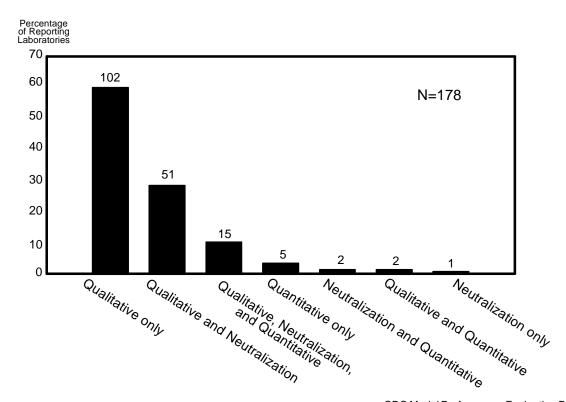
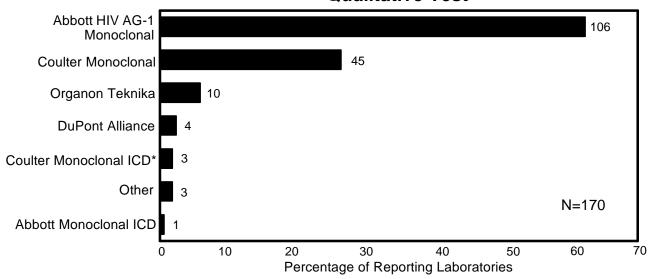
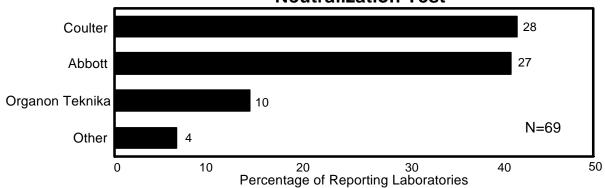


Figure 4. Types of Test Kits Used for HIV-1 p24 Antigen Qualitative, Neutralization, and Quantitative Tests Reported to CDC by Participant Laboratories in the June 23, 1997 Shipment

Qualitative Test



Neutralization Test



Quantitative Test

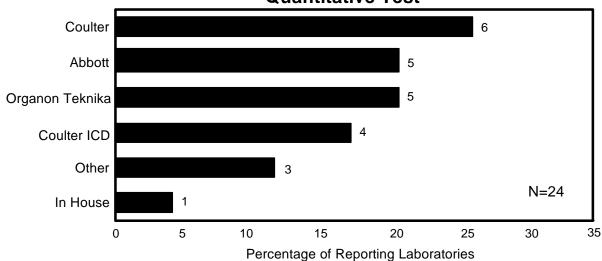
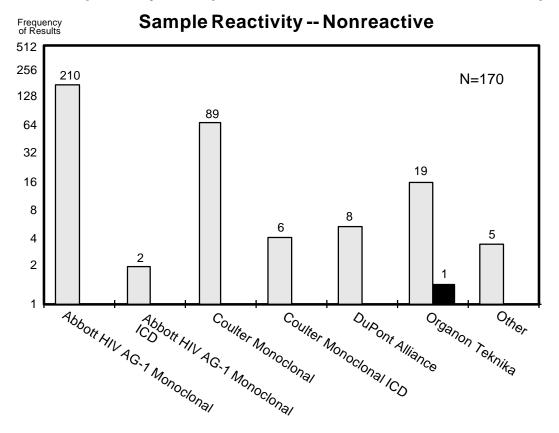


Figure 5. HIV-1 p24 Antigen Qualitative Test Results, by Kit Manufacturer, Reported by Participant Laboratories for the June 23, 1997 Shipment



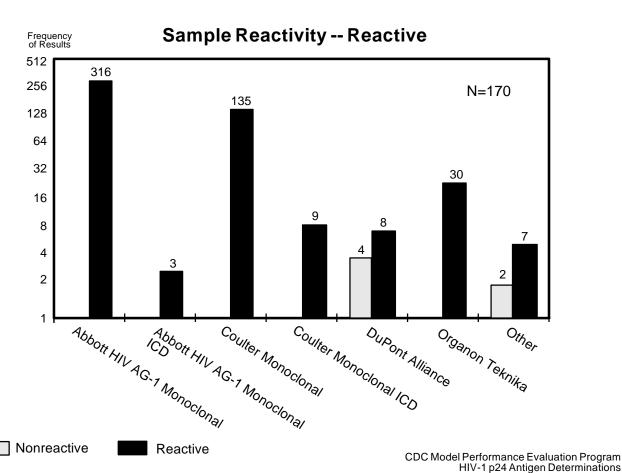
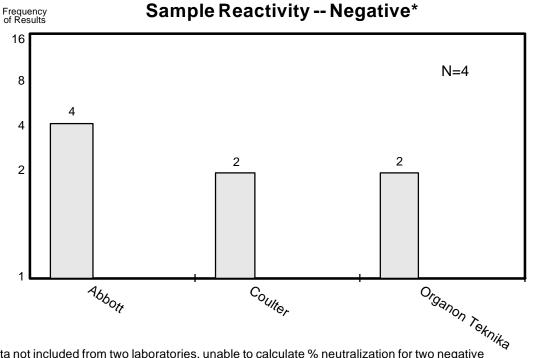
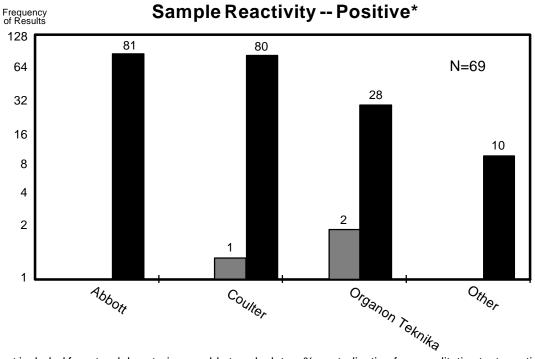


Figure 6. HIV-1 p24 Antigen Neutralization Test Results, by Kit Manufacturer, Reported by Participant Laboratories for the June 23, 1997 Shipment



*Data not included from two laboratories, unable to calculate % neutralization for two negative donor samples, that reported "Indeterminate" neutralization test interpretations. Likewise, data not included from two laboratories that did not perform neutralization tests on a negative donor sample, but reported "negative" neutralization test interpretations.



*Data not included from two laboratories, unable to calculate a % neutralization for a qualitative test reactive sample, that reported "Indeterminate" neutralization test interpretations.

Table 2. Results of the HIV-1 p24 Antigen Neutralization Test Reported by Participant Laboratories for the June 23, 1997 Performance Evaluation Shipment

Donor Status: HIV-1 Infected Panel Vial Labels: A1, B2, C1, D2

	No. of Results Confirming p24	No. of Results Not Confirming p24	Range of Results Reported % Neutralization		
Test Kit			minimum	median	maximum
Abbott	27	0	61.8	87.5	103.6
Coulter	27	0	65.4	91.0	100.0
Organon Teknika	10	0	67.0	94.5	96.0
Other	3	0	77.9	99.5	99.6

CDC Donor #1 - Duplicate Donor Status: HIV-1 Infected Panel Vial Labels: A4, B5, C3, D4

	No. of Results Confirming p24	No. of Results Not Confirming p24	Range of Results Reported % Neutralization		
Test Kit			minimum	median	maximum
Abbott	26	0	64.0	87.1	110.3
Coulter	27	1	0.0	89.6	100.0
Organon Teknika	10	0	69.0	93.9	96.1
Other	3	0	79.1	98.7	99.6

Table 2. Results of the HIV-1 p24 Antigen Neutralization Test Reported by Participant Laboratories for the June 23, 1997 Performance Evaluation Shipment (Continued)

Donor Status: HIV-1 Infected Panel Vial Labels: A3, B4, C5, D1

	No. of Results Confirming p24	No. of Results Not Confirming p24	Range of Results Reported % Neutralization		
Test Kit			minimum	median	maximum
Abbott	28	0	60.0	95.3	101.0
Coulter	26	0	45.4	91.3	100.0
Organon Teknika	8	2	25.7	63.2	85.3
Other	4	0	85.0	98.1	99.6

Table 3. Results of the HIV-1 p24 Antigen Quantitative Test Reported by Participant Laboratories for the June 23, 1997 Performance Evaluation Shipment

Donor Status: HIV-1 Infected Panel Vial Labels: A1, B2, C1, D2

	No. of Results Quantitating p24	No. of Results Not Quantitating p24	Range of Results Reported Concentration (pg/ml)		
Test Kit			minimum	median	maximum
Abbott	4	0	25.7	85.0	133.0
Coulter	5	0	8.8	20.0	680.0
Coulter ICD	4	0	250.0	421.5	596.3
Organon Teknika	5	0	47.0	69.6	195.0
In House	1	0	85.7	85.7	85.7
Other	3	0	49.5	223.1	331.9

CDC Donor #1 - Duplicate Donor Status: HIV-1 Infected Panel Vial Labels: A4, B5, C3, D4

	No. of Results Quantitating p24	No. of Results Not Quantitating p24	Range of Results Reported Concentration (pg/ml)		
Test Kit			minimum	median	maximum
Abbott	5	0	33.1	119.2	204.0
Coulter	5	0	16.2	20.0	748.0
Coulter ICD	4	0	250.0	423.2	787.0
Organon Teknika	4	0	58.0	69.7	125.0
In House	1	0	86.9	86.9	86.9
Other	3	0	45.8	248.8	330.4

Table 3. Results of the HIV-1 p24 Antigen Quantitative Test Reported by Participant Laboratories for the June 23, 1997 Performance Evaluation Shipment (Continued)

Donor Status: HIV-1 Infected Panel Vial Labels: A3, B4, C5, D1

	No. of Results Quantitating p24	No. of Results Not Quantitating p24	Range of Results Reported Concentration (pg/ml)		
Test Kit			minimum	median	maximum
Abbott	4	0	100.0	380.0	635.8
Coulter	5	0	250.0	614.8	1460.8
Coulter ICD	4	0	250.0	423.2	2116.0
Organon Teknika	5	0	80.0	197.7	931.0
In House	1	0			2760.0
Other	3	0	197.1	227.0	283.1