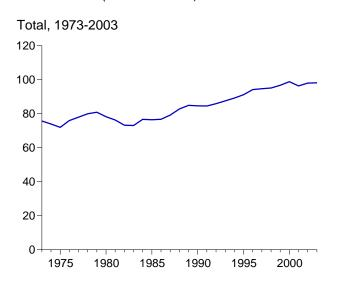
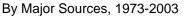
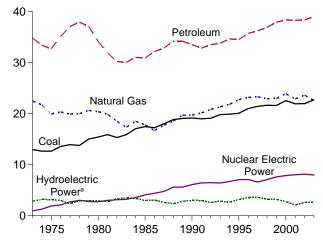
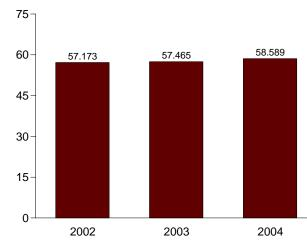
Figure 1.3 Energy Consumption (Quadrillion Btu)

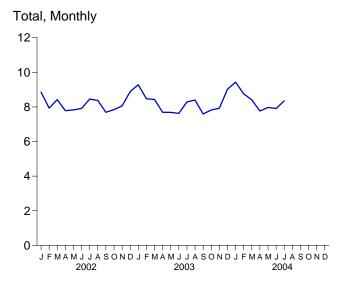


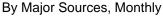


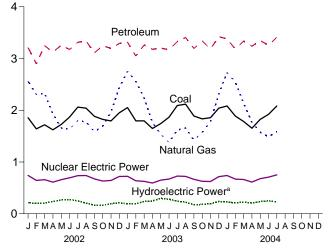


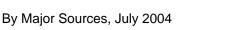


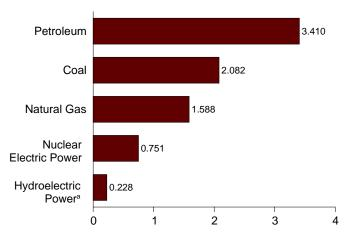
^aConventional and pumped storage hydroelectric power. Note: Because vertical scales differ, graphs should not be compared.











Web Page: http://www.eia.doe.gov/emeu/mer/overview.html. Source: Table 1.3.

Total, January-July