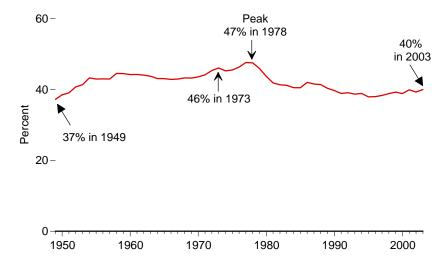
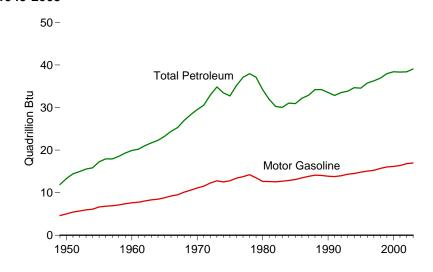
Figure 5.12 Heat Content of Petroleum Products Supplied

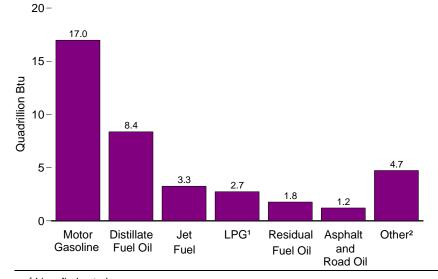
Petroleum Products Supplied Share of Total Energy Consumption, 1949-2003



Total Petroleum and Motor Gasoline Product Supplied, 1949-2003

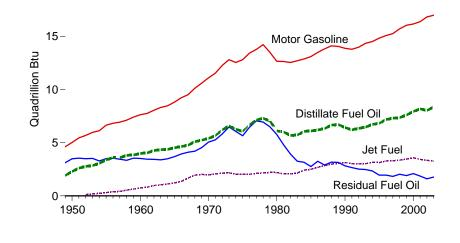


By Product, 2003



By Selected Product, 1949-2003





¹ Liquefied petroleum gases.

Sources: Tables 1.3 and 5.12.

² Aviation gasoline, kerosene, lubricants, pentanes plus, petrochemical feedstocks, petroleum coke, still gas (refinery gas), waxes, and miscellaneous products.