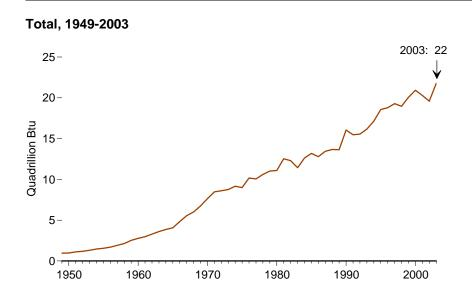
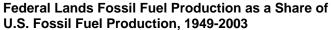
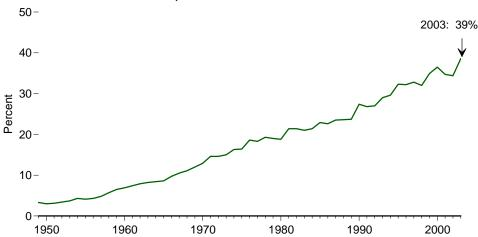
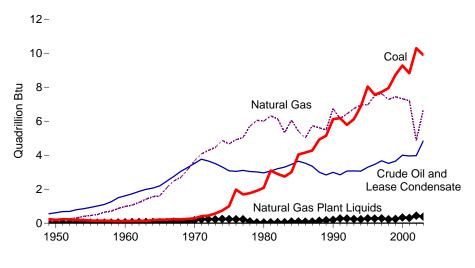
Figure 1.14 Fossil Fuel Production on Federally Administered Lands



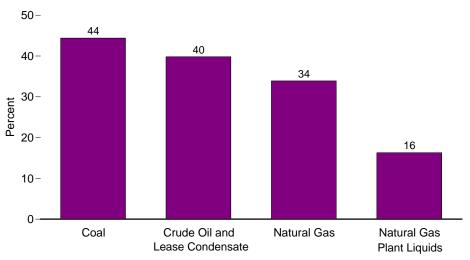




By Source, 1949-2003



Federal Lands Fossil Fuel Production as a Share of U.S. Fossil Fuel Production, By Source, 2003



Notes: • All data are on a calendar-year basis except 2001, which is on a fiscal-year basis (October 2000–September 2001). • "Federally Administered Lands" include all classes of land

owned by the Federal Government, including acquired military, Outer Continental Shelf, and public lands. • Because vertical scales differ, graphs should not be compared.

Source: Table 1.14.