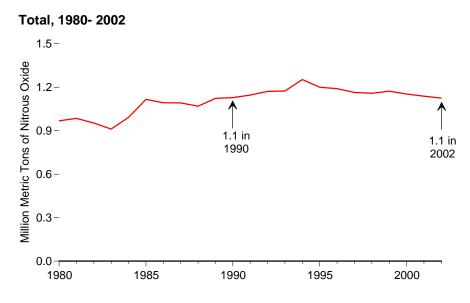
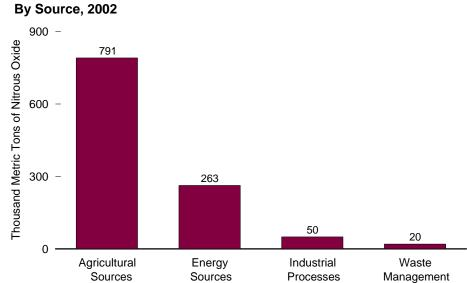
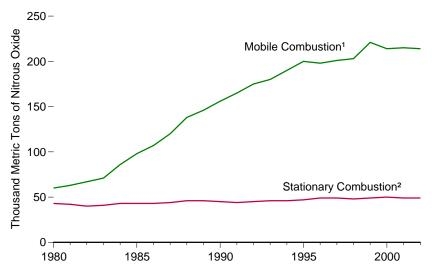
Figure 12.6 Nitrous Oxide Emissions

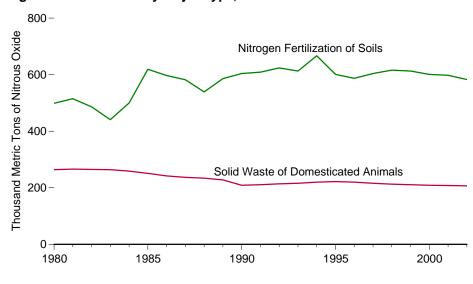




Energy Sources by Type, 1980-2002



Agricultural Sources by Major Type, 1980-2002



¹ Emissions from passenger cars and trucks; air, rail, and marine transportation; and farm and construction equipment.

Notes: Because vertical scales differ, graphs should not be compared. Source: Table 12.6.

² Consumption of coal, petroleum, natural gas, and wood for heat or electricity.