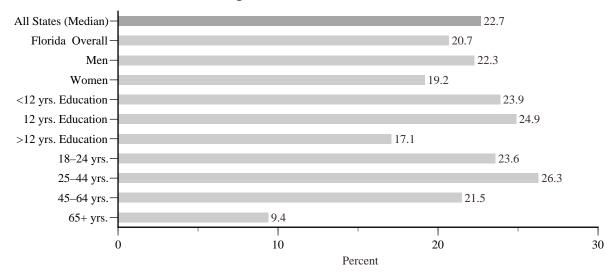
Number of Florida youth projected to die prematurely from their smoking: 297,108

Adult Tobacco Use in Florida

Current Cigarette Smoking Among Adults Aged 18 and Older, 1999



Youth Tobacco Use

GRADES 6–8			GRADES 9–12	
Current Cigarette		Current Any	Current Cigarette Smoking	Current Any
Smoking		Tobacco Use		Tobacco Use
National*	9.2%	12.8%	28.5%	34.8%
FL†	11.1%	14.7%	22.6%	29.8%
Boys†	11.2%	16.1%	23.2%	33.9%
Girls†	10.9%	13.2%	22.1%	25.6%

Current Cigarette Smoking = smoked cigarettes on ≥1 of the 30 days preceding the survey.

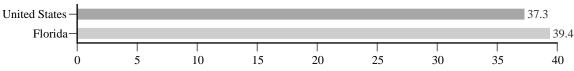
Health Impact and Costs

AVERAGE ANNUAL DEATHS RELATED	AVERAGE ANNUAL YEARS OF	MEDICAL COSTS	
TO SMOKING, 1990–1994	POTENTIAL LIFE LOST,* 1990–1994	RELATED TO SMOKING, 1993	
Overall 29,060 Men 18,457 Women 10,603 Death Rate 344/100,000 Rank 25 (No. 1 is lowest death rate)	376,988 years or an average of 13.0 years for each death due to smoking. *Calculated to life expectancy	Ambulatory Hospital Nursing Home† Drug Other Total	\$847,420,000 \$1,005,570,000 \$755,540,000 \$207,850,000 \$545,050,000 \$3,361,420,000

Smoking-attributable Medicaid expenditures, Florida, fiscal year 1993: \$516,980.000

†Preliminary estimates

Lung Cancer Death Rate*



^{*1997} deaths per 100,000 population, adjusted to the 1970 total U.S. population.

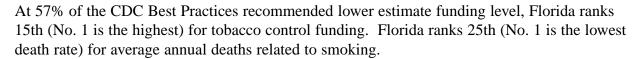


Current Any Tobacco Use = current use of cigarettes or smokeless tobacco or pipes or bidis or cigars or kreteks on ≥1 of the 30 days preceding the survey.

^{*}Source: National Youth Tobacco Survey, 1999.

[†]Source: Florida Youth Tobacco Survey, 2000.

Tobacco Control Funding, 2001



Funding Source	FY01 AMOUNT	FUNDING CYCLE
State Appropriation—Settlement (Tobacco Only)	\$44,215,497	7/00–6/01
State Appropriation—Excise Tax Revenue	\$0	
State Appropriation—Other	\$0	
Subtotal: State Appropriation	\$44,215,497	
Federal—CDC Office on Smoking and Health	\$750,000	6/00–5/01
Federal—SAMHSA	n/a	
Non-Government Source—American Legacy Foundation	\$0	
Non-Government Source—RWJF/AMA	n/a	
Subtotal: Federal/National Sources	\$750,000	
Total	\$44,965,497	
Per Capita Funding	\$2.81	

Funding as a Percentage of CDC Best Practices Recommendations

	RECOMMENDED FOR TOTAL PROGRAM ANNUAL COST	RECOMMENDED PER CAPITA FUNDING LEVEL	PERCENT OF CDC BEST PRACTICES RECOMMENDATIONS
Lower Estimate	\$78,383,000	\$5.35	57%
Upper Estimate	\$221,260,000	\$15.10	20%

Excise Tax

Cigarette tax per pack
Number of packages of cigarettes sold and taxed, per capita, 1999
Federal and state taxes as a percentage of retail price
Smokeless tobacco tax