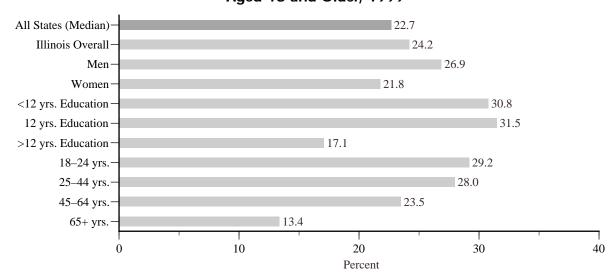


Number of Illinois youth projected to die prematurely from their smoking: Adult Tobacco Use in Illinois

260,374

Current Cigarette Smoking Among Adults Aged 18 and Older, 1999



Youth Tobacco Use

GRADES 6-8			GRADES 9–12	
Current Cigarette Smoking		Current Any Tobacco Use	Current Cigarette Smoking	Current Any Tobacco Use
National*	9.2%	12.8%	28.5%	34.8%
IL† Boys† Girls†	Data are not available		35.7% 35.8% 35.6%	Data are not available

Current Cigarette Smoking = smoked cigarettes on ≥1 of the 30 days preceding the survey.

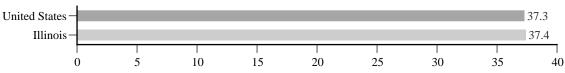
Health Impact and Costs

AVERAGE ANNUAL DEATHS RELATED	AVERAGE ANNUAL YEARS OF	MEDICAL COSTS	
TO SMOKING, 1990–1994	POTENTIAL LIFE LOST,* 1990–1994	RELATED TO SMOKING, 1993	
Overall 19,016 Men 11,962 Women 7,054 Death Rate 347/100,000 Rank 22 (No. 1 is lowest death rate)	265,561 years or an average of 14.0 years for each death due to smoking. *Calculated to life expectancy	Ambulatory \$472,720,000 Hospital \$761,220,000 Nursing Home† \$678,490,000 Drug \$131,270,000 Other \$284,660,000 Total \$2,328,360,000	

 $Smoking-attributable\ Medicaid\ expenditures,\ Illinois,\ fiscal\ year\ 1993:\ \$560,629,000$

†Preliminary estimates

Lung Cancer Death Rate*



^{*1997} deaths per 100,000 population, adjusted to the 1970 total U.S. population.



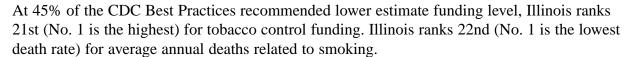
Current Any Tobacco Use = current use of cigarettes or smokeless tobacco or pipes or bidis or cigars or kreteks on ≥1 of the 30 days preceding the survey.

^{*}Source: National Youth Tobacco Survey, 1999.

[†]Source: Illinois Youth Risk Behavior Survey, 1995.

Scheduled 2001 settlement payment to Illinois: \$322,244,254.19

Tobacco Control Funding, 2001





Funding Source	FY01 Amount	FUNDING CYCLE
State Appropriation—Settlement (Tobacco Only)	\$27,550,000	7/00–6/01
State Appropriation—Excise Tax Revenue	\$0	
State Appropriation—Other	\$0	
Subtotal: State Appropriation	\$27,550,000	
Federal—CDC Office on Smoking and Health	\$1,655,389	6/00–5/01
Federal—SAMHSA	n/a	
Non-Government Source—American Legacy Foundation	\$0	
Non-Government Source—RWJF/AMA	n/a	
Subtotal: Federal/National Sources	\$1,655,389	
Total	\$29,205,389	
Per Capita Funding	\$2.35	

One million dollars was appropriated to the Department of Health for special projects and was spent for tobacco control purposes. \$600,000 was spent by the Medicaid program for smoking cessation services.

Funding as a Percentage of CDC Best Practices Recommendations

	RECOMMENDED FOR TOTAL PROGRAM ANNUAL COST	RECOMMENDED PER CAPITA FUNDING LEVEL	PERCENT OF CDC BEST PRACTICES RECOMMENDATIONS
Lower Estimate	\$64,909,000	\$5.46	45%
Upper Estimate	\$179,048,000	\$15.05	16%

Excise Tax

Cigarette tax per pack Rank = 15 (No. 1 is highest tax) 58¢
Number of packages of cigarettes sold and taxed, per capita, 1999
Federal and state taxes as a percentage of retail price
Smokeless tobacco tax