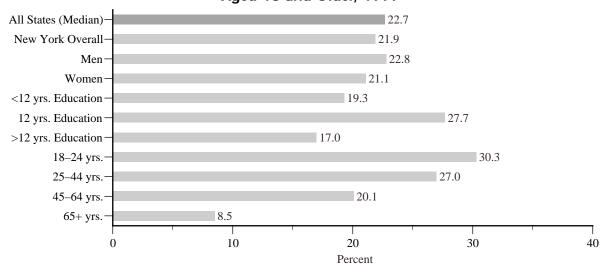


Adult Tobacco Use in New York

Number of New York youth projected to die prematurely from their smoking: 377,467

Current Cigarette Smoking Among Adults Aged 18 and Older, 1999



Youth Tobacco Use

GRADES 6-8		GRADES 9–12		
Current Cigarette		Current Any	Current Cigarette	Current Any
Smoking		Tobacco Use	Smoking	Tobacco Use
National*	9.2%	12.8%	28.5%	34.8%
NY†	9.3%	11.8%	26.8%	32.8%
Boys†	9.8%	13.5%	24.8%	34.2%
Girls†	8.8%	9.9%	29.2%	30.9%

Current Cigarette Smoking = smoked cigarettes on ≥1 of the 30 days preceding the survey.

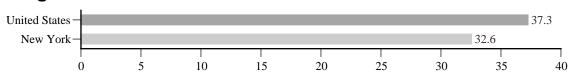
Health Impact and Costs

AVERAGE ANNUAL DEATHS RELATED	AVERAGE ANNUAL YEARS OF	MEDICAL COSTS	
TO SMOKING, 1990–1994	POTENTIAL LIFE LOST,* 1990–1994	RELATED TO SMOKING, 1993	
Overall 30,741 Men 18,454 Women 12,287 Death Rate 343/100,000 Rank 19 (No. 1 is lowest death rate)	417,206 years or an average of 13.6 years for each death due to smoking. *Calculated to life expectancy	Ambulatory Hospital Nursing Home† Drug Other Total	\$809,730,000 \$1,202,530,000 \$1,918,450,000 \$211,150,000 \$621,640,000 \$4,763,610,000

Smoking-attributable Medicaid expenditures, New York, fiscal year 1993: \$1,850,692,000

†Preliminary estimates

Lung Cancer Death Rate*



^{*1997} deaths per 100,000 population, adjusted to the 1970 total U.S. population.



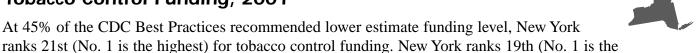
Current Any Tobacco Use = current use of cigarettes or smokeless tobacco or pipes or bidis or cigars or kreteks on ≥ 1 of the 30 days preceding the survey.

^{*}Source: National Youth Tobacco Survey, 1999. †Source: New York Youth Tobacco Survey, 2000.

Scheduled 2001 settlement payment to New York: \$883,599,638.62

lowest death rate) for average annual deaths related to smoking.

Tobacco Control Funding, 2001





Funding Source	FY01 Amount	FUNDING CYCLE
State Appropriation—Settlement (Tobacco Only)	\$40,000,000	4/00–3/01
State Appropriation—Excise Tax Revenue	\$0	
State Appropriation—Other	\$0	
Subtotal: State Appropriation	\$40,000,000	
Federal—CDC Office on Smoking and Health	\$1,999,998	6/00–5/01
Federal—SAMHSA	n/a	
Non-Government Source—American Legacy Foundation	\$1,000,000	10/00-9/01
Non-Government Source—RWJF/AMA	n/a	
Subtotal: Federal/National Sources	\$2,999,998	
Total Per Capita Funding	\$42,999,998 \$2.27	

An additional \$2,000,000 was appropriated to the Department of Health for administrative costs for cancer and tobacco control programs and another \$500,000 was appropriated for school health, prenatal care assistance, breast cancer detection and education programs, and tobacco enforcement education and related activities. The Medicaid program expects to expend \$13 million to cover prescription and non-prescription smoking cessation products in FY 2001.

In New York state, approximately half of all Tobacco Settlement funds are shared with counties. These figures represent the New York state share of Tobacco Settlement appropriations and do not include settlement funds appropriated by counties for tobacco prevention and control.

Funding as a Percentage of CDC Best Practices Recommendations

	RECOMMENDED FOR TOTAL PROGRAM ANNUAL COST	RECOMMENDED PER CAPITA FUNDING LEVEL	PERCENT OF CDC BEST PRACTICES RECOMMENDATIONS
Lower Estimate	\$95,830,000	\$5.28	45%
Upper Estimate	\$269,296,000	\$14.85	16%

Excise Tax

Cigarette tax per pack
Number of packages of cigarettes sold and taxed, per capita, 1999
Federal and state taxes as a percentage of retail price
Smokeless tobacco tax