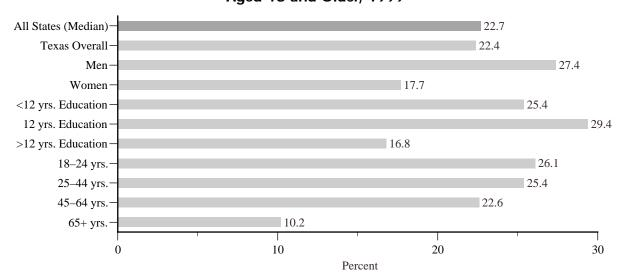


Number of Texas youth projected to die prematurely from their smoking: Adult Tobacco Use in Texas

Current Cigarette Smoking Among Adults Aged 18 and Older, 1999



Youth Tobacco Use

GRADES 6–8			GRADES 9–12	
Current Cigarette		Current Any	Current Cigarette	Current Any
Smoking		Tobacco Use	Smoking	Tobacco Use
National*	9.2%	12.8%	28.5%	34.8%
TX^\dagger	13.9%	17.6%	28.1%	34.6%
Boys†	14.6%	19.8%	32.0%	41.8%
Girls†	13.2%	15.6%	23.6%	26.3%

Current Cigarette Smoking = smoked cigarettes on ≥1 of the 30 days preceding the survey.

Current Any Tobacco Use = current use of cigarettes or smokeless tobacco or pipes or bidis or cigars or kreteks on \geq 1 of the 30 days preceding the survey.

pource. Texas Total Tobacco Survey, 2000.

Health Impact and Costs

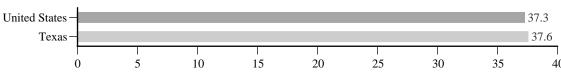
AVERAGE ANNUAL DEATHS RELATED		AVERAGE ANNUAL YEARS OF	MEDICAL COSTS	
TO SMOKING, 1990–1994		POTENTIAL LIFE LOST,* 1990–1994	RELATED TO SMOKING, 1993	
Men Women	24,789 16,245 8,544 00,000 31 th rate)	347,215 years or an average of 14.0 years for each death due to smoking. *Calculated to life expectancy	Ambulatory Hospital Nursing Home† Drug Other Total	\$710,620,000 \$887,530,000 \$649,640,000 \$190,020,000 \$476,720,000 \$2,914,520,000

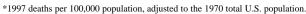
Smoking-attributable Medicaid expenditures, Texas, fiscal year 1993: \$654,003,000

†Preliminary estimates

370,685

Lung Cancer Death Rate*







^{*}Source: National Youth Tobacco Survey, 1999. †Source: Texas Youth Tobacco Survey, 2000.

Tobacco Control Funding, 2001



At 12% of the CDC Best Practices recommended lower estimate funding level, Texas ranks 40th (No. 1 is the highest) for tobacco control funding. Texas ranks 31st (No. 1 is the lowest death rate) for average annual deaths related to smoking.

Funding Source	FY01 Amount	FUNDING CYCLE
State Appropriation—Settlement (Tobacco Only)	\$10,000,000	9/00-8/01
State Appropriation—Excise Tax Revenue	\$0	
State Appropriation—Other	\$1,393,000	9/00–8/01
Subtotal: State Appropriation	\$11,393,000	
Federal—CDC Office on Smoking and Health	\$969,828	6/00–5/01
Federal—SAMHSA	n/a	
Non-Government Source—American Legacy Foundation	\$0	
Non-Government Source—RWJF/AMA	n/a	
Subtotal: Federal/National Sources	\$969,828	
Total Per Capita Funding	\$12,362,828 \$0.59	

\$200 million in settlement funds was transferred to the Permanent Fund for Tobacco Education and Enforcement. Appropriations may only be made from the interest on this account. The amount listed is an estimate of the interest.

Funding as a Percentage of CDC Best Practices Recommendations

	RECOMMENDED FOR TOTAL PROGRAM ANNUAL COST	RECOMMENDED PER CAPITA FUNDING LEVEL	PERCENT OF CDC BEST PRACTICES RECOMMENDATIONS
Lower Estimate	\$103,288,000	\$5.31	12%
Upper Estimate	\$284,735,000	\$14.65	4%

Excise Tax

Cigarette tax per pack
Number of packages of cigarettes sold and taxed, per capita, 1999
Federal and state taxes as a percentage of retail price
Smokeless tobacco tax