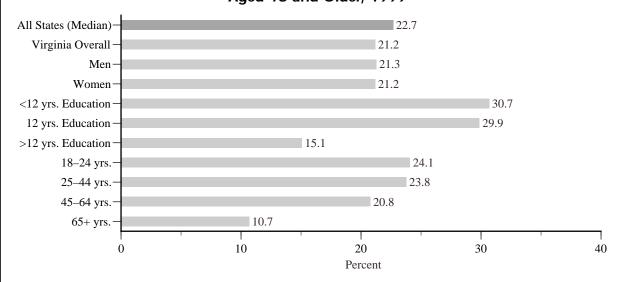


# Number of Virginia youth projected to die prematurely from their smoking: Adult Tobacco Use in Virginia

#### 135,452

#### Current Cigarette Smoking Among Adults Aged 18 and Older, 1999



#### Youth Tobacco Use

Grades 6–8			Grades 9–12		
Current (Smol	•	Current Any Tobacco Use	Current Cigarette Smoking	Current Any Tobacco Use	
National	9.2%	12.8%	28.5%	34.8%	
State-specific data are not available					

Current Cigarette Smoking = smoked cigarettes on ≥1 of the 30 days preceding the survey.

Current Any Tobacco Use = current use of cigarettes or smokeless tobacco or pipes or bidis or cigars or kreteks on  $\ge 1$  of the 30 days preceding the survey. Source: National Youth Tobacco Survey, 1999.

## **Health Impact and Costs**

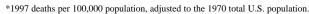
AVERAGE ANNUAL DEATHS RELATED	AVERAGE ANNUAL YEARS OF	MEDICAL COSTS	
TO SMOKING, 1990–1994	POTENTIAL LIFE LOST,* 1990–1994	RELATED TO SMOKING, 1993	
Overall 9,530 Men 6,147 Women 3,382 Death Rate 360/100,000 Rank 32 (No. 1 is lowest death rate)	135,385 years or an average of 14.2 years for each death due to smoking.  *Calculated to life expectancy	Ambulatory Hospital Nursing Home† Drug Other Total	\$270,840,000 \$386,530,000 \$222,930,000 \$90,180,000 \$177,070,000 \$1,147,550,000

Smoking-attributable Medicaid expenditures, Virginia, fiscal year 1993: \$162,564,000

†Preliminary estimates

## **Lung Cancer Death Rate\***

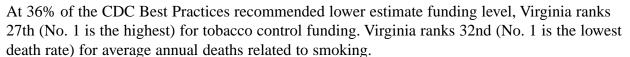






# Scheduled 2001 settlement payment to Virginia: \$141,571,199.45

## **Tobacco Control Funding, 2001**





Funding Source	FY01 Amount	FUNDING CYCLE
State Appropriation—Settlement (Tobacco Only)	\$12,889,328	7/00–6/01
State Appropriation—Excise Tax Revenue	\$0	
State Appropriation—Other	\$0	
Subtotal: State Appropriation	\$12,889,328	
Federal—CDC Office on Smoking and Health	\$1,131,145	6/00-5/01
Federal—SAMHSA	n/a	
Non-Government Source—American Legacy Foundation	\$0	
Non-Government Source—RWJF/AMA	n/a	
Subtotal: Federal/National Sources	\$1,131,145	
Total	\$14,020,473	
Per Capita Funding	\$1.98	

## Funding as a Percentage of CDC Best Practices Recommendations

	RECOMMENDED FOR TOTAL PROGRAM ANNUAL COST	RECOMMENDED PER CAPITA FUNDING LEVEL	PERCENT OF CDC BEST PRACTICES RECOMMENDATIONS
Lower Estimate	\$38,866,000	\$5.77	36%
Upper Estimate	\$106,854,000	\$15.87	13%

#### **Excise Tax**

Cigarette tax per pack
Number of packages of cigarettes sold and taxed, per capita, 1999
Federal and state taxes as a percentage of retail price
Smokeless tobacco tax