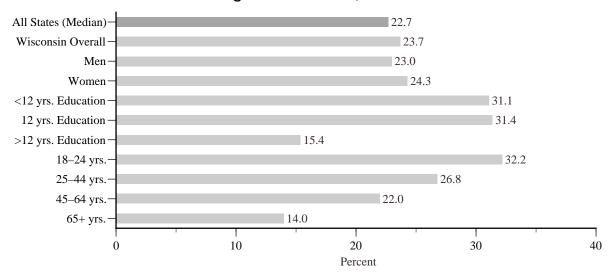


## Number of Wisconsin youth projected to die prematurely from their smoking:

#### Adult Tobacco Use in Wisconsin

#### Current Cigarette Smoking Among Adults Aged 18 and Older, 1999



#### Youth Tobacco Use

GRADES 6–8			GRADES 9–12	
Current Cigarette		Current Any	Current Cigarette	Current Any
Smoking		Tobacco Use	Smoking	Tobacco Use
National*	9.2%	12.8%	28.5%	34.8%
$\mathrm{WI}^{\dagger}$	12.2%	16.1%	32.9%	39.4%
Boys†	11.9%	17.7%	35.0%	42.1%
Girls†	12.7%	14.4%	31.0%	36.2%

Current Cigarette Smoking = smoked cigarettes on ≥1 of the 30 days preceding the survey.

Current Any Tobacco Use = current use of cigarettes or smokeless tobacco or pipes or bidis or cigars or kreteks on  $\geq$ 1 of the 30 days preceding the survey.

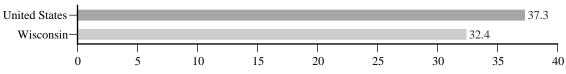
### **Health Impact and Costs**

AVERAGE ANNUAL DEATHS RELATE	AVERAGE ANNUAL YEARS OF	MEDICAL COSTS	
TO SMOKING, 1990–1994	POTENTIAL LIFE LOST,* 1990–1994	RELATED TO SMOKING, 1993	
Overall 7,853 Men 5,160 Women 2,692 Death Rate 313/100,000 Rank 11 (No. 1 is lowest death rate)	100,624 years or an average of 12.8 years for each death due to smoking.  *Calculated to life expectancy	Ambulatory Hospital Nursing Home† Drug Other <b>Total</b>	\$235,930,000 \$282,700,000 \$394,110,000 \$55,000,000 \$124,390,000 <b>\$1,092,140,000</b>

Smoking-attributable Medicaid expenditures, Wisconsin, fiscal year 1993: \$197,927,000

†Preliminary estimates

## Lung Cancer Death Rate\*



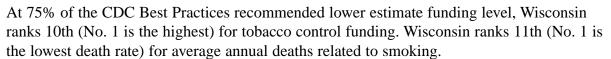
<sup>\*1997</sup> deaths per 100,000 population, adjusted to the 1970 total U.S. population.



<sup>\*</sup>Source: National Youth Tobacco Survey, 1999. †Source: Wisconsin Youth Tobacco Survey, 2000.

### Scheduled 2001 settlement payment to Wisconsin: \$143,460,937.12

# **Tobacco Control Funding, 2001**





Funding Source	FY01 Amount	FUNDING CYCLE
State Appropriation—Settlement (Tobacco Only)	\$21,208,000	7/00–6/01
State Appropriation—Excise Tax Revenue	\$0	
State Appropriation—Other	\$1,000,000	7/00–6/01
Subtotal: State Appropriation	\$22,208,000	
Federal—CDC Office on Smoking and Health	\$1,214,455	6/00–5/01
Federal—SAMHSA	n/a	
Non-Government Source—American Legacy Foundation	\$0	
Non-Government Source—RWJF/AMA	n/a	
Subtotal: Federal/National Sources	\$1,214,455	
Total	\$23,422,455	
Per Capita Funding	\$4.37	

## Funding as a Percentage of CDC Best Practices Recommendations

	RECOMMENDED FOR TOTAL PROGRAM ANNUAL COST	RECOMMENDED PER CAPITA FUNDING LEVEL	PERCENT OF CDC BEST PRACTICES RECOMMENDATIONS
Lower Estimate	\$31,158,000	\$6.03	75%
Upper Estimate	\$82,381,000	\$15.94	28%

### **Excise Tax**

Cigarette tax per pack
Number of packages of cigarettes sold and taxed, per capita, 1999
Federal and state taxes as a percentage of retail price
Smokeless tobacco tax