

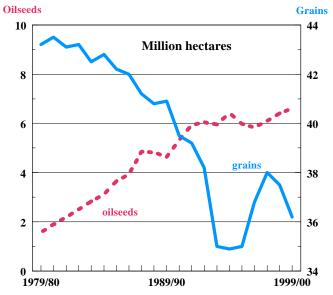
EU's Oilseeds Area Grow, Grains Decrease

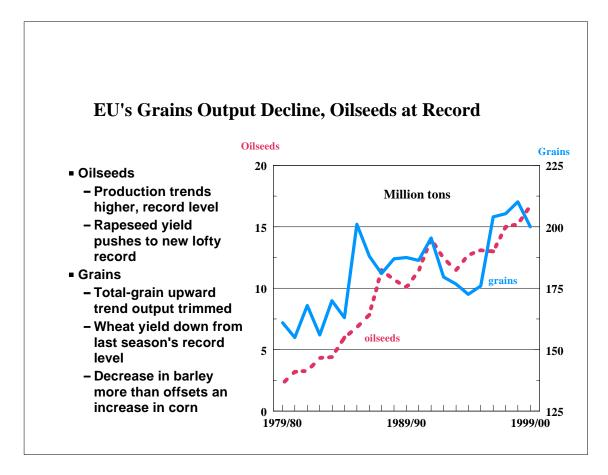
Oilseeds

- Rapeseed area continues trend higher on strong demand
- Third consecutive overshoot of Maximum Guaranteed Area expected for 1999/2000, though final data not yet available

Grains

- Area falls for second year
- Weather difficulties, weaker prices, and increased set-aside pressure area





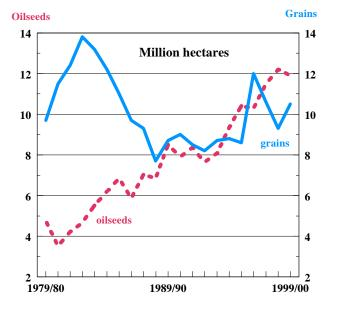
Argentina's Oilseeds Area Drop, Grains Rise

Oilseeds

- Area forecast to be near last year's record
- Soybean area helped by recent improvement in soybean/corn price ratio
- Sunflowerseed area down

Grains

- Area expands as producers attempt to maximize income
- Wheat area increase13 percent
- Corn up, taking some sunflowerseed area



Argentina's Oilseeds Output Down, Grains Higher Oilseeds Grains Oilseeds **30** 45 - Production down slightly following Million tons 25 40 record last year - Soybean yield below 1997/98 record 35 20 - Sunflowerseed output down following record 15 30 area last year grains Grains - Output up due to 25 10 higher area - Wheat output higher, 5 20 second highest yield - Corn yield off 1997/98 spike, but still strong 15 1979/80 1989/90 1999/00 and above last season

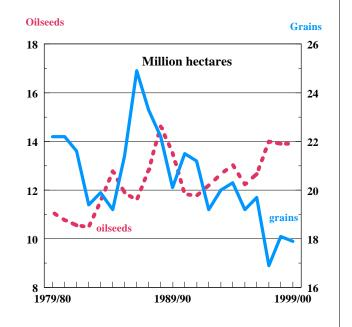
Brazil's Oilseeds Area Stable, Grains Decrease

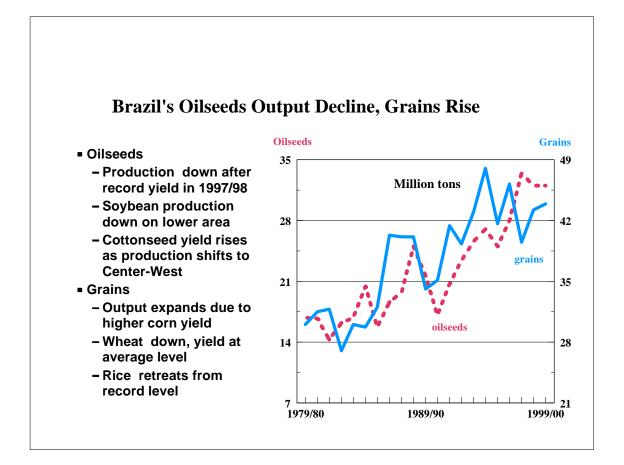
Oilseeds

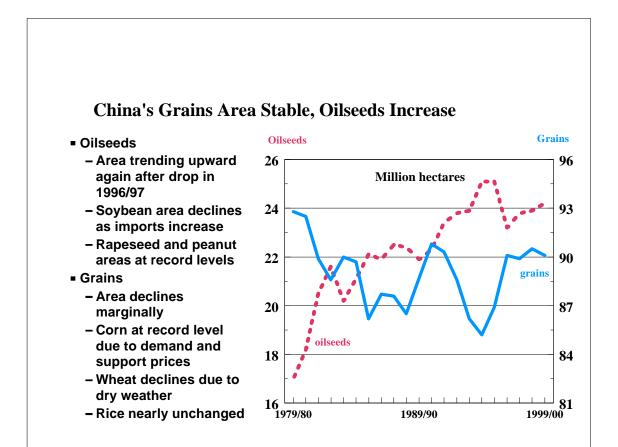
- Area forecast down marginally
- Recent increase in soybean/corn price ratio could result in area being near last year's level

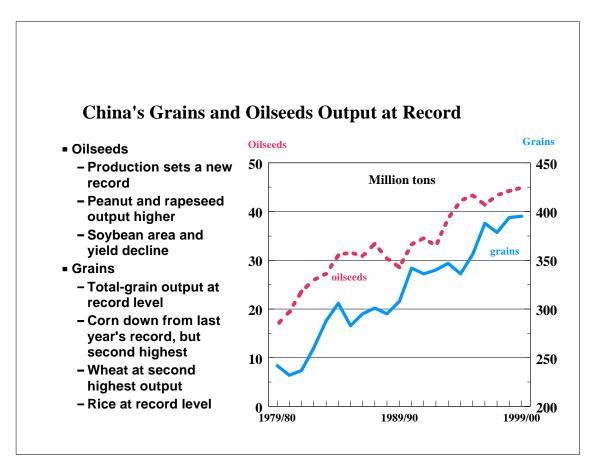
Grains

- Long-term area decline
- Wheat continues to decline, while corn increases
- Devaluation of Real, access to credit, and rural debt major concerns









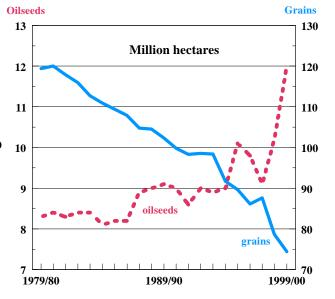
FSU Grains Area Slide, Oilseeds at Record

Oilseeds

- Area jumps on strong demand for rapeseed and sunflowerseed
- Cottonseed steady after decline earlier in the decade

Grains

- Area continues to drop due to unfavorable weather and land diversion
- Feed demand falls as livestock and poultry numbers decline
- Russia's wheat down due to drought at planting



FSU Grains Output Up Slightly, Oilseeds Recover **Grains** Oilseeds Oilseeds - Production rebounds 225 16 following decline Million tons earlier in the decade 200 - Sunflowerseed higher 14 despite low yield Grains 175 - Total-grain output 12 slightly above last 150 year's poor level - Russian and 10 Kazakstan wheat 125 rebound - Russia and Ukraine 8 100 vield still constrained by variable weather and economic 1979/80 1989/90 1999/00 dificulties

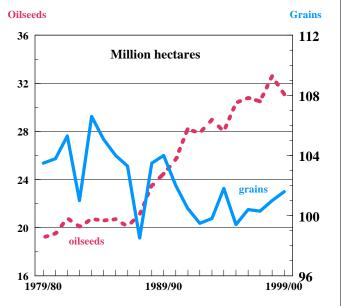
India's Grains Area Climb, Oilseeds Decrease

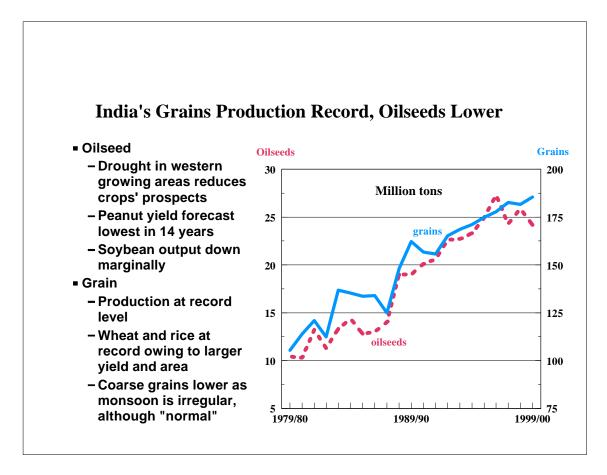
Oilseeds

- Area down from the record set last year
- Lower tariff reduces domestic prices and incentive to plant
- Soybean area more than triples in 10 years

Grains

- Area starting to trend higher
- Wheat and rice at record level
- Coarse grains decline over long-term





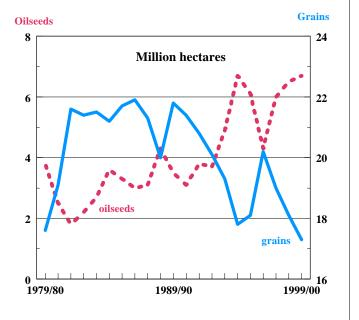
Canada's Oilseeds Area Record, Grains Lower

Oilseeds

- Area trending higher, recent volatility
- Strong prices relative to grains induces record oilseed area
- Soybean sunflower and rapeseed areas all at high levels

Grains

- Weak durum wheat prices pressures area
- Wheat and barley also decreases due to rotation, wet weather at planting, and relatively stronger rapeseed prices



Canada's Oilseeds Output Record, Grains Higher Oilseeds Oilseeds Grains - Output increase 12 70 encouraged by greater Million tons crush capacity - Rapeseed benefits 10 60 from favorable moisture, despite planting difficulties 8 50 Grains - Total-grain output up 40 due to favorable late season weather - Wheat recovers from 30 late planting, barley oilseeds benefits from favorable weather - Oats and corn lower 1979/80 1989/90 1999/00